## **AGENDA**

# VANCE COUNTY BOARD OF COMMISSIONERS

# March 2, 2015

	Invocation		Rev. Joseph Ratliff, Shiloh Baptist Church
1.	Public Hearing	6:00 p.m.	Rezoning Request - Case #RZ1502-1 7996 NC 39 Hwy South
2.	Public Hearing	6:10 p.m.	Rezoning Request - Case #RZ1502-2 1252 Warrenton Road
3.	Appointment	6:20 p.m.	<b>Girl Scout Week Proclamation</b>
4.	Appointment	6:30 p.m.	Dean Horne, Carr Riggs & Ingram FY 2013-14 Audit Report
5.	Public Comments (fo	r those registered to speak by	y 5:45 p.m each speaker is limited to five minutes)

- 6. Water District Board
  - **Water District Board a.** Water Planning Committee Report
  - b. Schedule Public Hearing Extension of Bond Order
  - c. Financing Resolutions
- 7. Committee Reports and Recommendations
  - a. Human Resources Committee
  - b. Public Safety Committee
  - c. Properties Committee
- 8. County Manager's Report
  - a. Mutual Assistance Policy Resolution Sheriff's Office
  - b. Farmers Market Fee-Exemption for Farm Bureau
  - c. Establishment of Board Goals
- 9. Consent Agenda Items
  - a. Budget Transfers
  - b. Tax Refunds and Releases
  - c. Ambulance Charge-Offs
  - d. Monthly Reports
  - e. Minutes

# 10. <u>Miscellaneous</u>

a. Appointment

# 11. <u>Closed Session</u>

- a. Attorney-Client Privileged Matter
- b. Personnel Matter

# AGENDA APPOINTMENT FORM

March 2, 2015

Name: Jordan McMillen

Name of Organization: Vance County Planning and Development

Purpose of appearance: Public Hearing - Rezoning Request

7996 NC 39 Hwy South

**Request of Board**: Approve Request

#### **DEPARTMENT OF PLANNING & DEVELOPMENT**

PLANNING STAFF REPORT REZONING CASE # RZ1502-1

STAFF PROJECT CONTACT: Jordan McMillen



## **EXPLANATION OF THE REQUEST**

This is a request to amend the zoning map and to rezone 1 parcel from Residential Medium Density (R-20) to Highway Commercial (H-C).

### **OWNER/APPLICANT**

**OWNER:** Alice Jones

1700 Walter Bowen Rd Henderson, NC 27537 **Applicant:** Eastern Pride, Inc.

2405-F Nash Street Wilson, NC 27896

## **PROPERTY INFORMATION**

LOCATION: The proposed rezoning is for 7996 NC 39 Hwy South and includes tax parcels 0553 02003 and 0553 02004. The property is located 150 feet from the Epsom Crossroads of NC 39 Hwy South, New Bethel Church Road and Epsom Rocky Ford Road.

**EXISTING LAND USE**: Both parcels are currently zoned R-20 and total 1.49 acres together. The property is currently being used for residential purposes.

#### **SURROUNDING LAND USE:**

The surrounding land use is predominantly open in nature and residential with R-20 zoning to the north and west

Case# 1502-1
R-20 to H-C
Current Zoning Map

and R-30 zoning to the east on the opposite side of NC 39 South. To the south is an existing retail store that is zoned General Commercial.

**SIZE:** The proposed rezoning is for 1.49 acres and includes the entire areas of tax parcels 0553-02003 and 0553-02004. The intent will be to recombine the property if approved for a rezoning.

**ZONING HISTORY**: All parcels in this area are zoned as they were since countywide zoning was established in November 2011.

#### **IMPACTS**

This rezoning changes the allowable uses of the property from being residential in character to retail trade and services for the convenience of nearby residential areas. The rezoning would increase the front and rear setbacks and would reduce the side setbacks. The maximum lot coverage would increase from 25% to 60% promoting a higher density that is typical with retail development. Additionally screening and buffering would be required between the commercial use and the surrounding residential properties.

#### STAFF COMMENTS & PLANNING BOARD RECOMMENDATION

The rezoning request is located in the Epsom Community directly adjacent to a significant crossroads that currently includes 2 existing commercial properties. Although located in a crossroads area, the Epsom Area is not considered a traditional development community within the Vance County land use plan. By definition, a development community is designed to be focused areas of growth outside of the immediate City of Henderson area.

In considering this rezoning request, it is important to consider the overall character of the area and to determine through the rezoning process whether this area should have greater commercial character in the future. In doing this it is important to consider whether the proposed zoning is in the general public interest and whether the character of the neighborhood would be adversely affected. One of the limiting factors in this is the fact that Vance County only regulates half of the intersection area through the zoning process while Franklin County oversees the other portion through their zoning. In reviewing the Franklin County land use plan as well as through conversations with their planning department, the Epsom area is regarded as a rural area, but is very similar in nature to other activity nodes that they have designated within rural areas. In reviewing the Vance County land use plan, a very similar picture is seen of the Epsom area. This area is not designated as a development community or area where significant commercial development is anticipated, however it is not uncommon for small retail or country stores to exist near intersections and within these areas as a convenience for rural residents.

During the Planning Board meeting, eight people spoke and provided their opinion to the Planning Board. The opinions were both in favor and in opposition to the proposed rezoning. The general consensus from the individuals who were in favor of the rezoning believed that a retail/trade establishment would be convenient and beneficial to the residents within the Epsom community. The greatest concern of the people who were opposed to the rezoning was the issue of traffic safety and congestion.

Attachments: Rezoning Application, Survey Map, Aerial view map

PLANNING BOARD RECOMMENDATION: Recommended approval of rezoning on February 12, 2015

#### **BOARD OF COMMISSIONERS**

Whenever the Board of Commissioners makes a decision to adopt or to reject a zoning amendment, the board must approve a written statement describing whether the action is consistent with an adopted comprehensive plan. The statement must also address why the board considers the action taken to be reasonable and in the public interest. The board is not required to follow its adopted plans in zoning decisions, but must consider its reasons for deciding to follow the plan or not.

**Draft Written Rationale for Board of Commissioners Approval**: The rezoning request is in the public interest as it will provide an alternative for citizens in a rural area and is reasonable as it encourages commercial development in an area that includes other existing commercial uses. While the Epsom Community is not officially designated as a development community in the Vance County Land Use Plan, it is similar in character to other crossroad communities throughout the County which have experienced commercial development.



Vance County Planning & Development Department

156 Church Street, Suite 3 Henderson, NC 27536

Ph: (252) 738-2080 Fax: (252) 738-2089

## For Administrative Use Only:

Case #	RZ1502-1
Fee Paid	\$ 250 ck # 2232
PB Date	2/12/15
BOC Date	3/2/2015

Property Owner Information				
Property Owner: Alice Jones				
Mailing Address: 1700 Walter Bowen Rd				
City: Henderson	State: NC		Zip Code:	27537
Phone #: ( ) -	Fax #:	(	)	•
E-mail Address:				
Applicant Information				
Applicant: Eastern Pride, Inc				
Mailing Address: 2405-F Nash Street, Wilson	, NC			
City: Wilson	State: NC		Zip Code:	27896
Phone #: ( 252 ) 230 - 0632	Fax #:	(	)	
E-mail Address: barnesboykin@yahoo.com				
Property Information For multiple prop Property Address: 7896 NC HWY 39 S Hendemon N	•	attach	an additio	nal sheet.
Tax Map Number: 0553		arcel iden	tification #): 0	553 02003
			-	
Existing Zoning: AR	Propos	sed Zor	ning: <u>+</u>	IC
Acreage: .72	Road I	Frontag	e: <u>1</u>	48
Existing Use: Residential				
Deed Reference  Metes and bounds description atta				



Vance County Planning & Development Department

156 Church Street, Suite 3 Henderson, NC 27536 Ph: (252) 738-2080

For Administrat	tve Use Only:
Case #	
Fee Paid	
PB Date	
BOC Date	

THE Y S.							East (257)	מחר_סבל
Fee Paid							Fax: (252)	20.500
PB Date								
BOC Date								
Property Owner	Informatio	п						
Property Owner:								distribution of a little
Mailing Address:		Bowen Rd						
City: Henderson			State:	NC		Zip Coo	le: 27537	
COMPANIES OF THE PARTY OF THE P	-			Fax #:	(	)		Variable
E-mail Address:							and the last of th	
L'IIMII I IMMOOD								
Applicant Inform	nation							
Applicant:	Eastern Pride		-	minutes policies and property of the				
Mailing Address:	2405-F Nash	Street, Wilso	n, NC		V Colonia and Colo		de: 27896	- Andrewsky
			<b>100</b>	2.100		1100 1 0	de: 2/896	
City: Wilson			_State:	Company of the last of the las		_ Zip Co	Construe tentament represent Marining	and the second
City: Wilson Phone #: ( 252	230 - 0	632	_ State:	Fax #:	(	_ Z.ip Co.		and the sale
Phone #: ( 252	230 - 0	632 Dyahoo.com		Company of the last of the las	(	_ Zip Co		- Court Flags
Phone #: ( 252 ) E-mail Address: 1	semesboyking	Dyahoo.com		Fax#:		)		
Phone #: ( 252 ) E-mail Address: 1	semesboyking	Dyahoo.com		Fax#:		)		
Phone #: ( 252 ) E-mail Address: 1 Property Inform	semesboyking	nultiple pro		Fax #:	attac	) h an add	litional sheet.	
Phone #: ( 252 E-mail Address: ) Property Inform Property Address:	sation For I	nultiple pro		Fax #:	attac	) h an add		
Phone #: ( 252 ) E-mail Address: 1 Property Inform	sation For I	nultiple pro		Fax #:	attac	) h an add	litional sheet.	
Phone #:( 252 E-mail Address: _!  Property Inform Property Address: Tax Map Number	nation For in 1996 NC HWY	multiple pro	perties	Fax #: please PIN (p	attac	) h an add	litional sheet.	
Phone #: ( 252 E-mail Address: E  Property Inform Property Address: Tax Map Number  Existing Zoning:	nation For I 1996 NC HWY 1953	multiple pro	perties	Propo	attac	h an ado	litional sheet.	
Phone #: ( 252 E-mail Address: E-mail Address: E-mail Address: E-mail Address: E-mail Address: Existing Zoning: Acreage:	nation For in 1996 NC HWY	multiple pro	perties	Propo	attac	h an ado	ditional sheet.	



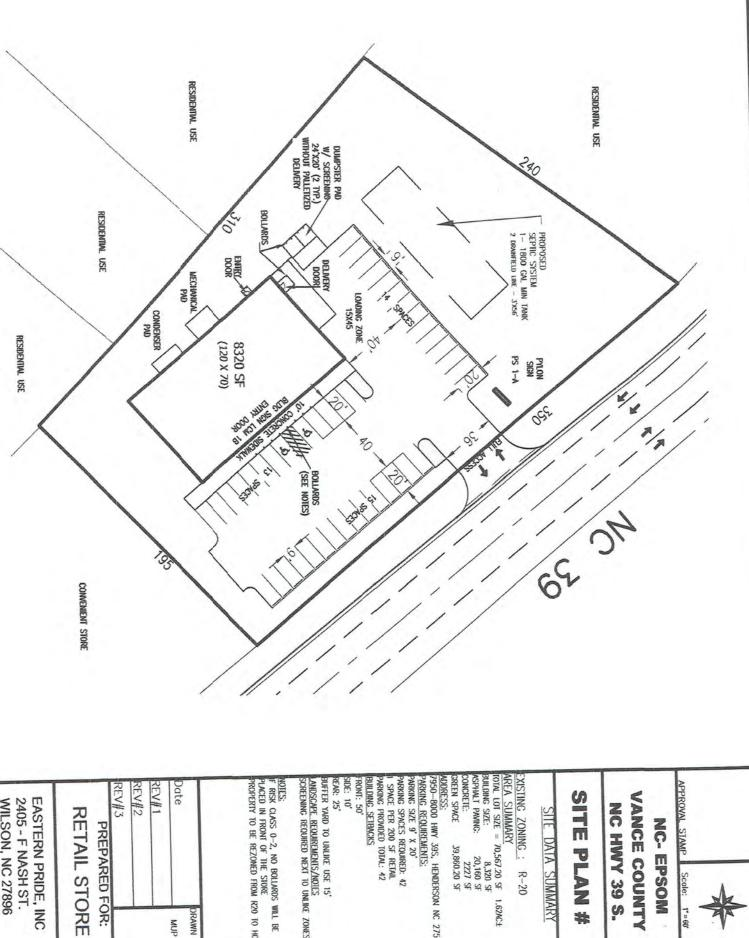
Vance County Planning & Development Department

Sta 1.	Would the amendment correct an error in the zo	oning map? NO YES: Please explain
2.	Have conditions changed in the area to justify to Please explain below.	he requested amendment? NO YES:
E	What factors justify the proposed amendment? psom is a small unncorporated community with need ong NC Hwy 38 Shear the intersection of Epsom Romperty is a local gas station which serves the community is a local gas station which serves the community.	ds for a simple retail store. The property is located ocky Ford Rd and NC Hwy 39 S. Adjacent to the
	roperty Owners Signature  (I) One Sign in blue or black bits	Date 1-7-15
A	pplicants' Signature	Date 01/05/15

Legal Description for Epsom Rezoning Property .

Beginning at point located N 35°36' 54" W, 99.97' from the intersection of NC 39 and SR 1523 to an existing point situated in the center line of NC 39; thence continuing along said centerline of NC 39, N 35° 26' 47" W, 2.34 feet to a point; thence S 47° 42' 40" W, 40' to the right of way of NC 39 and said point of beginning and the south eastern corner of the property herein described:

From Said point of beginning proceed S 47° 42' 40" W, 192.96' to a point; thence proceed along common boundary N 47° 44' 24" W, 22.04' to a point; then proceed along a common boundary N 36° 00' 00"W, 176.48' to a concrete monument; thence proceed along a common boundary N39° 39'16W, 134.89' to a point; thence proceeding N 37° 05' 09" E, 215.08' to a point along the Right of Way of NC 39, thence following said right of way S 36° 14' 16"E, 198.06' to a point thence S 35° 26' 47" E 176.05 to said point of beginning containing 1.62 acres based on deed descriptions, Book 644 Page 625 and Book 755 Page535.



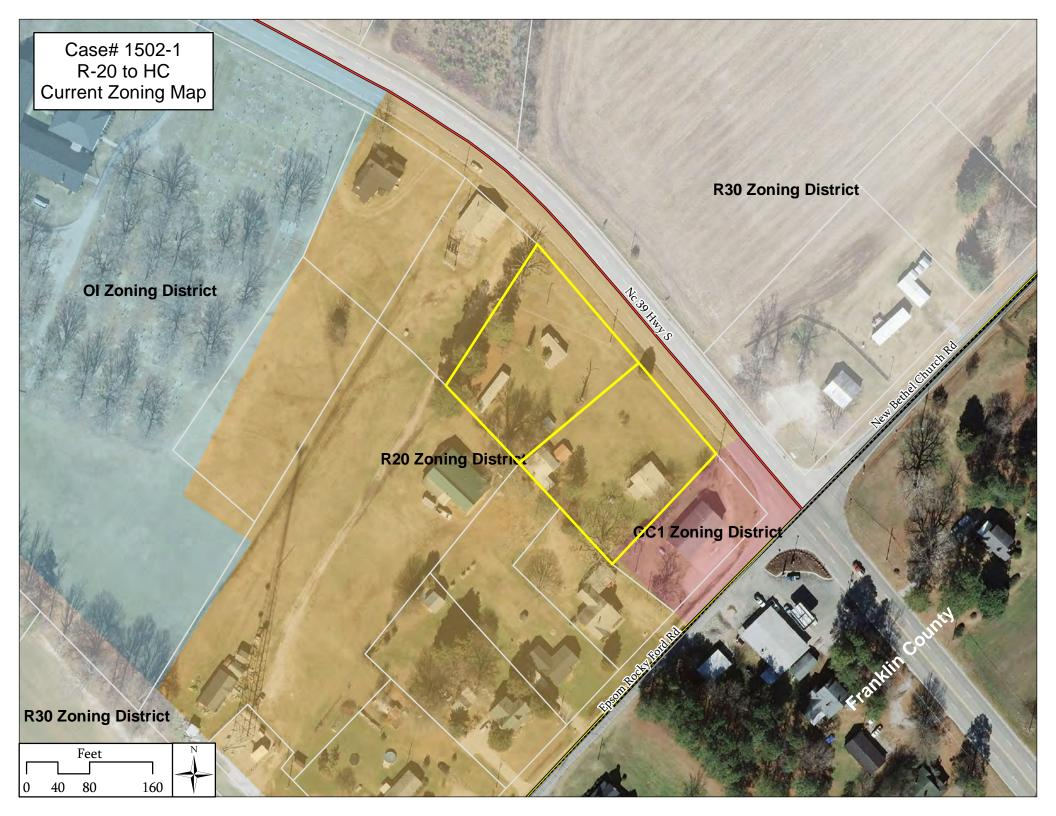
1" = 60"

VANCE COUNTY NC HWY 39 S.

SITE PLAN #

XISTING ZONING: R-20 REA SUMMARY OTAL LOT SIZE = 70,567.20 SF 1.62AC± OTAL LOT SIZE = 70,567.20 SF 1.62AC± OTAL LOT SIZE = 70,567.20 SF SCHALT PANING: 20,160 SF SCHEREN SIZE: 2227 SF SONCRETE: 2227 SF SONCRETE: 2227 SF STREEN SPACE 39,860.20 SF STREEN SPACE 39,860.20 SF STREEN SPACE 39,860.20 SF STREEN SPACE 39,860.20 SF STREEN SPACE FR ZOURED. 42 - SPACING REQUIREMENTS: NARING SPACES REQUIRED: 42 - SPACING PROVIDED TOTAL: 42 - BUILDING SETBACKS SCHERACKS SCREENING REQUIREMENTS/NOTES SCREENING REQUIRED NEXT TO UNLIKE ZONES PROPERTY TO BE REZONED FROM R20 TO HC
XISTING ZONING: R-20 REA SUMMARY  TOTAL LOT SIZE = 70,567.20 SF 1.62AC± SPHALT PAWNO: 20,160 SF SCHALT PAWNO: 20,160 SF SONCRETE: 2227 SF ONCRETE: 2227 SF ONCRETE: 2227 SF SPEOLORY 395, HENDERSON NC 27537 WARKING REQUIREMENTS: VARKING SPACES REGUIRED: 42 SPACE PER 200 SF RETAIL VARKING SPACES REGUIRED: 42 SPACE PER 200 SF RETAIL VARKING SPIBACKS ROMI: 50 SIDE: 10 TEACH: 25 SUFFER YARD TO UNLIKE USE 15 SCREENING REQUIRED NEXT TO UNLIKE ZONES SCREENING REQUIRED NEXT TO UNLIKE ZONES
XISTING ZONING: R-20 REA SUMMARY TAL LOT SIZE = 70,567.20 SF 1.62AC± ULDING SIZE: 8,250 SF SPHALT PAWING: 20,160 SF ONCRETE: 2227 SF REEN SPACE 39,860.20 SF REEN SPACE 39,860.20 SF REEN SPACE 39,860.20 SF REEN SPACE 39,860.20 SF REEN SPACE 70 SP SARRING REQUIREMENTS: VARRING REQUIREMENTS: VARRING SIZE 9' X 20' VARRING SIZE 9' X
XISTING ZONING: R-20  REA SUMMARY  DIAL LOT SIZE = 70,567.20 SF 1.62AC±  SPHALT PAWNO: 20,160 SF  SCHALT PAWNO: 20,160 SF  SCHALT PAWNO: 2277 SF  ONCRETE: 2227 SF  ONCRETE: 2227 SF  ONCRETE: 39,860.20 SF  SERU SPACE 39,860.20 SF  ODRESS: 39,8
XISTING ZONING: R-20  REA SUMMARY  DIAL LOT SIZE = 70,567.20 SF 1.62AC±  UILDING SIZE: 8,320 SF  SPHALT PAVING: 20,160 SF  ONURRETE: 2227 SF  RREN SPACE 39,860.20 SF  2DDRESS:  PSO-8000 HWY 39S, HENDERSON NC 27537  MAKING REQUIREMENTS:  VARKING SIZE 9' X 20'
XISTING ZONING: R-20  REA SUMMARY  57AL LOT SIZE = 70,567.20 SF 1.62AC±  UILDING SIZE: 8,230 SF  SSPHALT PAWNO: 20,160 SF  ONCRETE: 2227 SF  ONCRETE: 2227 SF  DDRESS: 39,860.20 SF
ZONING: R-20 MMARY SIZE = 70,567.20 SF SIZE: 8,320 SF NVING: 20,160 SF 2227 SF
NG : R-20 Y - 70,567.20 SF 8,320 SF
XISTING ZONING : R-20

DRAWN BY MUP



# AGENDA APPOINTMENT FORM

March 2, 2015

Name: Jordan McMillen

Name of Organization: Vance County Planning and Development

Purpose of appearance: Public Hearing - Rezoning Request

1252 Warrenton Road

**Request of Board**: Approve Request

#### **DEPARTMENT OF PLANNING & DEVELOPMENT**

PLANNING STAFF REPORT REZONING CASE # RZ1502-2

STAFF PROJECT CONTACT: Jordan McMillen



## **EXPLANATION OF THE REQUEST**

This is a request to amend the zoning map and to rezone 1 parcel from Agricultural Residential (A-R) to Residential Low Density (R-30).

## **OWNER/APPLICANT**

OWNER: Jason Righter Applicant: Jason Righter

2409 Davistown Road2409 Davistown RoadWendell, NC 27591Wendell, NC 27591

## PROPERTY INFORMATION

**LOCATION:** The proposed rezoning is for 1252 Warrenton Road, or more specifically tax parcel # 0525 04003. The property is located approximately 3/10 of a mile east of the US 1 Bypass N interchange.

**EXISTING LAND USE:** The parcel is currently zoned A-R and totals 1.746 acres. The property is currently vacant, but a dwelling previously occupied the property.

#### **SURROUNDING LAND USE:**

The surrounding land use is mixed in nature. In the immediate vicinity of this property there are both residential (R-10 and R-30



districts) as well as agricultural (A-R district) uses. Approximately 1/10 of a mile to the west of the property there is a Highway Commercial-designated property at the intersection of Carey Chapel Road.

**SIZE:** The proposed rezoning is for 1.746 acres (inclusive of right of way) and includes the entire tax parcel 0525 04003.

**ZONING HISTORY**: All parcels in this area are zoned as they were since countywide zoning was established in November 2011.

## **IMPACTS**

This rezoning changes the allowable uses of the property from being agricultural & residential in character to strictly residential. The rezoning would reduce dimensional requirements. The minimum lot area would decrease from 1 acre to 30,000 square feet. The setbacks would decrease and the street frontage would decrease from 150 feet to 100 feet. Given the current acreage of the property, rezoning to R-30 would allow for a minor subdivision creating a second lot.

#### STAFF COMMENTS & PLANNING BOARD RECOMMENDATION

This rezoning request is to change the zoning of this property from Agricultural Residential to Residential Low Density. The applicant purchased the property from the county out of the foreclosure process in 2009. The deed references the property as 2 acres more or less, which would allow a second lot it if were a total of 2 acres. Upon having the property surveyed it was determined that it was less than 2 acres and therefore unable to meet the minimum lot size requirement of the A-R zoning category. The applicant prior to having the property surveyed purchased 2 water taps from the Vance County Water District and desires to subdivide the property for 2 homes and to utilize both of the water connections. Changing the zoning district to R-30 would slightly decrease the minimum area requirement, granting the applicant the ability to subdivide.

In the Sandy Creek Township and the majority of Vance County, typically residential zoning districts front roads and major thoroughfares with A-R districts sitting just behind. As proposed, this rezoning would follow that trend. Along this section of Warrenton Road there are numerous parcels zoned R-30. Directly to the east of the subject property is a parcel zoned R-30, with a farm located directly behind (to the south). Directly opposite the property on Warrenton Road there is a housing development at the intersection of Ellington Road. Additionally, there is a mobile home park several hundred feet to the west as well as parcels scattered along Warrenton Road that are in residential use. It is believed that this proposed amendment would be harmonious with surrounding agricultural and residential uses.

Agricultural Residential and Residential Low Density zoning districts are similar in nature. Both districts permit low density residential development and other small-scale uses. Therefore, the proposed amendment would align with the overall character of this area of the county.

Attachments: Rezoning Application, Aerial view map, Survey Map

PLANNING BOARD RECOMMENDATION: Recommended approval of rezoning on February 12, 2015.

## **BOARD OF COMMISSIONERS**

Whenever the Board of Commissioners makes a decision to adopt or to reject a zoning amendment, the board must approve a written statement describing whether the action is consistent with an adopted comprehensive plan. The statement must also address why the board considers the action taken to be reasonable and in the public interest. The board is not required to follow its adopted plans in zoning decisions, but must consider its reasons for deciding to follow the plan or not.

**Draft Rationale for Board of Commissioners Approval**: This rezoning is consistent with the character and land uses of the surrounding area and will promote residential development.



# Vance County Planning & Development Department

156 Church Street, Suite 3

Henderson, NC 27536 Ph: (252) 738-2080

Fax: (252) 738-2089

## For Administrative Use Only:

Case #	RZ1502-2	
Fee Paid	\$ 350.00 CK # 11	19
PB Date	2/12/2015	
BOC Date	3/2/2015	

Property Owner	Information	l .				
Property Owner:	Jason	Right	ter			
Mailing Address:	2409	Davinton	. R	Ι.		
City: Was	de\\		State:	NC	Zip Code:	27591
City: <u> </u>	669 - 4	1336		Fax #: (919	) 266 -	7649
E-mail Address:	NCJ	RTEA	01-00	~		
Applicant Inform		Rilat	7.7			
Applicant: Mailing Address:	7/10/9	2	2 A			
						22591
City: Wen						
Phone #: (919)					) 266 -	7649
E-mail Address:		1CURT	e A	ol.com		
Property Information Property Address:	1252	Warren	to-	Rd, Had	er50 - , 1	, С
Tax Map Number:	0525	04003		PIN (parcel iden	tification #):	525-04-003
Existing Zoning: Acreage: Existing Use:	1.746	R 1.5	72 net	Proposed Zor Road Frontag	ning: se:	R-30 308,82 ft
	,					

## **Deed Reference**

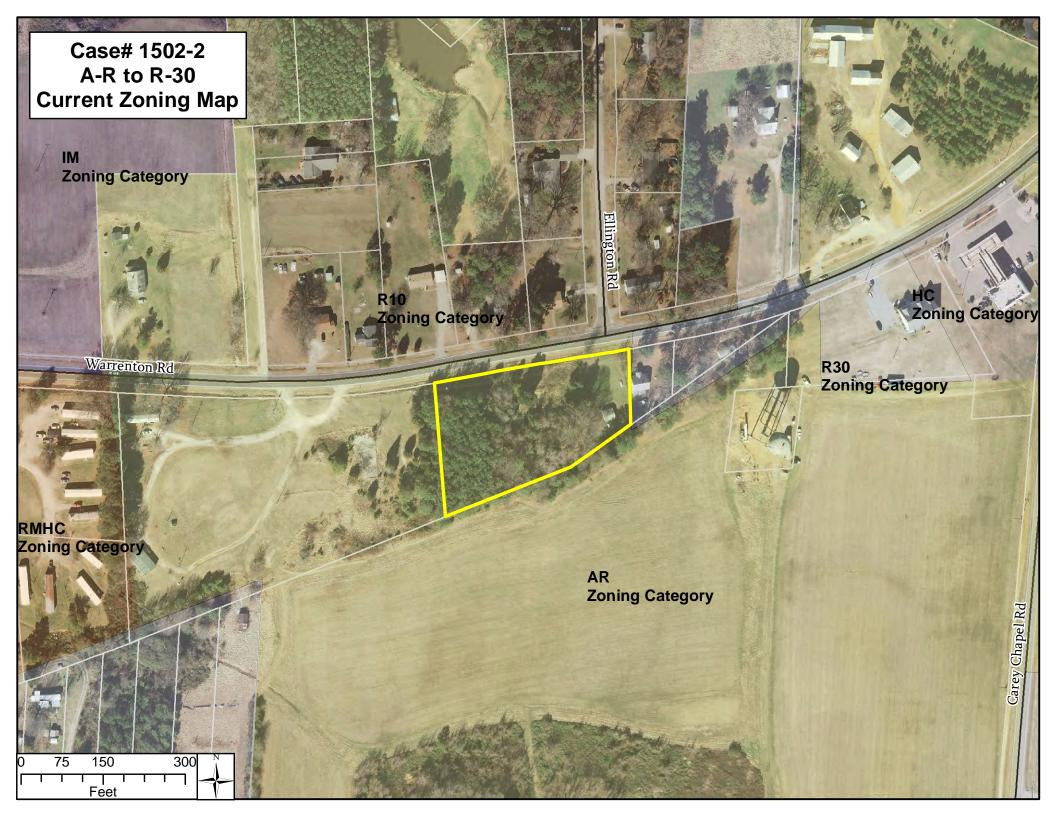


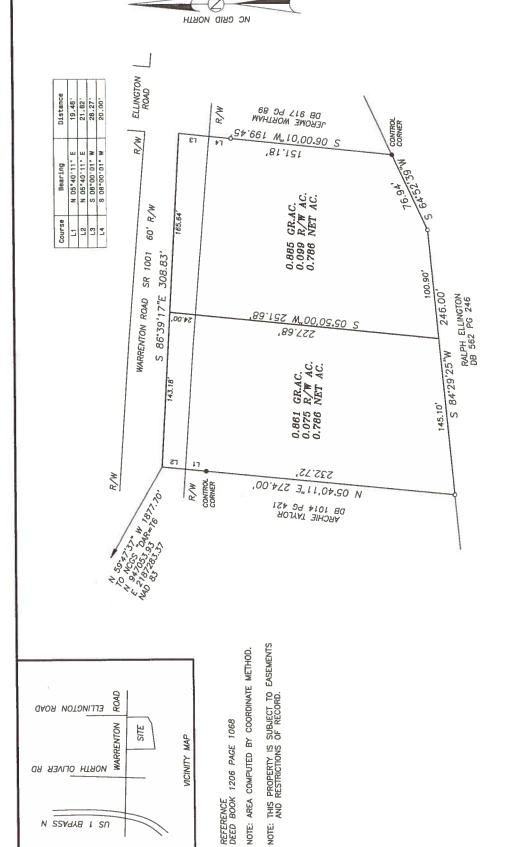
Metes and bounds description attached Site plan/sketch of proposal attached



Vance County Planning & Development Department

<b>St</b> :	would the amendment correct an error in the zoning map? NO YES: Please explain below:
Ξ	
2.	Have conditions changed in the area to justify the requested amendment? NO XYES:  Please explain below:  County Water available.
_	
	2 county water taps on property.  Property has enough Acreage for R-30 Zoning request
_	
	operty Owners Signature
Ple	ase sign in flue or black ink  Date 1-29-15
	oplicants' Signature
Ple	Jaso Right Date 1-29-15





REFERENCE DEED BOOK 1206 PAGE 1068

VICINITY MAP

ROAD

WARRENTON

SITE

ELLINGTON ROAD

NORTH OLIVER RD

N SSA9YB 1 SU

E8 GAN

PROPERTY SURVEY FOR MIDDLEBURG TOWNSHIP JASON RIGHTER

"PRELIMINARY PLAT"
NOT FOR RECORDATION,
CONVEYANCE OR SALE.

LEGEND

• EXISTING IRON PIPE

• NEW IRON PIPE

CAROLINA

40 0 GRAPHIC SCALE

COUNTY

VANCE NORTH FILE: JASON RIGHTER/VANCE 2/JHP72 SCALE: 1" = 40' DATE: 01-26-2015

269-9605 Tel.(919) 27597 Zebulon, N.C. P.O. Box 892, P.A. Williams-Pearce and Assoc., Professional Land Surveyors,

# AGENDA APPOINTMENT FORM

March 2, 2015

Name: Robert M. Murphy, Interim County Manager

Name of Organization:

Purpose of appearance: Presentation of Girl Scout Week Proclamation

**Request of Board**: Approve Proclamation



Diane D. Marks Service Unit Manager Vance County Girl Scouts 193 Deerfield Run Henderson, NC 27537

February 11, 2015

Mr. Archie Taylor, Jr., Chairman Vance County Board of Commissioners 122 Young Street Henderson, NC 27537

Dear Commissioner Taylor:

Girl Scouting has been inspiring and teaching girls in North Carolina for more than 97 years. Our first troop was organized in 1918, just six years after Juliette Gordon Low founded Girl Scouts of the USA on March 12, 1912.

More than 270 girls and adults are Girl Scout members in Vance County, and more than 80,000 throughout North Carolina. Throughout its history, Girl Scouting has welcomed girls and women from every background to join the movement. Our mission is to build girls of courage, confidence, and character, who make the world a better place.

The Girl Scout Leadership Experience helps girls develop skills that will serve them throughout their lives so that we may contribute to our community, our city and our great state.

I and my sister Girl Scouts are asking that you proclaim March 8-14, 2015, as Girl Scout Week in our city. I am attaching a sample proclamation to help you as you make your decision to honor an organization that has brought much to our community and its citizens.

Thank you for your consideration.

Sincerely,

Diane D. Marks, Service Unit Manager

# **PROCLAMATION**

by the

# Vance County Board of Commissioners Girl Scout Week Proclamation

- **WHEREAS**, March 12 marks the 103rd anniversary of Girl Scouts of the USA, founded by Juliette Gordon Low in 1912 in Savannah, Georgia; and
- **WHEREAS**, throughout its distinguished history, Girl Scouting has inspired millions of girls and women with the highest ideals of courage, confidence, and character; and
- **WHEREAS**, through the Girl Scout Leadership Experience girls gain knowledge and develop skills that will serve them a lifetime so that they may contribute to their communities; and
- **WHEREAS**, Girl Scouting takes an active role in increasing girls' awareness of the opportunities available to them today in science, technology, engineering, math and the arts as well as other fields that can expand their horizons; and
- **WHEREAS**, Girl Scouts has shaped the lives of 53 percent of female senior executives and business owners, 60 percent of women in Congress, and virtually every female astronaut; and
- **WHEREAS**, more than 2.8 million current Girl Scout members nationwide will be celebrating 103 years of this American tradition, with nearly 50 million women who are former Girl Scouts and living proof of the impact of this amazing Movement; and
- **WHEREAS**, in partnership with nearly 10,000 adult volunteers, Girl Scouts North Carolina Coastal Pines serves almost 27,000 girl members in 41 central and eastern North Carolina counties, including 270 of adult and girl members in Vance County, North Carolina.
- **NOW, THEREFORE BE IT PROCLAIMED**, that the Vance County Board of Commissioners, does hereby applaud the commitment Girl Scouting has made to support the life and leadership development of girls, and proudly proclaim the week of March 8-14, 2015 as Girl Scout Week.

Approved this 2<sup>nd</sup> day of March, 2015

Archie B. Taylor, Jr., Chairman

# AGENDA APPOINTMENT FORM

March 2, 2015

Name: Dean Horne

Name of Organization: Carr Riggs & Ingram

Purpose of appearance: Present FY 2013-14 Audit Report

Request of Board: Receive Report

# Water District Board

# Vance County Committee Reports and Recommendations March 2, 2015

# **Water Planning Committee**

Change Order – Phase 1A Remaining Funds. This committee (Garrison [C], Brummitt, and Taylor) met February 19, and reviewed an analysis of expenditures and cost projections for phase 1A as it relates to spending the remaining grant funds. During this review the committee was informed that USDA has responded to the county's request for moving funds between phases and will not allow the county to move funds between phases or to areas that were not in the original preliminary engineering report. USDA has however left the door open for the county to obtain additional grant funds for the NC 39 South corridor area within phase 1A. In order to spend the remaining grant funds in Phase 1A the committee recommended proceeding with a change order to add on the next section of Rock Mill Road (extending south from Finch Road) at a total cost of \$369,883 with additional inspection costs not to exceed \$23,000. Recommendation #1: Approve Contract 2 - Change Order #6 for Phase 2A with H.G. Reynolds in an amount not to exceed \$369,883 to utilize the remaining grant funds for extending a waterline along Rock Mill Road subject to USDA approval.

Recommendation #2: Approve additional funds for construction inspections in an amount not to exceed \$23,000.

Water Pricing Alternatives. The committee also held an in-depth discussion regarding the financial outlook for the water system and reviewed potential pricing options/alternatives and associated impacts of the options on total revenue. During this discussion the committee reviewed updated income statements and customer projections showing an approximate amount of \$455,000 that will be necessary from the general fund to support the water fund in the upcoming budget. The committee discussed the need for balancing the citizen concerns with the base rate and creating alternatives to encourage participation versus the significant shortfall in revenue for the system. In reviewing the pricing alternatives the committee has asked staff to prepare data to explore a revised fee schedule that would provide an allowance of water to benefit the elderly and low income customers. Additionally staff will be working with the tax office to determine a value for properties located within the water district. The committee will be continuing this discussion and providing recommendations to the full board as necessary at a later time. For Your Information



# Vance County Water District Operations Report February 2015

Operations Highlights:	Total-to Date	Feb 2014 (Jan22-Feb 24)
Work Order Completions:		
Flush Lines	14	1
Set Meters	365	16
Locate Lines	153	12
Odor In Water / Chlorine Check	6	2
Check Usage / Leaks	160	11
Replace Meter Lid	3	0
Low pressure/No Water	11	12
Water Main Break	3	0
Distribute Boil Water Notices	9	0
Distribute Rescind Notices	9	0
Move in / move out	30	0
Phase 1 and 2 construction responses:	128	0
Water line repairs	2	0
Shut off Notices	50	0
Actual Shut offs	17	0
Restores	13	0
Cross Connection Checks	2	0
Satellite Office Activity:		
Information requests	136	5
Bill pays	706	96
Applications received	143	18

## **Billing Summaries:**

November Billing 10/29/2014 through 11/21/2014

582 Total bills of which 364 were metered services

Gallons billed 1,126,460 Average usage 3,095 @ .00719 = \$22.25 plus \$ 30 base = \$52.25

December Billing 11/21/2014 through 12/24/2014

617 Total bills of which 363 were metered services

Gallons billed 1,054,880 Average usage 2,906 @ .00719 = \$20.89 plus \$ 30 base = \$ 50.89

January Billing 12/24/2014 through 1/21/2015

613 Total bills of which 361 were metered services

Gallons billed 1,137,841 Average usage 3,152 @ .00719 = \$22.66 plus \$ 30 Base = \$ 52.66

February Billing 01/22/2015 through 02/24/2015

617 Total bills of which 374 were metered services

Gallons billed 1,104,809 Average usage 2,954 @ .00719 = \$21.23 plus \$ 30 base = \$51.23

#### Water System Overview:

Customer disconnection letters will be compiled on 03/09/2015 and mailed for a shut off date on Mach 19.

The current customer count in Phase 1A is 243 availability accounts and 374 metered accounts.

Water services installed in Phases 2A and 2B is 279; in Phase 2A, 173 services installed, in Phase 2B, 106 services installed. The signups in new road additions in Phase 2A is 90 and in Phase 2B is 99.

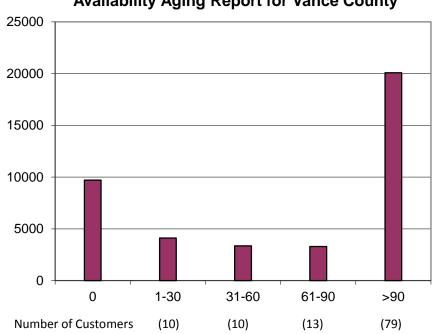
There is a total of 1085 customers committed to the water system countywide.

The current past due balance amounts are shown on the attached page.



# Vance County Water District Operations Report February 2015

# **Availability Aging Report for Vance County**

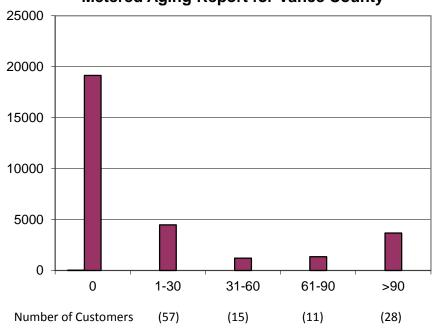


## **Availability Accounts AR\***

Age	<b>Current Month</b>				
0	\$ 9,707.10				
1-30	\$ 4,109.40				
31-60	\$ 3,354.00				
61-90	\$ 3,294.00				
>90	\$ 20.088.00				

Total Availability AR to date \$40,552.50

# **Metered Aging Report for Vance County**



## **Metered Services AR\***

Age	<b>Current Month</b>
0	\$ 19,137.73
1-30	\$ 4,466.61
31-60	\$ 1,199.85
61-90	\$ 1,351.25
>90	\$ 3,675.46

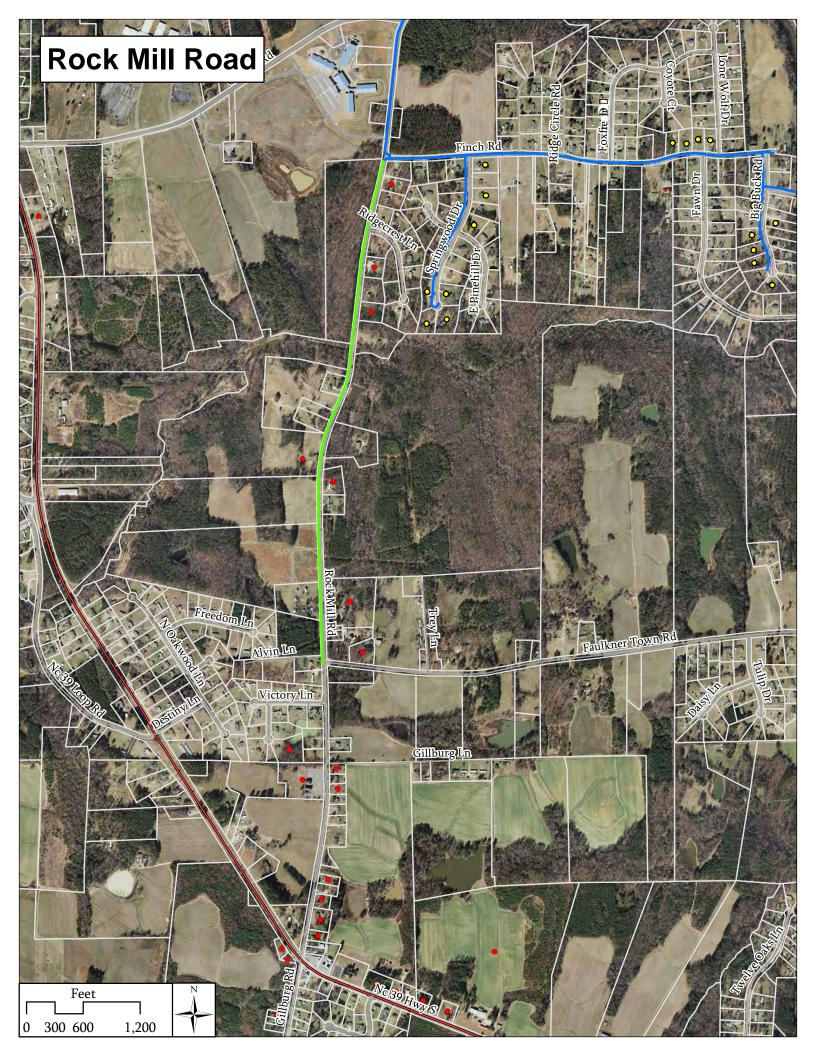
Total Metered AR to date \$ 29,830.90 Both accounts \$ 70,383.40

<sup>\*</sup>Graph information as of February 24, 2015

## VANCE COUNTY REVENUE & EXPENDITURE STATEMENT 01/01/2015 TO 01/31/2015

16 WATER FUND				
REVENUE:		YEAR-TO-DATE	BUDGETED	PCTUSED
16-329-432900 INVESTMENT EARNINGS	0.00	5.80		24
16-367-436701 WATER LINE REIMB-CITY	0.00	0.00	•	0
16-375-437500 METERED WATER SALES	13,933.04	133,979.75		50
16-375-437501 NON-METERED WATER REVENUE	3,803.20	12,583.13	,	11
16-375-437502 WATER - DEBT SETOFF REVENUE	0.00	0.00		0
16-376-437505 CONNECTION FEES	125.00	3,695.00		0
16-376-437506 RECONNECT FEES	0.00	0.00	•	0
16-376-437507 NSF CHECK FEES	0.00	50.00	,	3
16-376-437508 LATE PAYMENT FEES	323.12	5,246.29	•	308
16-397-439710 TRANSFER FROM GENERAL FUND	0.00	0.00	,	0
TOTAL REVENUE	18,184.36	155,559.97	529,305.00	26
EVDENDITUDE.				
EXPENDITURE:	0.00	0.00	F F00 00	0
16-665-500011 TELEPHONE & POSTAGE	0.00	0.00	-,	0
16-665-500013 UTILITIES	641.13	1,282.63	•	5
16-665-500026 ADVERTISING	0.00	0.00	,	0
16-665-500033 DEPARTMENTAL SUPPLIES	0.00	1,567.89		5
16-665-500044 SPECIAL CONTRACTED SERVICES	3,880.80	25,187.40	,	52
16-665-500045 CONTRACTED SERVICES	4,723.51	24,684.74	,	43
16-665-500054 INSURANCE & BONDS	0.00	0.00	•	0
16-665-500079 PURCHASED WATER	4,755.53	34,511.94		45
16-665-500088 BANK SERVICE CHARGES	64.98	261.93		79
16-665-500282 BAD DEBT EXPENSE	0.00	0.00	•	0
16-665-500283 DEBT SERVICE RESERVE	0.00	0.00	•	0
16-665-500284 CAPACITY FEE-CITY	0.00	0.00	,	0
16-665-500286 SYSTEM MAINTENANCE	0.00	0.00	,	0
16-665-500347 PERMITS	0.00	780.00	870.00	90
16-665-500390 DEPRECIATION EXPENSE	0.00	0.00	23,400.00	0
16-696-500063 TRANSFER TO DEBT SER GENERAL	0.00	0.00	<u>'</u>	0
TOTAL EXPENDITURE	14,065.95	88,276.53	529,305.00	14
EXCESS (DEFICIT) OF REVENUE	4,118.41	67,283.44	0.00	
,		,		•

Analysis of Expenditures and Cost Projections										
		February 16, 2015								
Remaining	g Funds Calculation	n								
	\$ 7,786,300.00	Total Project Cost								
-	\$ 7,036,061.00	Total Expended to Date								
-	\$ 75,230.66	Retainage Contract #1								
-	\$ 190,820.74	Retainage Contract #2								
	\$ 5,066.00	Screening Slats (Meter vault/TankSite) (3 sides)								
	\$ 74,130.40	MHP off Vincent Hoyle Road								
	\$ 11,000.00	Construction Mgmt. & Inspections for additional work								
	\$ 7,392,308.80	Total Expenditures/Obligations to Date								
	\$ 7,786,300.00	Total Project Cost								
-	\$ 7,392,308.80	Total Expenditures/Obligations to Date								
	\$ 393,991.20	Remaining Funds								
-	\$ 23,000.00	Construction Mgmt. & Inspections for additional work								
-	\$ 369,882.24	Rock Mill Road from Finch Road to Faulkner Town Road								
	\$ 1,108.96	Remaining Funds								



# VANCE COUNTY WATER DISTRICT 5 YR Income Statement

Line		Discount Rate = 0.75%			6						
		2014-2015		2015-2016		2016-2017		2017-2018		2018-2019	
No.	Item		Year 1	Year 2		Year 3		Year 4		Year 5	
	Operating Revenue										
1	Metered Service Revenue	\$	239,000	\$	414,080	\$	513,426	\$	520,361	\$	527,211
1a	16375-437500 Metered Water Sales	\$	239,000	\$	414,080	\$ \$ \$	513,426	\$	520,361	\$	527,211
2	Flat Rate Availability Revenue	\$	80,640	\$	120,960	\$	142,560	\$	139,765	\$	137,024
	16375-437501 Non-Metered Water Revenue	\$	80,640	\$	120,960	\$	142,560	\$	139,765	\$	137,024
3	16376-437506 Re-Connect Fees	\$	3,200	\$	5,350	\$	6,560	\$	6,601	\$	6,642
4	16376-437507 NSF Check Fees	\$	1,600	\$	2,675	\$	3,280	\$	3,301	\$	3,321
5	16376-437508 Late Payment Fees	\$	1,600	\$	2,675	\$ \$	3,280	\$ \$	3,301	\$ \$	3,321
6	16376-437005 Miscellaneous Revenue	\$		\$	-,	\$	-	\$	-	\$	-
7	Total Operting Revenue (Sum of Line 1 thru Line 7)	\$	326,040	\$	545,741	\$	669,106	\$	673,328	\$	677,520
	, ,							<u> </u>			,
	Operating Expenses										
8	16665-500001 Regular Salaries- Project Manager	\$	-	\$	66,000	\$	66,000	\$	66,000	\$	66,495
9	16665-500045 Contracted Services	\$	46,800	<u>\$</u> \$	46,800	<u>\$</u> \$	46,800	\$	53,100	<u>\$</u> \$	53,100
10	Administrative and office expenses	\$	98,641	\$	142,345	\$	163,588	\$	172,429	\$	172,870
10a	16665-500011 Telephone & Postage	\$	5,500	\$	5,541		5,583	\$	5,625	\$	5,667
	16665-500044 Special Contracted Services	\$	40,896	\$	67,104	\$	80,358	\$	80,515	\$	80,674
	: 16665-500033 Departmental Supplies	\$	28,875	\$	29,092	\$	29,310	\$	29,530	\$	29,751
	16665-500054 Insurance & Bonds	\$	1,500	\$	1,511	\$ \$ \$	1,523	\$	1,534	\$	1,546
10e	16665-500347 Permits	\$	870	\$	877		883	\$	890	\$	896
101	16665-500283 Debt Service Reserve	\$	21,000	\$	38,220	\$ \$ \$	45,932	\$	54,336	\$ \$	54,336
11	16665-500286 System Maintenance	\$	28,125	\$	28,336	\$	28,548	\$	28,763	\$	28,978
12	16665-500079 Purchased Water	\$	66,385	\$	240,000	\$	241,800	\$	243,614	\$	245,441
13	16665-500013 Utilities	\$	13,350	\$	13,450	\$	13,551	\$	13,653	\$	13,755
14	16665-500026 Advertising Expense	\$	5,500	\$	5,541	\$	5,583	\$	5,625	\$	5,667
15	16665-500284 Capacity Fee- City	\$	52,875	\$	52,875	\$ \$ \$ \$	52,875	\$	52,875	\$ \$ \$	52,875
16	16665-500282 Bad Debt Expense	\$	5,000	\$	5,038	\$	5,075	\$	5,113	\$	5,152
17	16665-500088 Bank Service Charges	\$	250	\$	252	\$	254	\$	256	\$ \$	258
18	Total operation and maintenance expenses (sum of Line 8 thru Line 14)	\$	316,926	\$	595,347	\$	618,745	\$	636,058	\$	639,181
19	16665-500390 Depreciation Expense	\$	23,400	\$	23,576	\$	53,199	\$	53,598	\$	54,000
20	Total operating expenses (Sum of Line 15 and Line 16)	\$	340,326	\$	618,923	\$	671,944	\$	689,656	\$	693,181
21	Net operating income	\$	(14,286)	\$	(73,182)	\$	(2,839)	\$	(16,328)	\$	(15,662)
22	Interest expense	\$	182,878	\$	382,200	\$	459,315	\$	543,364	\$	543,364
23	Net income	\$	(197,164)	\$	(455,382)	\$	(462,154)	\$	(559,692)	\$	(559,026)

# VANCE COUNTY WATER DISTRICT Projected Customer Counts

Line		2014-2015	2015-2016	2016-2017	2017-2018	2018-2019
No.	Item	Year 1	Year 2	Year 3	Year 4	Year 5
	<u>Water</u>					
1	Metered Residential Water	363	594	734	744	754
2	Metered Commercial Water (REU Equivalents)	2	2	5	5	5
3	Metered Industrial Water (REU Equivalents)	0	0			
	Subtotal - Metered Water	365	596	739	749	759
4	Flat Rate Residential Water	255	336	396	388	381
5	Flat Rate Commercial Water (REU Equivalents)	0	0			
	Flat Rate Industrial Water (REU Equivalents)	0	0			
	Subtotal Flat Rate Water	255	336	396	388	381
	Total Water _	620	932	1135	1137	1139

#### **Notes**

- 1 Used 0.3% growth rate based on NC Office of State Budget and Management Data
- 2 Actual total connections 365 as of Jan 2015
- 3 Used total initial connection for phase 2a of 172 plus 97 road addition signups (Jan. 2015)
- 4 Used total initial connection for phase 2b of 106 plus 99 road addition signups (Jan. 2015)
- 5 Assumed 60.6% participation rate. This is the rate of total signups to total potential customers based on customer mailing list and 9-25-13 email.
- 6 Year 1 = 2014 Fiscal Year
- 7 Year 1 620 customers where roads are located (2014-2015 fiscal year).
- 8 In all Years a 70/30 ratio was used to divide customers into two groups; metered and availability customers

The Board of Commissioners for the County of Vance, North Carolina, in its capacity as the governing body of the Vance County Water District, met in a regular meeting in the Commissioners' Meeting Room in the Vance County Administration Building located at 122 Young Street in Henderson, North Carolina, the regular place of meeting, at 6:00 p.m. on March 2, 2015.

Present: Chairman Archie	B. Tayl	lor, J	r., pi	esid	ing, and	d Comm	issioners	5	
Absent: Commissioners									
Also Present:									
	*	*	*	*	*				
					_			itle of wl	nich was
read and copies of which had been	previo	usly (	distr	ibute	ed to ea	ch Com	nissione	r:	

# RESOLUTION PROVIDING FOR THE ISSUANCE OF \$2,196,000 GENERAL OBLIGATION WATER BONDS, SERIES 2015A AND \$3,937,000 GENERAL OBLIGATION WATER BONDS, SEIRES 2015B

BE IT RESOLVED by the Board of Commissioners (the "Board") for the County of Vance, Carolina, in its capacity as the governing body of the Vance County Water District (the "District"), as follows:

Section 1. The Board has determined and does hereby find and declare as follows:

- (a) An order authorizing \$27,000,000 Water Bonds of the District was adopted by the Board for the District on March 10, 2008, which order was approved by the vote of a majority of the qualified voters of the District who voted thereon at a referendum duly called and held on May 6, 2008.
- (b) \$5,627,000 of said bonds has been issued and there is outstanding \$6,133,000 Water Bond Anticipation Notes of the District, dated July 14, 2014, maturing April 8, 2015 (the "Maturing Notes"), which notes were issued in anticipation of the receipt of the proceeds of the sale of a like amount of said bonds.
- (c) It is necessary to issue \$6,133,000 of the said bonds at this time, all of the proceeds thereof, together with other moneys of the District, to be applied to the payment of \$6,133,000 principal of the Maturing Notes at their maturity.

- (d) The bonds to be so issued will be issued in two series, consisting of a series of bonds in the aggregate principal amount of \$2,196,000 designated General Obligation Water Bonds, Series 2015A and a second series of bonds in the aggregate principal amount of \$3,937,000 designated General Obligation Water Bonds, Series 2015B.
- (e) The maximum period of usefulness of the water system improvements to be provided with the proceeds of the bonds authorized hereby is estimated as a period of forty (40) years from April 6, 2015, the anticipated date of said bonds, and such period expires on April 6, 2055.

Section 2. Pursuant to said order, there shall be issued \$2,196,000 bonds of the District, designated "General Obligation Water Bonds, Series 2015A," dated as of the date of delivery thereof, and maturing in annual installments on June 1 in the amounts hereinafter described, with the final principal installment date of June 1, 2055.

Furthermore, pursuant to said order, there shall be issued \$3,937,000 bonds of the District, designated "General Obligation Water Bonds, Series 2015B," dated as of the date of delivery thereof, and maturing in annual installments on June 1 in the amounts hereinafter described, with the final principal installment date of June 1, 2055.

The bonds shall bear interest on the unpaid part of the principal until payment thereof, such interest to be payable on June 1, 2015, and annually thereafter on the first day of June of each year until paid. The interest rate shall be determined by the Secretary of the Local Government Commission on or before the date of issuance of the bonds, such rate not to exceed three and one-fourth per centum (3.25%) per annum. Upon the determination of the interest rate on the bonds, the Secretary of the Local Government Commission shall also determine a schedule for payment of the principal and interest on each series of the bonds, such schedule to result in approximately equal payments of principal and interest on the series of bonds payable on June 1 of each year through June 1, 2055 (provided that the bond may bear interest only until June 1, 2017). Upon determination of the interest rate and principal and interest schedule for the bonds, a copy of the principal and interest schedule shall be filed among the official records of the District and shall be binding upon the District to the same extent as set forth herein. The final principal schedule shall be included in the form of the bond delivered to the initial purchaser thereof as provided in the next paragraph.

The bonds shall be sold to the United States of America, acting by and through Rural Development, an agency of the United States Department of Agriculture (formerly Farmers Home Administration) ("USDA"), by private sale in accordance with Section 8 hereof. The bonds shall not be defeased without the written consent of USDA during such time as USDA shall remain the registered owner of the bonds.

The bonds shall bear interest from the interest payment date next preceding the date on which they are authenticated unless it is (a) authenticated upon an interest payment date in which event it shall bear interest from such interest payment date or (b) authenticated prior to the first interest payment date in which event it shall bear interest from its date; provided, however, that if at the time of authentication interest is in default, the bonds shall bear interest from the date to which interest has been paid.

The principal of and the interest and any redemption premium on the bonds shall be payable in any coin or currency of the United States of America which is legal tender for the payment of public and private debts on the respective dates of payment thereof.

Payment of interest on the bonds shall be made by the Bond Registrar (hereinafter defined) on each interest payment date to the person appearing on the registration books of the District hereinafter provided for as the registered owner of such bonds (or the previous bonds or bonds evidencing the same debt as that evidenced by such bonds) at the close of business on the record date for such interest, which shall be the 15th day (whether or not a business day) of the calendar month next preceding such interest payment date. During the time that USDA is the registered owner of the bonds, payment of the installments of principal and interest when due and payable on the bonds shall be made at the office of such fiscal agent as USDA shall designate without presentation or surrender thereof. During any such time as an assignee thereof is the registered owner of any of the bonds, payment of the installments of principal when due and payable on such bonds shall be made by the Bond Registrar to the person appearing on the registration books of the District hereinafter provided for as the registered owner of such bonds (or the previous bonds or bonds evidencing the same debt as that evidenced by such bonds) at the close of business on the record date for such payment, which shall be the 15th day (whether or not a business day) of the calendar month next preceding such payment date, and payments of principal and interest on such bonds shall be made by check mailed to such assignee at his address as it appears on the bond registration books of the District without the presentation or surrender thereof (except as provided below). Upon receipt of said payments of principal and interest, written acknowledgment of the receipt thereof shall be given promptly to the Bond Registrar, and the District shall be fully discharged of its obligation on this bond to the extent of the payment so made. Upon final payment, the bonds shall be surrendered to the Bond Registrar for cancellation.

Section 3. Each of the bonds may be redeemed, at the option of the District, at any time prior to the maturity of any installment of the principal thereof, either in whole or in part in the inverse order of the maturity dates of the installments of principal (or in any other manner agreed to in writing by the registered owner of such bond), from any moneys that may be made available for such purpose, at the aggregate principal amount of the installments of principal to be redeemed, together with the interest accrued thereon to the date fixed for redemption, but without any premium.

In case of a redemption of all or any part of a series of such bonds, a notice of redemption shall be sent by registered mail, mailed at least thirty (30) days prior to the date fixed for redemption, addressed (a) during the time that USDA is the owner of the bonds, to the Finance Office, Rural Development, United States Department of Agriculture, 1530 Market Street, St. Louis, Missouri, 63103, or to such other address as USDA may designate by registered or certified mail forwarded to the District at least forty (40) days prior to any redemption date, and (b) during any time as an assignee of USDA is the owner of the bonds, to the address as it appears on the registration books of the District hereinafter mentioned.

On the date fixed for redemption, notice having been given in the manner and under the conditions hereinabove provided, each bond or part thereof called for redemption shall be due

and payable at the redemption price provided therefor, plus accrued interest to such date. If moneys sufficient to pay the redemption price of the bond or part thereof to be redeemed plus accrued interest thereon to the date fixed for redemption are held at such place as USDA may designate (or, if the bonds shall have been assigned by USDA, at the office of the Bond Registrar) in trust for such purpose, interest on the bond or part thereof called for redemption shall cease to accrue, such bond or part thereof shall cease to be entitled to any benefits or security under this resolution or to be deemed outstanding, and the registered owners of such bond or part thereof shall have no rights in respect thereof except to receive payment of the redemption price thereof, plus accrued interest to the date of redemption.

In the event that an installment of principal of the bonds shall be redeemed, the Bond Registrar shall direct the registered owner thereof to evidence such redemption by appropriate notation on the schedule attached to such bond for such purpose.

Section 4. The bonds, upon surrender thereof at the principal office or corporate trust office of the Bond Registrar, together with an assignment duly executed by the registered owner or his attorney or legal representative in such form as shall be satisfactory to the Bond Registrar, may, at the option of the registered owner thereof, be exchanged for bonds of the same series having maturities corresponding to the maturities of the installments of principal of such bonds of such series then unpaid issuable in fully registered form in the denomination of \$1,000 or any integral multiple thereof and bearing interest at the same rate.

The transfer of the bonds may be registered by the registered owner thereof only upon an execution of an assignment thereof duly executed by such registered owner or his attorney or legal representative. Notice of such assignment shall be given promptly by the assignor to the Bond Registrar by registered mail, such notice to be in such form as shall be satisfactory to the Bond Registrar, and upon receipt of such notice, such bonds shall be registered as to both principal and interest on such registration books in the name of the assignee named in such notice.

The transfer of any bonds issued in exchange for the bonds as provided above may be registered only upon the registration books of the District upon the surrender thereof to the Bond Registrar together with an assignment duly executed by the registered owner or his attorney or legal representative in such form as shall be satisfactory to the Bond Registrar. Upon any such registration of transfer, the Bond Registrar shall authenticate and deliver in exchange for such bond a new bond or bonds of the same series, registered in the name of the transferee, of any denomination or denominations authorized by this resolution, in an aggregate principal amount equal to the unredeemed principal amount of such bond so surrendered, of the same maturity and bearing interest at the same rate.

In all cases in which the bonds shall be exchanged or the transfer of bonds shall be registered hereunder and a new bond or bonds are to be delivered in exchange therefor, the Bond Registrar shall authenticate and deliver at the earliest practicable time bonds in accordance with the provisions of this resolution. All bonds surrendered in any such exchange or registration of transfer shall forthwith be canceled by the Bond Registrar. The Bond Registrar shall not be required to make any such exchange or registration of transfer of (a) any bond during a period

beginning at the opening of business fifteen (15) days before the day of the mailing of a notice of redemption of bonds or any portion thereof and ending at the close of business on the day of such mailing or (b) any bond called for redemption in whole or in part pursuant to Section 3 of this resolution.

As to any bond, the person in whose name the same shall be registered shall be deemed and regarded as the absolute owner thereof for all purposes, and payment of or on account of the principal or redemption price of any such bond and the interest on any such bond shall be made only to or upon the order of the registered owner thereof or his legal representative. All such payments shall be valid and effectual to satisfy and discharge the liability upon such bond, including the redemption premium, if any, and interest thereon, to the extent of the sum or sums so paid.

The District shall appoint such registrars, transfer agents, depositaries or other agents as may be necessary for the registration, registration of transfer and exchange of bonds within a reasonable time according to then current commercial standards and for the timely payment of installments of principal and interest with respect to the bonds. The Finance Officer of the District is hereby appointed the registrar, transfer agent and paying agent (the "Bond Registrar") for the bonds, subject to the right of the governing body of the District to appoint another Bond Registrar, and as such shall keep at his office the books of the District for the registration, registration of transfer, exchange and payment of the bonds as provided in this resolution.

Section 5. The bonds shall bear the manual or facsimile signatures of the Chairman of the Board and the Clerk to the Board for the District, and the official seal or a facsimile of the official seal of the District shall be impressed or imprinted, as the case may be, on the bonds.

The certificate of the Local Government Commission of North Carolina to be endorsed on the bonds shall bear the manual or facsimile signature of the Secretary of said Commission, and the certificate of authentication of the Bond Registrar to be endorsed on the bonds shall be executed as provided hereinafter.

In case any officer of the District or the Local Government Commission of North Carolina whose manual or facsimile signature shall appear on the bonds shall cease to be such officer before the delivery of such bonds, such manual or facsimile signature shall nevertheless be valid and sufficient for all purposes the same as if he had remained in office until such delivery, and the bonds may bear the manual or facsimile signatures of such persons as at the actual time of the execution of such bonds shall be the proper officers to sign such bonds although at the date of such bonds such persons may not have been such officers.

No bond shall be valid or become obligatory for any purpose or be entitled to any benefit or security under this resolution until it shall have been authenticated by the execution by the Bond Registrar of the certificate of authentication endorsed thereon.

The bonds and the endorsements thereon shall be in substantially the following form:

No. R-1

## United States of America State of North Carolina County of Vance

#### VANCE COUNTY WATER DISTRICT GENERAL OBLIGATION WATER BOND, SERIES 2015\_\_

The Vance County Water District, a body politic and corporate duly organized and validly existing under the laws of the State of North Carolina, is justly indebted and for value received hereby promises to pay to the

# UNITED STATES OF AMERICA, UNITED STATES DEPARTMENT OF AGRICULTURE, RURAL DEVELOPMENT

or registered assigns or legal representative the principal sum of					
DOLLARS					
in annual installments on the 1st day of June in the following years and amounts:					

Year of Maturity	Principal <u>Amount</u>	Year of <u>Maturity</u>	Principal <u>Amount</u>
2016		2036	
2017		2037	
2018		2038	
2019		2039	
2020		2040	
2021		2041	
2022		2042	
2023		2043	
2024		2044	
2025		2045	
2026		2046	
2027		2047	
2028		2048	
2029		2049	
2030		2050	
2031		2051	
2032		2052	
2033		2053	
2034		2054	
2035		2055	

and to pay interest from the date hereof on the unpaid part of such principal sum at the rate of \_\_\_\_\_\_ per centum (\_\_\_%) per annum until payment thereof, such interest to be payable on June 1, 2015, and annually thereafter on the first day of June of each year until paid. The

interest so payable on any such interest payment date will be paid to the person in whose name this bond is registered at the close of business on the record date for such interest, which shall be the 15th day (whether or not a business day) of the calendar month next preceding such interest payment date. Both the principal of and the interest on this bond are payable in any coin or currency of the United States of America which, at the respective date of payment thereof, is legal tender for the payment of public and private debts.

During the time that the United States of America is the registered owner of this bond, payment of the installments of principal and interest when due and payable on this bond shall be made at the office of such fiscal agent as the United States of America shall designate without presentation or surrender hereof. During any such time as an assignee hereof is the registered owner of this bond, payment of the installments of principal when due and payable shall be made by the Bond Registrar (hereinafter mentioned) to the person appearing on the registration books of the District as the registered owner of this bond at the close of business on the record date for such payment, which shall be the 15th day (whether or not a business day) of the calendar month next preceding such payment date, and payments of principal and interest on this bond shall be made by check mailed to such assignee at his address as it appears on the bond registration books of the District without the presentation or surrender thereof (except as provided below). Upon receipt of said payments of principal and interest, written acknowledgment of the receipt thereof shall be given promptly to the Bond Registrar hereinafter mentioned, and said District shall be fully discharged of its obligation on this bond to the extent of the payment so made. Upon final payment, this bond shall be surrendered to the Bond Registrar for cancellation.

For the prompt payment hereof, both principal and interest as the same shall become due, the faith and credit of said District are hereby irrevocably pledged.

This bond is duly authorized and issued under and pursuant to The Local Government Finance Act, Chapter 159, as amended, of the General Statutes of North Carolina, an order adopted by the Board of Commissioners for the County of Vance, North Carolina, in its capacity as the governing body of said District, on March 10, 2008, which order was approved by the vote of a majority of the qualified voters of said District who voted thereon at a referendum duly called and held on May 6, 2008, and a resolution duly adopted by Board of Commissioners for said District on March 2, 2015 (the "Resolution"), for the purpose of providing funds, with any other available funds, for acquiring, constructing, enlarging, extending, renovating and improving the water distribution system of said District.

At the office of the Bond Registrar, in the manner and subject to the conditions provided in the Resolution, this bond may be exchanged for an equal aggregate principal amount of bonds of this series having maturities corresponding to the maturities of the installments of principal of this bond then unpaid, issuable in fully registered form in the denomination of \$1,000 or any integral multiple thereof and bearing interest at the same rate.

This bond is registered as to both principal and interest in the name of the United States of America on books of said District kept by the Finance Officer of said District, or his successor, as Bond Registrar, and the transfer hereof may hereafter be registered by the registered owner hereof only upon an execution of an assignment hereon duly executed by such

registered owner or his attorney or legal representative. Notice of such assignment shall be given promptly by the assignor to the Bond Registrar by registered mail, such notice to be in such form as shall be satisfactory to the Bond Registrar, and upon receipt of such notice this bond shall be registered as to both principal and interest on such registration books in the name of the assignee named in such notice.

This bond may be redeemed, at the option of said District, at any time prior to the maturity of any installment of the principal thereof, either in whole or in part in the inverse order of the maturity dates of the installments of principal (or in any other manner agreed to in writing by the registered owner of this bond), from any moneys that may be made available for such purpose, at the aggregate principal amount of the installments of principal to be redeemed, together with the interest accrued thereon to the date fixed for redemption, but without any premium.

On the date designated for redemption, notice having been given and moneys for payment of the redemption price being held in trust for such purpose, all as provided in the Resolution, this bond or part hereof shall become and be due and payable, and the interest on this bond or part hereof so redeemed shall cease to accrue.

The Bond Registrar shall not be required to exchange or register any transfer of (a) any bond during a period beginning at the opening of business fifteen (15) days before the day of the mailing of a notice of redemption of bonds or any portion thereof and ending at the close of business on the day of such mailing or (b) any bond called for redemption in whole or in part pursuant to the Resolution.

It is hereby certified and recited that all acts, conditions and things required by the Constitution and laws of North Carolina to happen, exist and be performed precedent to and in the issuance of this bond have happened, exist and have been performed in regular and due form and time as so required; that provision has been made for the levy and collection of a direct annual tax upon all taxable property within said District sufficient to pay the principal of and the interest on this bond as the same shall become due; and that the total indebtedness of said District, including this bond, does not exceed any constitutional or statutory limitation thereon.

IN WITNESS WHEREOF, said District, by resolution duly passed by its Board of Commissioners, has caused this bond to be manually signed by its Chairman and its Clerk and its official seal to be impressed hereon, all as of the  $6^{th}$  day of April, 2015.

	[Do not sign]	
	Chairman	
[SEAL]		
	[Do not sign]	
	Clerk to the Board	

CERTIFICATE OF LOCAL GOVERNMENT COMMISSION

The issuance of the within bond has been approved under the provisions of The Local Government Finance Act of North Carolina.

	[Do not sign]
	Secretary, Local Government Commission
CERTIFICATE	OF AUTHENTICATION
This bond is issued under the provisi	ons of the within-mentioned Resolution.
	Finance Officer of the Vance County Water District, as Bond Registrar
	[Do not sign] Authorized Signatory
Date of authentication:	
ASS	SIGNMENT
FOR VALUE RECEIVED the under and transfers unto	rsigned registered owner thereof hereby sells, assigns
the within bond and all rights thereunder and	d hereby irrevocably constitutes and appoints,
attorney to register the transfer of said bonc power of substitution in the premises.	d on the books kept for registration thereof, with full
Dated:	
In the Presence of:	
NOTICE: The signature must be guaranteed by an officer of a commercial bank, true company, or by a member firm of The Net York Stock Exchange or other nation	must correspond with the name as it appears upon the face of the within Bond in every

or any change whatever.

securities exchange. Notarized or witnessed

signatures are not acceptable.

Section 6. The District covenants that, to the extent permitted by the Constitution and laws of the State of North Carolina, it will comply with the requirements of the Internal Revenue Code of 1986, as amended or as may be amended from time to time (the "Code"), and any Treasury regulations now or hereafter promulgated thereunder, to the extent necessary so that interest on the bonds will not be included in gross income of the owners of the bonds for purposes of federal income tax.

Section 7. The Local Government Commission of North Carolina is hereby requested to sell the bonds at private sale pursuant to G.S.159-123 to USDA, subject to the approval of the Chairman of the Board of Commissioners for the District, at a purchase price of the bonds equal to the par amount of the bonds.

Section 8. The Chairman, the Vice Chairman, the Finance Officer and the Clerk to the Board for the County are hereby authorized and directed to execute and deliver such closing and other documents necessary for the purpose of facilitating the sale and issuance of the bonds in a manner consistent with the terms of this resolution.

Section 9. This resolution shall take effect upon its passage.

Upon motion of Commissioner	
, the-foregoing resolution entitled "R	
THE ISSUANCE OF \$2,196,000 GENERAL OBLIGATION	
AND \$3,937,000 GENERAL OBLIGATION WATER BOND	OS, SERIES 2015B" was passed by
the following vote:	
Ayes:	
Noes:	
NOCS.	
	·
* * * *	
I, Kelly H. Grissom, Clerk to the Board of Commissi District, DO HEREBY CERTIFY that the foregoing has bee recorded minutes of the Board of Commissioners for said Di March 2, 2015, the record having been made in the minutes of so much of said minutes as relates in any way to the passag issuance of \$2,196,000 General Obligation Water Bonds, Serios 2015B of said District.	en carefully copied from the actual istrict at a regular meeting held on of said Board, and is a true copy of e of a resolution providing for the
I DO HEREBY FURTHER CERTIFY that proper negiven as required by North Carolina law.	otice of such regular meeting was
WITNESS my hand and the official seal of said Distric	et this 2nd day of March, 2015.
	Clerk to the Board
	CICIX to the Doald
[SEAL]	

# Committee Reports and Recommendations

# Vance County Committee Reports and Recommendations March 2, 2015

#### **Human Resources Committee**

Position Vacancies. (A) The Jail has a position vacancy for a Detention Officer. This position is critical to the safety and security of the Jail. (B) Fire & EMS has a position vacancy for a Paramedic. This position is critical to maintain staffing levels for three EMS Units. (C) The Sheriff's Office has a position vacancy for a Deputy Sheriff. This critical position patrols the county during an assigned shift in a vehicle; preventing, detecting and investigating disturbances and crime; serving various civil and criminal papers; responding to calls; apprehending suspects; serving as court bailiff; and executes related assignments. (D) Social Services has a position vacancy for a Social Worker III in Children's Services. This position's primary duties are providing placement services to children and families when children are not able to be maintained in their own home safely. [Recommendations are contingent upon endorsement by the Human Resources Committee.] Authorize the filling of the vacant positions as requested.

#### **Public Safety Committee**

Minimum Standards for the Care of Equines. The committee (Brummitt [C], Brown, and Hester [absent]) met on Wednesday, February 18 to review the final draft amendment to the Animal Control Ordinance providing provisions for the care of equines. The committee reviewed additional minor updates which included adding a definition for equines as well as the addition of citation fees for violations of the new ordinance provisions. Staff made the committee aware that additional minor changes were made to bring the ordinance up to current state requirements, reducing the amount of time that animals are to be held prior to beginning the adoption process. Recommendation: Approve the ordinance amending the Animal Control Ordinance to provide minimum standards for the care of equines in addition to general ordinance updates.

## **Properties Committee**

Sale of Foreclosed Property. The committee (Brown [C], Brummitt, and Hester [absent]) met on Wednesday, February 18 to review offers to purchase two properties that the County owns as a result of foreclosure. The properties include 255 Andrews Avenue, which received a starting bid of \$5,000 and a vacant parcel on Van Dyke Road (Tax Parcel 0460-01047), which received a starting bid of \$750. Upon review, the committee members present recommended proceeding with the upset bid process in order to sell both properties. The committee expressed a desire to continue reviewing the County's process for marketing and selling foreclosed properties, and asked staff to provide strategies recommendations of to dispose of other foreclosed properties.

**Recommendation:** Proceed with the upset bid process for the sale of the following properties: (1) 255 Andrews Avenue - Tax Parcel 0078 01012 (2) Van Dyke Road – Tax Parcel 0460-01047.

Review of Tax Foreclosure Process. The Committee reviewed the current foreclosure process as well as a proposed change that would adjust the process allowing the advertisement of delinquent properties for current year taxes to be moved up two months from May until March of every year. It is believed that this condensed process will allow better and timelier budget projections relating to the collection rate. The committee is agreeable to having staff use the revised schedule as it is similar to surrounding counties and is in accordance with state statutes. In adjusting the foreclosure schedule, the committee felt it was appropriate for the full board to revisit the amount of time that goes by before a property can be sent to foreclosure. Currently, properties must be two years delinquent before the foreclosure process begins. The committee recommends that this timeframe begin once the property is advertised for being delinquent on the current year taxes. This will act to lower the delinquent taxes owed to the County over time, and will provide better justification for the County reselling foreclosed properties at a lower price. Recommendation: Approve a change allowing the foreclosure process to begin when the property is advertised for being delinquent on its current year taxes.

Surplus Property Disposal. The Committee entered into closed session to discuss an offer/arrangement concerning the School Administration Building (Teacherage) located next to the courthouse. The committee members present did not express an interest in the offer submitted; however, they did request staff to have an evaluation completed on the structural soundness of the building and the feasibility of converting the building to some alternative use. The staff will report back to the committee. For Your Information.

# ORDINANCE AMENDING THE VANCE COUNTY ANIMAL CONTROL ORDINANCE TO PROVIDE MINIMUM STANDARDS FOR THE CARE OF EQUINES IN ADDITION TO GENERAL ORDINANCE UPDATES

**WHEREAS**, the Vance County Animal Control Department is tasked with investigating cruelty or animal abuse; and

**WHEREAS**, the existing Animal Control Ordinance includes provisions for dogs, cats and other animals, but is not specific regarding the minimum standards of care for equines; and

**WHEREAS**, the Board of Commissioners wishes to make revisions to the Vance County Animal Control Ordinance; and

**WHEREAS**, the Board held a public hearing on February 2, 2015 for the purpose of receiving public input on the proposed language.

#### NOW, THEREFORE, BE IT RESOLVED BY THE BOARD OF COUNTY COMMISSIONERS, that:

- A. The Vance County Animal Control Ordinance be amended as follows (deletions as strikethroughs, additions shown as underlined text):
  - 1) AMEND Section 3 (C) pertaining to duties of the animal control department as follows: Investigating cruelty or animal abuse with regard to dogs, cats, horses equines and other animals.
  - 2) AMEND Section 4. Definitions as follows:

    <u>Equines: Animals of, relating to, or belonging to the family of Equidae, which comprises horses, donkeys and zebras.</u>
  - 3) AMEND Section 7 as follows:

It shall be unlawful for any owner to permit his animal to be a public nuisance [...]. The owner may reclaim his animal by paying a redemption fee plus board, as provided for in accordance with Section 12, and upon compliance with other provisions of this ordinance. [...]

A stray dog shall be immediately confined in the County Animal Shelter for a seven (7) three (3) day period before being eligible for adoption for up to 20 days.

- 4) AMEND Section 10 (F) as follows:
  No animal shall be leased restrained with a chain that is unduly heavy over 1 pound per foot.
- 5) AMEND Section 11. Impounding Animals as follows:
  Any animal <u>found</u> in violation of <u>Section 7 of</u> this ordinance <u>shall</u> <u>may</u> be confined in the Animal Shelter [...].

Sale or Destruction: Animals not redeemed within ten (10) three (3) days after being taken into custody, may be sold for adoption or destroyed in a humane manner by the Animal Control Department. If an animal is considered by the Animal Control Department to be adoptable and active adoption efforts are underway, it can may be maintained an additional ten (10) days so long as space is available. [...]

6) AMEND Section 12. Redemption Procedure for Impounded Animals as follows: When any animal has been impounded [...], then notice and picture thereof shall be posted for ten (10) three (3) days, or until the animal is disposed of [...].

Owners shall be entitled to resume possession of his their animal except as hereinbefore provided upon compliance with the provisions of this ordinance and payment of shelter fees incurred. The shelter fees shall be determined by the Vance County Board of Commissioners as follows:

Adoption Fees	
Cat Fee	\$100
Dog Fee	\$150
Redemption Fees:	
1 <sup>st</sup> impoundment	\$25
2 <sup>nd</sup> impoundment within a one year period	\$50
3 <sup>rd</sup> and subsequent impoundments within a one year period	<u>\$75</u>
<u>Citation Fees</u>	
1 <sup>st</sup> Citation for Violation of Ordinance	\$25
2 <sup>nd</sup> Citation for Violation of Ordinance (within one year period)	\$50
3 <sup>rd</sup> and subsequent citations for Violation of Ordinance (within one year period)	<u>\$75</u>
<b>Equine Citation Fees</b>	
1 <sup>st</sup> Citation for Violation	\$50
2 <sup>nd</sup> Citation for Violation (within one year period)	\$50
3 <sup>rd</sup> and subsequent citations for Violation (within one year period)	\$100
Vaccination Fee	
Rabies Vaccine	\$5
Rescue Pull Fees	
Dog (per dog)	\$20
Puppy (per puppy)	<u>\$5</u>
Miscellaneous Fees	
Boarding (per day)	<u>\$10</u>
Vet fees as incurred	
Feed fees as incurred	

Puppies or kittens adopted from the shelter will be vaccinated by the animal control officer after 6 months of age with proof of adoption at no charge.

# 7) AMEND Section 15. Penalty for Violation of this Ordinance as follows:

If any person shall violate any provision, rule or regulation of this ordinance, he shall that individual may be subject to citations, fees and penalties as set forth in section 12 and shall be guilty of a misdemeanor and upon conviction punished as prescribed by North Carolina General Statutes Section 14-4.

## 8) ADD Section 19. Minimum Standards for Care of Equines as follows:

It shall be unlawful for any equine owner to fail to provide the minimum standard of care for equines which consists of the following:

(A) All equine(s) shall have access to appropriate shelter from excessively wet environments and extreme temperatures at or below 32° F or at or above 95° F. Trees and natural weather barriers

may, in some cases, be considered adequate shelter. If appropriate natural weather barriers are not available, a three sided run-in shed with a roof shall be provided. All shelters shall be free of standing water, accumulated waste, sharp objects, and debris. Shelter shall also provide protection from inclement weather conditions such as prevailing wind, sleet, snow, rain, and temperature extremes.

- (B) It is the responsibility of the owner/custodian to ensure that each equine, taking into consideration age, breed/type, sex, and health, has access to adequate shelter and is not excluded from shelter by more dominant equine.
- (C) <u>Enclosed areas should be constructed or modified as necessary to allow for adequate air flow.</u>

  Whenever possible, extreme temperature, humidity, and air stagnation shall be avoided.
- (D) Equines shall have access to fresh clean water at all times. All water receptacles shall be kept clean and free of contaminants and be positioned or affixed to minimize spillage.
- (E) <u>Equine(s)</u> shall have access to adequate natural forage, be fed daily, or as recommended. Feed shall be provided in sufficient quantity and be of appropriate and sufficient nutritional value (wholesome, palatable, and free from contamination such as feces, mold, mildew, insects, etc.).
- (F) Equines shall not be allowed to be loose outside fences. All fencing shall be well maintained and in good repair at all times.
- (G) Equines shall be allowed to exercise and have freedom of movement as necessary to reduce stress and maintain good physical condition. Space and provisions for exercise must be appropriate and sufficient for age, breed/type, quality, condition, and size of the equine(s). County Ordinance prohibits any person in care, custody, and control of an equine from tethering, fastening, chaining, tying, or otherwise restraining an equine as means of confinement.
- (H) An equine shall be afforded immediate veterinary care at the expense of the owner or caretaker if there is a known or suspected injury or illness that should require professional medical treatment.

Any owner or individual in charge for the provision of the care of one or more equines who fails to provide the standards listed in sections A-H above will be in noncompliance with the minimum standards of care of this Ordinance and shall be subject to removal of the animals from the premises, the costs of removal, transport, needed medical attention and treatment, and the care thereof until such time as the minimum standards will be provided and verified. In addition, failure to provide the minimum standard of care shall be a Misdemeanor, subject to the fines and forfeiture of the equines.

B. The above amendments are effective upon add	option of this ordinance.	
Adopted thisth day of March, 2015.	ATTEST:	
Analia D. Taalan In Chairman	Walland Cairean	
Archie B. Taylor, Jr., Chairman	Kelly H. Grissom	
Vance County Board of Commissioners	Clerk to the Board	

#### RESOLUTION AUTHORIZING UPSET BID PROCESS FOR SALE OF REAL PROPERTY 255 Andrews Avenue, Henderson, NC 27536

WHEREAS, Vance County owns certain real property with an address of 255 Andrews Avenue, Henderson, North Carolina, and more particularly described by the Vance County Tax Department as Parcel Number 0078 01 012; and,

**WHEREAS**, North Carolina General Statute §160A-269 permits the county to sell real property by upset bid, after receipt of an offer for the property; and,

**WHEREAS**, the County has received an offer to purchase the real property described herein above in the amount of \$5,000.00 subject to the terms and conditions as included in the submitted offer to purchase bid, submitted by *Helene Jones*; and,

WHEREAS, *Helene Jones* has paid the required deposit in the amount of \$750.00 with his offer.

# THEREFORE, THE VANCE COUNTY BOARD OF COMMISSIONERS RESOLVES THAT:

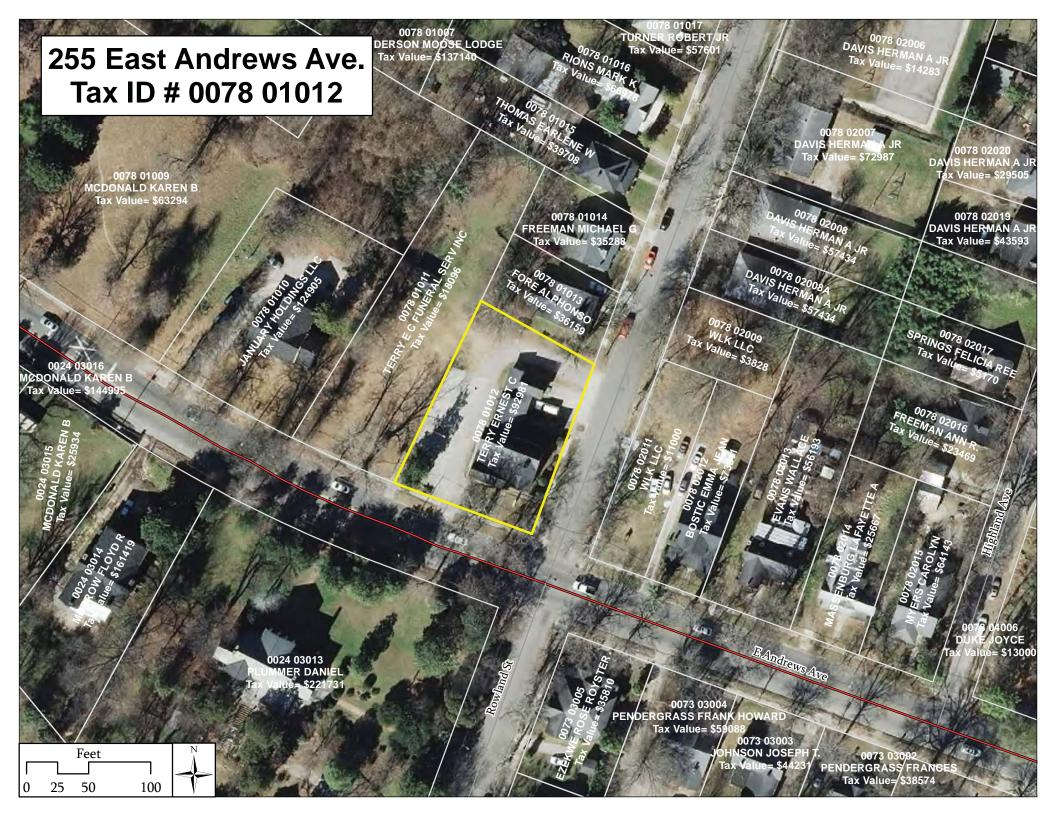
- 1. The Board of County Commissioners declares the real property described above surplus and authorizes its sale through the upset bid procedure of North Carolina General Statute §160A-269, after the City of Henderson agrees to convey their interest as well.
- 2. A notice of the proposed sale shall be published which shall describe the property and the amount of the offer and shall require any upset offer be subject to the same terms and conditions as contained therein except for the purchase price.
- 3. Any person may submit an upset bid to the Clerk to the Board of County Commissioners within 10 days after the notice of sale is published. Once a qualifying higher bid has been received, that bid will become the new offer.
- 4. If a qualifying upset bid is received, a new notice of upset bid shall be published, and shall continue to do so until a 10-day period has passed without any qualifying upset bid having been received. At that time, the amount of the final high bid shall be reported to the Board of County Commissioners.
- 5. A qualifying higher bid is one that raises the existing offer by the greater of \$750 or ten percent (10%) of the first \$1,000.00 of that offer and five percent (5%) of the remainder of the offer and is subject to the same terms and conditions of the previous bid.
- 6. A qualifying higher bid must also be accompanied by a deposit in the amount of the greater of \$750 or five percent (5%) of the bid, which may be made by cash, cashier's check

or certified funds. The County will return the deposit of any bid not accepted and will return the bid of an offer subject to upset if a qualifying higher bid is received.

- 7. The terms of the final sale are that the Board of County Commissioners must approve the final high offer before the sale is closed and the buyer must pay with certified funds or wire transfer the bid amount and any other amounts as required pursuant to the terms and conditions of the bid at the time of closing, which shall be no later than 30 days following the approval by this Board of the final bid. The real property is sold in its current condition, as is, and the County gives no warranty with respect to the usability of the real property or title. Title will be delivered at closing by **a Non Warranty Deed**, subject to exceptions for ad valorem taxes, assessments, zoning regulations, restrictive covenants, street easements, rights of others in possession and any other encumbrances of record. Buyer shall pay for preparation and recording of the Deed and revenue stamps.
- 8. The County reserves the right to withdraw the property from sale at any time before the final high bid is accepted **and the right to reject all bids at any time**.
- 9. If no qualifying upset bid is received, the Board of County Commissioners will accept or reject the bid submitted within 60 days after the close of the 10-day upset period.

This the 2<sup>nd</sup> day of March, 2015.

	Archie B. Taylor, Jr., Chairman
	Vance County Board of Commissioners
ATTEST:	
Kelly H. Grissom, Clerk to the Board	



# RESOLUTION AUTHORIZING UPSET BID PROCESS FOR SALE OF REAL PROPERTY

#### Lot 12 Lynnbank Meadows, Henderson, NC 27537

WHEREAS, Vance County owns certain real property with an address of Lot 12 Lynnbank Meadows, Henderson, North Carolina, and more particularly described by the Vance County Tax Department as Parcel Number 0460 01047; and,

**WHEREAS**, North Carolina General Statute §160A-269 permits the county to sell real property by upset bid, after receipt of an offer for the property; and,

WHEREAS, the County has received an offer to purchase the real property described herein above in the amount of \$750.00 subject to the terms and conditions as included in the submitted offer to purchase bid, submitted by *Richard D. Reitmeyer and wife Holly M. Reitmeyer*; and,

WHEREAS, *Richard D. Reitmeyer and wife Holly M. Reitmeyer* have paid the required deposit in the amount of \$750.00 with their offer.

# THEREFORE, THE VANCE COUNTY BOARD OF COMMISSIONERS RESOLVES THAT:

- 1. The Board of County Commissioners declares the real property described above surplus and authorizes its sale through the upset bid procedure of North Carolina General Statute \$160A-269.
- 2. A notice of the proposed sale shall be published which shall describe the property and the amount of the offer and shall require any upset offer be subject to the same terms and conditions as contained therein except for the purchase price.
- 3. Any person may submit an upset bid to the Clerk to the Board of County Commissioners within 10 days after the notice of sale is published. Once a qualifying higher bid has been received, that bid will become the new offer.
- 4. If a qualifying upset bid is received, a new notice of upset bid shall be published, and shall continue to do so until a 10-day period has passed without any qualifying upset bid having been received. At that time, the amount of the final high bid shall be reported to the Board of County Commissioners.
- 5. A qualifying higher bid is one that raises the existing offer by the greater of \$750 or ten percent (10%) of the first \$1,000.00 of that offer and five percent (5%) of the remainder of the offer and is subject to the same terms and conditions of the previous bid.
- 6. A qualifying higher bid must also be accompanied by a deposit in the amount of the greater of \$750 or five percent (5%) of the bid, which may be made by cash, cashier's check

or certified funds. The County will return the deposit of any bid not accepted and will return the bid of an offer subject to upset if a qualifying higher bid is received.

- 7. The terms of the final sale are that the Board of County Commissioners must approve the final high offer before the sale is closed and the buyer must pay with certified funds or wire transfer the bid amount and any other amounts as required pursuant to the terms and conditions of the bid at the time of closing, which shall be no later than 30 days following the approval by this Board of the final bid. The real property is sold in its current condition, as is, and the County gives no warranty with respect to the usability of the real property or title. Title will be delivered at closing by **a Non Warranty Deed**, subject to exceptions for ad valorem taxes, assessments, zoning regulations, restrictive covenants, street easements, rights of others in possession and any other encumbrances of record. Buyer shall pay for preparation and recording of the Deed and revenue stamps.
- 8. The County reserves the right to withdraw the property from sale at any time before the final high bid is accepted **and the right to reject all bids at any time**.
- 9. If no qualifying upset bid is received, the Board of County Commissioners will accept or reject the bid submitted within 60 days after the close of the 10-day upset period.

This the 2<sup>nd</sup> day of March, 2015.

	Archie B. Taylor, Jr., Chairman
	Vance County Board of Commissioners
ATTEST:	
Kelly Grissom, Clerk to the Board	



# County Manager's Report

# Vance County Interim County Manager's Report March 2, 2015

- **A. Mutual Assistance Policy Resolution.** Sheriff Peter White has requested that the attached Mutual Assistance Policy Resolution be renewed by the Board. It was last adopted in October 2004. The resolution allows County law enforcement to enter into a valid mutual aid agreement with other law enforcement agencies. **Recommendation: Approve Resolution.**
- **B. Farmers Market Fee-Exemption for Farm Bureau.** The Farmers Market Advisory Board met and recommended making the facility-use fee-exemption specific to Vance County Farm Bureau. Most other ag-related groups (e.g. 4-H, Beekeepers) would automatically be exempt since they are "sponsored" by Vance County Cooperative Extension. *Recommendation: Approve amendment to the Vance County Regional Farmers Market Guidelines for Use of Facility as presented.* 
  - **C. Establishment of Board Goals.** See attached.

# RESOLUTION

# by the

# **Vance County Board of Commissioners**

Adopting a Policy for Mutual Assistance with Other Law Enforcement Agencies

- **WHEREAS**, pursuant to North Carolina General Statutes 160A-288 and 90-95.2, the governing body of a city or county may adopt appropriate guidelines for the purpose of mutual assistance with other municipal and county law enforcement agencies; and
- **WHEREAS**, pursuant to said laws, the law enforcement assistance to be rendered authorizes lending officers to work temporarily with officers of the requesting agencies, including in an undercover capacity, and lending equipment and supplies; and
- WHEREAS, it is deemed to be in the best interests of the citizens of Vance County, North Carolina, to adopt a reasonable policy and guidelines whereby reciprocal law enforcement assistance can be both rendered to and obtained from other governmental jurisdictions;
- **NOW THEREFORE BE IT RESOLVED**, by the Vance County Board of Commissioners that:
  - 1. The Sheriff is hereby authorized to enter into mutual assistance arrangements with other municipal and county law enforcement agencies,
  - 2. The Sheriff is hereby authorized to permit officers of the Vance County Sheriff's Office to work temporarily with officers of the requesting agency, including in an undercover capacity; and, the Sheriff may lend such equipment and supplies to requesting agencies as he deems advisable,
  - 3. All such requests and authorizations shall be in accordance with North Carolina General Statutes 160A-288 and 90-95.2, as applicable,
  - 4. While working with a requesting agency, an officer shall have the same jurisdiction, powers, rights, privileges and immunities (including those relating to the defenses of civil actions and payment of judgement(s)) as the officers of the requesting agency in addition to those he normally

possesses; however, no immunity normally possessed by an officer may be assigned or assumed by the requesting agency nor any of its employees by means of the joint participation,

- 5. While on duty with the requesting agency, an officer shall be subject to the lawful operational commands of his superior officers in the requesting agency, but he shall for personnel and administrative purposes, remain under the control of his own agency, including for purposes of pay. An officer shall furthermore be entitled to worker's compensation and the same benefits to the extent as though he were functioning within the normal scope of his duties;
- 6. The Sheriff is hereby authorized to enter into mutual assistance agreements with other law enforcement agencies in accordance with such reasonable arrangements, terms and conditions as may be agreed upon between the respective heads of the law enforcement agencies.

Adopted this, the 2<sup>nd</sup> day of March, 2015.

	Archie B. Taylor, Jr., Chairman Vance County Board of County Commissioners
Kelly H. Grissom, Clerk	
(SEAL)	

# VANCE COUNTY REGIONAL FARMERS MARKET GUIDELINES FOR USE OF FACILITY

The primary use of this facility is that of a regional farmers market. When not being utilized for that purpose, or for events sponsored by other Vance County Government Departments, it may be licensed to outside groups for legal activities in accordance with local, state and federal laws.

The building will be licensed for use as available. A contract will be made available for all, setting forth the terms of the license to use the facility. The Vance County Regional Farmers Market building and grounds will be considered a smoke and drug free facility.

- Outside groups will be charged a license fee of \$200 for up to 4 hours, or \$400 for up to 8 hours (charge is determined by actual time in building, including set up and cleanup). Licensee will be charged \$125 per hour for exceeding the time reserved. Licensees must pay a \$250 security deposit, which will be refunded if the building/grounds are found to be clean and undamaged after use, and the terms of the agreement fulfilled.
- 2. Licensees will have access to the "vendor sales area", restrooms, and small classroom.
- 3. Licensee must provide all needed equipment for their event, including tables and chairs.
- 4. Firearms are not permitted on the premises, except when brought on for instruction in firearm safety or use.
- 5. Alcohol consumption is not permitted on the premises.
- 6. Security for any event shall be provided at the licensees expense and discretion.
- 7. Candles are prohibited, as well as all forms of fires and pyrotechnics.
- 8. The maximum occupancy for events at the facility is 150 people, or the number posted by the Fire Marshall, whichever is less.
- 9. All trash must be removed from the building and placed in the outside dumpster.
- 10. Any amplified sound, including music, speeches, etc. must conform to local ordinances, and must cease by 10 pm.
- 11. Application and full payment of fees must be received at least 30 days prior to the event.
- 12. Applicant must be at least 21 years of age and provide a copy of state issued photo ID at time of application.
- 13. The licensee may not permit or assign the use of the facility to any other person or organization.
- 14. The licensee will be responsible for any damages inside or outside the facility.
- 15. The licensee will be responsible for restoring the facility to the condition it was in when they were given use of the building.
- 16. The licensee is to have the building cleaned out at the end of the stated time rented.
- 17. Alterations to the facility (e.g. drilling, painting, nailing etc.) are strictly prohibited.
- 18. No animals or pets allowed except service animals. An exception may be made for 4-H events.
- 19. Parking at the facility is limited. Licensee is advised to notify attendees beforehand that carpooling is recommended. Parking in the lots of nearby businesses and housing complexes is prohibited, and may result in the owner's car being towed at her/his expense.
- 20. Vance County Farm Bureau is exempt from all fees associated with use of the facility.

**Established Goals.** During the Board of Commissioners goal setting session February 11, 2015 several goals were established for FY 2015-16. Following the session each commissioner ranked the goals individually. The order of the goals below represents the highest and lowest priorities as established through this process:

- 1. Improve affordability of county water by increasing the number of customers by 5% and through other means by the end of FY 2016. (Commissioner Consensus)
- 2. Dispose of vacant, county owned buildings by the end of FY2016. (Commissioner Consensus)
- 3. Reactivate discussions with the City of Henderson on management of the recreation department. (Recreation Ad-Hoc Committee)
- 4. Continue to plan for construction of a new animal shelter to replace the existing, inadequate facility within 2 years. (Commissioner Consensus)
- 5. Implement re-organization of Fire and EMS by July 1, 2015. (Commissioner Consensus)
- 6. Provide adequate funding to support Vance County Public Schools and Vance-Granville Community College to assist them with meeting or exceeding State standards in levels for student performance, program offerings, facilities, and maintenance to prepare students for 21st Century jobs or further training and education opportunities. (Commissioner Consensus)
- 7. Develop a strategic plan for the county. (Planning and Environmental Committee)
- 8. Establish and express desired economic development outcomes for EDC Board for next two years. (Planning and Environmental Committee)
- 9. Support consolidation of common services with surrounding governments. (General Government Committee)

**Recommendation:** Approve the nine goals as developed by the Board of Commissioners for FY 2015-16.

**Established Committee Priorities.** Additionally through the goal setting process, the board through consensus determined several committee priorities for FY 2015-16 as follows:

- ➤ <u>Human Resources Committee</u> Establish an employee rewards program for designing and/or implementing innovative program techniques that enhance quality and efficiency for delivery of services.
- > Human Resources Committee Establish a youth summer hire pilot program.
- ➤ General Government Committee Explore opportunities for public forums and other meetings to be held offsite.
- ➤ <u>General Government Committee</u> Support consolidation of common services with surrounding governments.
- ➤ <u>Planning and Environmental Committee</u> Establish and express desired economic development outcomes for EDC Board for next two years.
- Planning and Environmental Committee Develop a strategic plan for the county.
- Properties Committee Secure a building to store county records.
- ➤ <u>Recreation Ad-Hoc Committee</u> Reactivate discussions with the City of Henderson on management of the recreation department.
- > <u>Technology Committee</u> Explore ways to enhance the county website.
- ➤ <u>Chairman's Goal</u> Implement Annual Law Enforcement/Crime report to the board by the Sheriff, Police Chief and District Attorney.

**Recommendation:** For Your Information

Taylor	Wilder*	Garrison	Hester	Brummitt*	Brown	Wright	Average	Final Ranking	Commissioner Goals - 2015
6	1	4	2	4	5	1	3.29	2	Dispose of vacant, county owned buildings by the end of FY2016. (Commissioner Consensus)
									Improve affordability of county water by increasing the number of customers by 5% and through other means by the end of FY 2016.
4	2	1	3	1	3	3	2.43	1	(Commissioner Consensus)
									Continue to plan for construction of a new animal shelter to replace the existing, inadequate facility within 2 years. (Commissioner
5	3	9	1	5	7	2	4.57	4	Consensus)
3	4	5	7	6	1	7	4.71	5	Implement re-organization of Fire and EMS by July 1, 2015. (Commissioner Consensus)
1	5	6	6	2	2	6	4.00	3	Reactivate discussions with the City of Henderson on management of the recreation department. (Recreation Ad-Hoc Committee)
8	6	8	4	6	8	8	6.86	9	Support consolidation of common services with surrounding governments. (General Government Committee)
									Establish and express desired economic development outcomes for EDC Board for next two years. (Planning and Environmental
7	6	7	8	3	4	9	6.29	8	Committee)
									Provide adequate funding to support Vance County Public Schools and Vance-Granville Community College to assist them with
									meeting or exceeding State standards in levels for student performance, program offerings, facilities, and maintenance to prepare
9	6	2	5	6	6	4	5.43	6	students for 21st Century jobs or further training and education opportunities. (Commissioner Consensus)
2	6	3	9	6	9	5	5.71	7	Develop a strategic plan for the county. (Planning and Environmental Committee)

<sup>\*</sup> Commissioners who ranked the top 5 were given a ranking of 6 for the remaining goals

# Consent Agenda Items

Budget Transfers
Ambulance Charge-Offs
Tax Refunds and Releases
Minutes

Monthly Reports
911 Emergency Operations
Administrative Ambulance Charge-Offs
Cooperative Extension
Fire and EMS
Health Department
Human Resources
Information Technology
Planning and Development
Parks and Recreation
Social Services
Tax Office
Veterans Service

# VANCE COUNTY DEPARTMENTAL LINE-ITEM TRANSFER REQUEST 2014 - 2015 Fiscal Year

Department Name:	Animal Control	_		
Request for Funds to be Transi	ferred From:			
ACCOUNT TITLE	ACCOUNT NUMBER	AMOUNT		
Maintenance Building & Grounds	10599-500015		750.00	
TOTAL		\$	750.00	
Explanation of transfer request:	Additional funds needed for veh	icle maintenance.		
-				
D	c 175			
Request for Funds to be Transf ACCOUNT TITLE	ACCOUNT NUMBER	AMOUNT		
Maintenance Vehicles	10599-500017	THICCIT	750.00	
Wantenance venicies	10377-300017		730.00	
TOTAL		\$	750.00	
Explanation of transfer request:	See above			
Requested by:			Date	
PRESENTED: VANCE COUNTY BOARD IN MEETING OF		Reviewed by Finance Office		

# VANCE COUNTY DEPARTMENTAL LINE-ITEM TRANSFER REQUEST 2014 - 2015 Fiscal Year

Department Name:	E911	_			
Request for Funds to be Tran	sferred From:				
ACCOUNT TITLE	ACCOUNT NUMBER	AMOUN	Γ		
Departmental Supplies	71751-500033		2,000.00		
COTAT		Ф	2,000,00		
TOTAL		\$	2,000.00		
Explanation of transfer request:	Additional funds needed for cla	ss attended by Director ar	nd Asst. Directo	or for advanced training	·.
Request for Funds to be Tran		AMOLIN'	т		
ACCOUNT TITLE	ACCOUNT NUMBER	AMOUN			
Travel/Training	71751-500014		2,000.00		
TOTAL		\$	2,000.00		
Explanation of transfer request:	See above				
Requested by:			Date		
PRESENTED:		Reviewed by			
VANCE COUNTY BOARD IN MEETING OF	O OF COMMISSIONERS				

# **AMBULANCE CHARGE-OFFS**

# **DECEASED REQUIRING BOARD APPROVAL**

#### FEBRUARY 2015

<u>NAME</u>	DATE OF SERVICE	<u>AMOUNT</u>	REASON
Robert D. Brown	02/22/2006 & 10/04/2011	618.71	No estate listing
Christopher N. Clopton	06/07/2009 & 06/01/2012	624.92	No estate listing
Deasia T. Crawford	03/18/2013	552.24	No estate listing
Richard H. Daves	03/25/2012	597.79	No estate listing
James A. Dent	12/25/2012	502.19	No estate listing
Oshie D. Jackson	07/28/2010 – 03/31/2011	544.84	No estate listing
Phillip Johnson	11/18/2011	504.13	No estate listing
Chyrise H. Kelly	05/03/2013	592.89	No estate listing
John W. Mayfield	09/20/2007	543.80	No estate listing
Calvin D. Mills	04/28/2013	561.83	No estate listing
Harold L. Reavis	05/24/2007 - 04/16/2010	523.56	No estate listing
Willie H. Richardson	10/13/2005 - 03/02/2013	566.18	No estate listing
Vincent E. Shearin	03/01/2009 - 06/28/2010	592.48	No estate listing
Gregory Welfare	10/20/2012	589.69	No estate listing
James Williams, Sr.	06/17/2006	522.00	No estate listing

MONTHLY TOTAL \$ 8,437.25 FISCAL YTD TOTAL \$ 18,208.61

# Tax Office Refund and Release Report for January 2015

Taxpayer Name	Tax Year	Real	Personal	Motor Vehicle	MV Fee	Solid Waste Fee	Reason
A Colored Strand Inc.	2004	0	436.83	0	0	0	mass abatement
Abbas Mosleh Y.	2004	0	0	66.31	0	0	mass abatement
Abbott Tammy Regina	2004	0	0	19.62	0	0	mass abatement
Abbott Timothy Wayne	2004	0	0	6.42	0	0	mass abatement
Abernathy Kimberly Aurelia	2004	0	0	25.95	0	0	mass abatement
Adkerson J. Carson heirs	2004	11.16	0	0	0	0	mass abatement
Ahmad Tayseer Mahmoud M.	2004	0	0	39.06	0	0	mass abatement
Alaniz Francisco Javier Sierr	2004	0	0	4.46	0	0	mass abatement
Alashmali Gamal Abdh	2004	0	0	41.85	0	0	mass abatement
Alexander Louise & others	2004	37.20	0	0	0	0	mass abatement
Alexander Patricia A.	2004	0	0	0	0	75.00	mass abatement
Alexander Patricia A.	2004	0	0	0	0	75.00	mass abatement
Alexander Patricia A.	2004	0	0	0	0	75.00	mass abatement
Alfaro David	2004	0	0	94.58	0	0	mass abatement
All Star Trucking Inc.	2004	0	0	103.98	0	0	mass abatement
Allanson Joshua Alexander	2004	0	0	15.62	0	0	mass abatement
Allen Kimago A.	2004	0	29.57	0	0	75.00	mass abatement
Allen Mary Jones	2004	0	0	17.09	10.00	0	mass abatement
Allen Mary Jones	2004	0	0	29.88	10.00	0	mass abatement
Allen Mary Jones	2004	0	0	79.31	10.00	0	mass abatement
Allen Mary Terry	2004	0	0	21.90	10.00	0	mass abatement
Allen Mary Terry	2004	0	0	13.30	0	0	mass abatement
Allen Sarah	2004	0	157.13	0	0	75.00	mass abatement
Allen Shelby Ayscue	2004	0	0	30.78	0	0	mass abatement
Allgood Jessica Catlett	2004	0	0	23.00	0	0	mass abatement
Almuwallad Abdullah Ahmed	2004	0	0	19.93	10.00	0	mass abatement
Alsad Abdalrahm Mohd	2004	0	0	24.09	0	0	mass abatement
Alsomairi Jennifer Lee	2004	0	0	17.30	0	0	mass abatement
Alsomairi Jennifer Lee	2004	0	0	11.16	0	0	mass abatement
Alston Carolyn Hargrove	2004	0	0	10.42	10.00	0	mass abatement
Alston Clara O.	2004	0	0	0	0	75.00	mass abatement
Alston Cynthia Annette	2004	0	0	21.74	10.00	0	mass abatement
Alston D. Bernard	2004	0	145.38	0	0	0	mass abatement
Alston Dorothy Ann	2004	0	0	31.11	10.00	0	mass abatement
Alston Gracie Bullock	2004	0	0	8.84	0	0	mass abatement
Alston James Aaron	2004	0	0	27.57	10.00	0	mass abatement
Alston Jeffrey Lamont	2004	0	0	9.58	0	0	mass abatement
Alston Jerry	2004	0	0	26.03	10.00	0	mass abatement
Alston Jr. Willie	2004	0	0	12.38	10.00	0	mass abatement
Alston Katie Diane	2004	0	0	15.62	0	0	mass abatement
Alston Mary Louise	2004	0	0	0	0	75.00	mass abatement
Alston Masonry Service	2004	0	0	1.99	10.00	73.00	mass abatement
Alvarez Daniel Martinez	2004	0	0	43.04	10.00	0	mass abatement
Alwardi Abdo A.	2004	0	0	58.06	10.00	0	mass abatement
	2004	0	0			0	
Andrews Pernett Omeri				59.91	10.00		mass abatement
Andrews Barnett Omari	2004	0	0	154.02	10.00	0	mass abatement
Andrews Barnett Omari	2004	32.55	0	41.73	10.00	0	mass abatement
Andrews Herb L.	2004	32.55	0	24.55	0	0	mass abatement
Anstead Brian Keith	2004	0	0	24.55	0	0	mass abatement
Anstead Ronnie Shearin	2004	0	0	6.23	0	0	mass abatement
Applewhite Hazelann	2004	0	0	451.22	10.00	0	mass abatement
Aquino Guillermo Leonardo	2004	0	0	25.72	10.00	0	mass abatement
Arakachi Yayoit Yoshizaki	2004	0	0	87.58	10.00	0	mass abatement

Taxpayer Name	Tax Year	Real	Personal	Motor Vehicle	MV Fee	Solid Waste Fee	Reason
Arias Karetina Martinez	2004	0	0	59.19	10.00	0	mass abatement
Arriaga-Fragoso Oscar Gregori	2004	0	0	9.21	0	0	mass abatement
Arrington Arthur	2004	0	0	96.44	0	0	mass abatement
Associates Leasing Inc.	2004	0	0	195.73	10.00	0	mass abatement
Ayscue David	2004	0	40.92	0	0	75.00	mass abatement
Ayscue Deborah B.	2004	0	76.13	0	0	150.00	mass abatement
Ayscue Deborah Ball	2004	0	0	174.56	0	0	mass abatement
Avscue Debrow Wheeler	2004	0	0	2.79	0	0	mass abatement
Ayscue James Benjamin	2004	0	0	5.90	0	0	mass abatement
Ayscue James Reuben	2004	0	0	13.71	10.00	0	mass abatement
Ayscue Kevin Thomas	2004	0	0	6.88	0	0	mass abatement
Ayscue Sharon Ellington	2004	0	0	43.09	0	0	mass abatement
Ayyad Connie Manson	2004	0	0	3.53	0	0	mass abatement
Azez Mohamed Abdu	2004	0	0	150.92	10.00	0	mass abatement
Bagby Brenda Venessa	2004	0	0	11.53	0	0	mass abatement
Bailey Haile Richardson	2004	0	0	35.49	10.00	0	mass abatement
Bailey Verlian Roger	2004	0	54.78	0	0	75.00	mass abatement
Baker Marc Howard	2004	0	0	156.71	0	0	mass abatement
Balchi Amanda Mishue	2004	0	0	28.09	0	0	mass abatement
Ball Sr. David Hampton	2004	0	0	24.09	0	0	mass abatement
Balmer Bonnie C.	2004	0	82.63	0	0	0	mass abatement
Barham Charles Robert	2004	0	0	46.35	10.00	0	mass abatement
Barrera Gabino Ramirez	2004	0	0	28.03	10.00	0	mass abatement
Baskerville Kelvin Wayne	2004	0	0	20.27	0	0	mass abatement
Baskett Ieshia Marlina	2004	0	0	34.03	10.00	0	mass abatement
Bass Kevin Allan	2004	0	0	128.71	0	0	mass abatement
Bass Kevin Allan	2004	0	0	85.37	0	0	mass abatement
Bass Kevin Allan	2004	0	0	209.25	0	0	mass abatement
Bean Felicitas Webeck	2004	0	0	30.34	10.00	0	mass abatement
Becerra Jaime Carrion	2004	0	0	26.69	0	0	mass abatement
Beecher Bobbiejo	2004	0	0	14.19	0	0	mass abatement
Bellinger Michael Anthony	2004	0	0	36.18	0	0	mass abatement
Belmares Antonio Gonzalez	2004	0	0	73.10	0	0	mass abatement
Benedict Hilda Mireya	2004	0	0	18.42	10.00	0	mass abatement
Benson Charlotte D.	2004	0	74.37	0	0	75.00	mass abatement
Bentley Deanna Grace	2004	0	0	9.67	0	0	mass abatement
Bills John Gregory	2004	0	0	8.84	0	0	mass abatement
Bishop Robert Edward	2004	0	0	163.59	0	0	mass abatement
Bishop Robert Edward	2004	0	0	87.70	0	0	mass abatement
Blt School of the Performing A	2004	0	0	28.80	10.00	0	mass abatement
Blue Riceardo	2004	0	0	181.72	10.00	0	mass abatement
Boadi Francis	2004	0	0	99.18	10.00	0	mass abatement
Boadi Francis	2004	0	0	22.33	10.00	0	mass abatement
Bobbitt Bennie heirs	2004	276.58	0	0	0	11.73	mass abatement
Bobbitt Onzaria Marcel	2004	0	0	129.71	10.00	0	mass abatement
Boger Yvonne Beverly	2004	0	0	11.44	0	0	mass abatement
Bolanos-Salazar Arturo	2004	0	0	19.94	10.00	0	mass abatement
Bollier Elizabeth Glee	2004	0	0	8.84	0	0	mass abatement
Bolton Robin Lynn	2004	0	0	15.35	0	0	mass abatement
Bowen Jr. David Wayne	2004	0	0	34.34	10.00	0	mass abatement
Bowman Carol Wiles	2004	0	0	11.90	0	0	mass abatement
Boyd Joseph Gene	2004	0	0	75.61	0	0	mass abatement
Boyd Malcom	2004	0	0	31.34	0	0	mass abatement
Boyd Melissa Gale	2004	0	0	20.37	0	0	mass abatement
Brame James A. Sr. heirs	2004	99.95	0	0	0	0	mass abatement

Taxpayer Name	Tax Year	Real	Personal	Motor Vehicle	MV Fee	Solid Waste Fee	Reason
Brame James Arthur	2004	0	0	10.78	10.00	0	mass abatement
Branch Sharonda Lenice	2004	0	0	26.94	10.00	0	mass abatement
Brandon William C.	2004	0	42.55	0	0	55.48	mass abatement
Brandum George	2004	42.69	0	0	0	0	mass abatement
Bridges Virginia Edwards	2004	0	0	98.86	0	0	mass abatement
Brown Craig Antonio	2004	0	0	10.93	10.00	0	mass abatement
Brown James Hartford	2004	0	0	12.74	0	0	mass abatement
Brown James Hartford	2004	0	0	96.53	0	0	mass abatement
Brown Robert Donell	2004	0	0	22.33	10.00	0	mass abatement
Brown Rosa E. heirs	2004	0	1,976.94	0	0	0	mass abatement
Brown Viola Hudgins	2004	0	0	47.25	0	0	mass abatement
Brown Willa J.	2004	0	42.55	0	0	55.00	mass abatement
Bryant Tamika Shenille	2004	0	0	8.74	0	0	mass abatement
Bryant Tamika Shenille	2004	0	0	15.90	0	0	mass abatement
Bryant Tamika Shenille	2004	0	0	29.95	0	0	mass abatement
Bullock Barney Lynn	2004	0	0	19.81	0	0	mass abatement
Bullock Derrick Lamont	2004	0	0	23.16	0	0	mass abatement
Bullock Gary	2004	0	63.29	0	0	75.00	mass abatement
Bullock James Junious	2004	0	0	13.86	0	0	mass abatement
Bullock Michael Leon	2004	0	0	31.11	10.00	0	mass abatement
Bullock Pamela Crudup	2004	0	0	107.03	10.00	0	mass abatement
Bullock Willie	2004	0	0	7.55	10.00	0	mass abatement
Bunch James	2004	0	0	53.57	0	0	mass abatement
Bunch Joe	2004	0	0	48.83	0	0	mass abatement
Burchette Antonia Person	2004	0	0	46.66	10.00	0	mass abatement
Burroughs Christopher Wiley	2004	0	0	6.32	0	0	mass abatement
Burton Dora Mayfield	2004	0	0	97.19	0	0	mass abatement
Burwell Elliott	2004	0	0	10.63	10.00	0	mass abatement
Burwell John Thomas	2004	0	0	80.17	0	0	mass abatement
Burwell Spotwood Edward	2004	0	0	50.50	0	0	mass abatement
Bynum Kuron Lamont	2004	0	0	4.46	0	0	mass abatement
Byrd Rubert Ellis	2004	0	0	50.22	0	0	mass abatement
Campbell Nicole	2004	0	0	43.62	0	0	mass abatement
Cantero Javier	2004	0	0	12.37	0	0	mass abatement
Canty III David	2004	0	0	162.78	10.00	0	mass abatement
Carden Jerry	2004	0	42.55	0	0	75.00	mass abatement
Cardenas Ezequiel	2004	0	0	26.58	10.00	0	mass abatement
Carliles Daisy R.	2004	0	0	20.38	0	75.00	mass abatement
Carpenter Jr. Jerry Lee	2004	0	0	205.21	0	0	mass abatement
•	2004	0	0			0	
Carpenter Lesel Carroll Tracey Shenee	2004	0	0	14.63	10.00	0	mass abatement
	2004	0	0	16.31			mass abatement
Carroll Tracey Shenee	2004	0	0	82.39	10.00	0	mass abatement
Carter Etta				140.34			mass abatement
Carter Ruben F. & Melissa H.	2004	23.25	0	0	0	0	mass abatement
Carver Eddie Kee	2004	0	0	42.50	0	0	mass abatement
Caudill Deborah Tillotson	2004	0	0	7.55	10.00	0	mass abatement
Cavazos Jesse	2004	0	0	9.58	0	0	mass abatement
Ceila Gerardo Maria	2004	0	0	107.65	0	0	mass abatement
Champion Cora Jones	2004	0	0	160.93	10.00	0	mass abatement
Champion Jr. Leamon	2004	0	0	11.48	10.00	0	mass abatement
Champion Mary Jones	2004	0	0	12.47	10.00	0	mass abatement
Chan Stephanie Elizabeth	2004	0	0	17.97	10.00	0	mass abatement
Chanchava Joel Lopez	2004	0	0	38.50	10.00	0	mass abatement
Chavez Victor Ramos	2004	0	0	18.17	10.00	0	mass abatement
Chavis Cynthia Elaine	2004	0	0	16.02	10.00	0	mass abatement

				Motor		Solid	
Taxpayer Name	Tax Year	Real	Personal	Vehicle	MV Fee	Waste Fee	Reason
Chavis Ervin	2004	0	0	31.50	0	0	mass abatement
Chavis Freddie Lee	2004	0	0	36.18	0	0	mass abatement
Chavis Rebecca Manson	2004	0	0	5.12	0	0	mass abatement
Cheek Harry Lee	2004	0	0	25.07	10.00	0	mass abatement
Cheek Robert	2004	122.39	0	0	0	75.00	mass abatement
Cheek Sophia Louise	2004	0	0	22.95	10.00	0	mass abatement
Chitty Kayla Jo	2004	0	0	28.64	0	0	mass abatement
Cisneros Julio Prieto	2004	0	0	17.71	10.00	0	mass abatement
CitiFinancial Inc.	2004	0	758.84	0	0	0	mass abatement
Clark Jackie Riggan	2004	0	0	123.85	0	0	mass abatement
Clark Jeffrey David	2004	0	0	26.18	0	0	mass abatement
Clark Jeffrey David	2004	0	0	131.32	0	0	mass abatement
Clark Karen Yarborough	2004	0	0	3.81	0	0	mass abatement
Clark Waynette Buoshea	2004	0	0	6.93	10.00	0	mass abatement
Clay Henry Lee Jr.	2004	0	38.37	0	0	75.00	mass abatement
Clifton Gregory	2004	272.77	0	0	0	75.00	mass abatement
Collier Donald Ray	2004	0	0	4.65	0	0	mass abatement
Collier Michael Scott	2004	0	0	16.55	0	0	mass abatement
Compton Delores Darlene	2004	0	0	4.95	0	0	mass abatement
Compton Jessie Lee	2004	0	0	2.79	0	0	mass abatement
Compton Jessie Lee	2004	0	0	26.69	0	0	mass abatement
Condit Debora Ann	2004	0	0	8.37	0	0	mass abatement
Condit Debora Ann	2004	0	0	13.30	0	0	mass abatement
Conn Christopher Aaron	2004	0	0	77.84	0	0	mass abatement
Cooper Anthony Thomas	2004	0	0	14.17	10.00	0	mass abatement
Cooper Darnell	2004	0	0	20.48	10.00	0	mass abatement
Copeland Glenn	2004	253.52	0	0	0	75.00	mass abatement
Cordoba Fidel	2004	0	0	26.58	10.00	0	mass abatement
Cordoba Fidel	2004	0	0	22.65	10.00	0	mass abatement
Correia Kevin Benjamin	2004	0	0	42.50	0	0	mass abatement
Cortez Valentin Osorio	2004	0	0	24.09	0	0	mass abatement
Cosme Martinez Cristobal	2004	0	0	34.41	0	0	mass abatement
Cotten Ellis Toney	2004	0	0	67.52	0	0	mass abatement
Cotten Ellis Tony	2004	0	0	30.32	0	0	mass abatement
Coughlin Heather Allen	2004	0	0	7.35	0	0	mass abatement
Cousins Earl Sylvester	2004	0	0	24.92	10.00	0	mass abatement
Cox Greg W. & Lorena	2004	23.25	0	0	0	0	mass abatement
Cox Ray	2004	0	0	89.65	0	0	mass abatement
Creative Real Estate	2004	0	770.00	0	0	0	mass abatement
Creative Real Estate	2004	0	465.00	0	0	0	mass abatement
Cross Jr. Stanley Mccoy	2004	0	0	56.98	10.00	0	mass abatement
Crosson Georgianna Woodard	2004	0	0	16.16	10.00	0	mass abatement
Crudup Angela Nicole	2004	0	0	28.74	0	0	mass abatement
Crudup Barbara Smithwick	2004	0	0	47.12	10.00	0	mass abatement
Crudup Barbara Smithwick	2004	0	0	59.19	10.00	0	mass abatement
Cruse Alice E.	2004	32.55	0	0	0	0	mass abatement
Crute Annette	2004	0	0	15.07	0	0	mass abatement
Cruz Eni Romero	2004	0	0	39.34	0	0	mass abatement
Cruz Gilberto	2004	0	0	11.44	0	0	mass abatement
Cruz Gregorio	2004	0	59.42	0	0	75.00	mass abatement
Cruz Peter Martin	2004	0	0	205.28	10.00	73.00	mass abatement
Cruz Rigoberto Moreno	2004	0	0	12.56	0	0	mass abatement
Cruz Rigoberto Moreno	2004	0	0	37.11	10.00	0	mass abatement
Cuffey Alyah Lee Sr.	2004	0	111.60	0	0	75.00	
Currin Bonnie Twisdale	2004	0	0		0	73.00	mass abatement
Currii Dollille i Wisuale	2004	U	U	24.65	U	0	mass abatement

Taxpayer Name	Tax Year	Real	Personal	Motor Vehicle	MV Fee	Solid Waste Fee	Reason
Curtis-Desouza Lashawn Cheree	2004	0	0	30.03	10.00	0	mass abatement
Dart Debra Lynn	2004	0	20.25	0	0	0	mass abatement
Davis James Thomas	2004	0	0	41.07	0	0	mass abatement
Davis Jennifer Lee	2004	0	0	75.26	0	0	mass abatement
Davis Linda Fay	2004	0	0	37.94	0	0	mass abatement
Davis Louise Henderson	2004	0	0	22.02	10.00	0	mass abatement
Davis Robert Lee	2004	0	0	20.37	0	0	mass abatement
Davis Robin Laverne	2004	0	0	18.57	10.00	0	mass abatement
Davy Tracey Ladonna	2004	0	0	16.28	0	0	mass abatement
De Lara Margarita Fernandez	2004	0	0	15.55	10.00	0	mass abatement
Dean David Mitchell	2004	0	0	10.88	0	0	mass abatement
Debnam Micheal Anthony	2004	0	0	107.65	10.00	0	mass abatement
Dement Pamela Jean	2004	0	0	45.20	0	0	mass abatement
Denise Stacy Lynn	2004	0	0	110.48	0	0	mass abatement
Deshetler David Hamilton	2004	0	0	6.51	0	0	mass abatement
Dewberry Thomas A.	2004	27.90	0	0	0	0	mass abatement
Diamante Farms LLC	2004	0	0	26.41	0	0	mass abatement
Dickerson Leslie Dean	2004	0	0	11.44	0	0	mass abatement
Dickerson Maintenance Service	2004	0	0	36.92	0	0	mass abatement
Dickerson Tasha Michelle	2004	0	0	6.51	0	0	mass abatement
Dillard Russell	2004	43.34	0	0	0	0	mass abatement
Dillard Shirley Mae	2004	0	0	4.62	10.00	0	mass abatement
Diraz Nahed Taha Mohamed	2004	0	0	5.54	0	0	mass abatement
Dorsey Robert Sherwood	2004	0	0	13.89	10.00	0	mass abatement
Douglas Vonnie Rose	2004	0	0	7.63	0	0	mass abatement
Downey Latonia Monique	2004	0	0	12.00	0	0	mass abatement
Drumgold Mary C.	2004	0	28.23	0	0	75.00	mass abatement
Duke Jr. James Lewis	2004	0	0	38.41	0	0	mass abatement
Duncan Timothy Wayne	2004	0	0	11.81	0	0	mass abatement
Duncan Wesley	2004	0	0	0	0	5.00	mass abatement
Dunston Jackie Lee	2004	0	0	26.69	0	0	mass abatement
Dunston John Beford	2004	0	0	10.16	10.00	0	mass abatement
Dupree Steve E.	2004	0	0	10.78	10.00	0	mass abatement
Durham Richard Andrew	2004	0	0	13.39	0	0	mass abatement
Eatmon Tiffany Michelle	2004	0	0	9.39	0	0	mass abatement
Edwards Anthony Garland	2004	0	0	13.09	10.00	0	mass abatement
Edwards Jr. Jack Louis	2004	0	0	9.39	0	0	mass abatement
Edwards Jr. Jack Louis	2004	0	0	39.71	0	0	mass abatement
Edwards Ronald Newcomb	2004	0	0	9.11	0	0	mass abatement
Ellington Anthony Curtis	2004	0	0	17.86	0	0	mass abatement
Ellington Anthony Curtis	2004	0	0	13.86	0	0	mass abatement
Ellis Angela Falk	2004	0	0	12.37	0	0	mass abatement
Epoulipiy Camillus Jay	2004	0	0	150.29	0	0	mass abatement
Epoulipiy Camillus Jay	2004	0	0	16.46	0	0	mass abatement
Epps Humberto Jesus	2004	0	0	85.93	10.00	0	mass abatement
Epps Robert Louis	2004	0	0	13.59	10.00	0	mass abatement
Escamilla Maria Rafaela Rodri	2004	0	0	59.19	10.00	0	mass abatement
Esteban Andres Garcia	2004	0	0	23.99	0	0	mass abatement
Estep Jennifer Lanette	2004	0	0	8.90	0	0	mass abatement
Etchegoyen Walter Douglas Pin	2004	0	0	46.51	10.00	0	mass abatement
Ethridge Christine M.	2004	0	102.30	0	0	0	mass abatement
Evans Gladys Drew	2004	0	0	12.93	0	0	mass abatement
Evans Gladys Drew	2004	0	0	12.93	0	0	mass abatement
Evans Wallace	2004	0	28.73	0	0	0	mass abatement
Everette Joan Harris	2004	0	0	16.15	0	0	mass abatement

Taxpayer Name	Tax Year	Real	Personal	Motor Vehicle	MV Fee	Solid Waste Fee	Reason
F & S Hardwood	2004	0	0	10.60	0	0	mass abatement
Facundo Juan Hernandez	2004	0	0	27.75	0	0	mass abatement
Family Home Center	2004	0	29.02	0	0	0	mass abatement
Faucette Linda Ayscue	2004	0	0	30.04	0	0	mass abatement
Fauela Monica	2004	0	0	17.48	0	0	mass abatement
Feliciano Alberto Bibiano	2004	0	0	15.44	0	0	mass abatement
Fells Marcia Ann	2004	0	0	37.88	10.00	0	mass abatement
Ferrusca Jose Garcia Guadalup	2004	0	0	40.96	10.00	0	mass abatement
Fields Lacy heirs	2004	568.42	0	0	0	75.00	mass abatement
Fields Lamarrio Sierra	2004	0	0	43.62	0	0	mass abatement
Fields Tonya Patricia	2004	0	0	25.95	0	0	mass abatement
Finch Joseph Eugene	2004	0	0	154.62	10.00	0	mass abatement
Flora Allen Randolph	2004	0	0	145.38	10.00	0	mass abatement
Flores Adrian	2004	0	0	36.46	0	0	mass abatement
Flores Guillermina Lopez	2004	0	0	13.21	0	0	mass abatement
Flores Pedro Felipe	2004	0	0	6.32	0	0	mass abatement
Flores Ruben Jeovany Avila	2004	0	0	34.88	10.00	0	mass abatement
Flowers Maxine	2004	0	0	7.25	0	0	mass abatement
Floyd Kevin Wayne	2004	0	0	9.56	0	0	mass abatement
Floyd Lawrence	2004	0	37.67	0	0	0	mass abatement
Floyd Maurice E.	2004	0	50.27	0	0	75.00	mass abatement
Ford Amy Darlene	2004	0	0	32.94	10.00	0	mass abatement
Foster Geraldean Renee	2004	0	0	41.68	10.00	0	mass abatement
Fountain Glenn Anthony	2004	0	0	54.68	0	0	mass abatement
Fowler Michael S.	2004	409.85	0	0	0	75.00	mass abatement
Fox William Keith	2004	0	0	14.42	0	0	mass abatement
Francis Dustin Ike	2004	0	0	331.75	10.00	0	mass abatement
François Arnetta Bell	2004	0	0	83.70	0	0	mass abatement
Freeman Jr. Benjamin	2004	0	0	52.27	0	0	mass abatement
Frier Richard	2004	0	0	105.18	0	0	mass abatement
Fuentes Miguel Angel Reyes	2004	0	0	33.26	10.00	0	mass abatement
Fuentes-Martinez Santiago	2004	0	0	22.95	10.00	0	mass abatement
Future Communications	2004	0	0	118.38	10.00	0	mass abatement
Gaddy Allen Bruce	2004	0	0	44.27	0	0	mass abatement
Gaddy Allen Bruce	2004	0	0	44.64	0	0	mass abatement
Galicia Gregorio Laurel	2004	0	0	19.72	0	0	mass abatement
Galindo Charro Lei Madden	2004	0	0	30.20	10.00	0	mass abatement
Galmich-S Baudel	2004	0	0	24.79	10.00	0	mass abatement
Galvan Jose Luis Tovar	2004	0	0	21.11	0	0	mass abatement
Garcia Felipe De Jesus Adan	2004	0	0	16.01	10.00	0	mass abatement
Garcia Mario Flores	2004	0	0	23.44	0	0	mass abatement
Garcia Nicholas Osorio	2004	0	0	24.74	0	0	mass abatement
Garcia-Gamez Victor	2004	0	0	12.56	0	0	mass abatement
Gay Brenda	2004	0	0	22.02	10.00	0	mass abatement
•	2004	0	0	66.87	0	0	
Gay Stewart Eugene General Motors Acceptance Corp	2004	0	0	365.72	10.00	0	mass abatement mass abatement
Gerber Ralph W.	2004	0	1,164.39	0	0	0	mass abatement
Gill Jr. Allen Edwards	2004	0	1,104.39	6.23	0	0	mass abatement
Gilland Durwood Ishmael	2004	0	0	10.04	0	0	mass abatement
Glasco Jacqueline Hines	2004	0	0	18.23	0	0	
Glasco Jacqueine Hines Glasco Jr. Delmon Brotvelt	2004	0	0	33.20	0	0	mass abatement mass abatement
Glasco Otis Nathaniel	2004	0	0	23.41	10.00	0	mass abatement
Glasco Otis Nathaniel	2004	0	0	18.57	10.00	0	mass abatement
Goericke Cody Wayne	2004	0	0	20.46	0	0	mass abatement
	2007	U	U	20.70	U	0	acatement

Taxpayer Name	Tax Year	Real	Personal	Motor Vehicle	MV Fee	Solid Waste Fee	Reason
Gonzales Frolian Martinez	2004	0	0	25.11	0	0	mass abatement
Gonzalez Victor Andres	2004	0	0	28.09	0	0	mass abatement
Gonzalez Victor Andres	2004	0	0	19.72	0	0	mass abatement
Gonzalez Victor Andres	2004	0	0	44.08	0	0	mass abatement
Gonzalez Victor Andres	2004	0	0	17.11	0	0	mass abatement
Gonzalez-Perez Jose Cesar	2004	0	0	7.26	0	0	mass abatement
Gooch James Edward	2004	0	0	16.46	10.00	0	mass abatement
Gooch James Edward	2004	0	0	9.09	10.00	0	mass abatement
Gray Mary F. heirs	2004	276.12	0	0	0	75.00	mass abatement
Green Clarence H.	2004	0	37.29	0	0	75.00	mass abatement
Green James P. Jr. Attorney	2004	0	20.02	0	0	0	mass abatement
Green Rodney McKinley	2004	0	0	4.74	0	0	mass abatement
Green Willie Russell	2004	0	0	5.30	0	0	mass abatement
Greene George Edward	2004	0	0	7.44	0	0	mass abatement
Gregory Jr. Preston	2004	0	0	18.79	10.00	0	mass abatement
Griffin Connie	2004	27.90	0	0	0	0	mass abatement
Grissom Clarence Elmore	2004	0	0	0	0	3.47	mass abatement
Grissom Michael Scott	2004	0	0	27.53	0	0	mass abatement
Grissom Sr. Michael David	2004	0	0	75.20	10.00	0	mass abatement
Gupton Donald W. Inc.	2004	61.57	0	0	0	0	mass abatement
Gupton Donald W. Inc.	2004	71.42	0	0	0	0	mass abatement
Gupton Donald W. Inc.	2004	53.57	0	0	0	0	mass abatement
Gupton Donald W. Inc.	2004	116.25	0	0	0	0	mass abatement
Gupton Harvey T. Jr.	2004	0	104.10	0	0	0	mass abatement
Hagler Derrel Wilson	2004	0	0	46.31	0	0	mass abatement
Hagler Derrel Wilson	2004	0	0	7.68	0	0	mass abatement
Hagler Derrel Wilson	2004	0	0	17.58	0	0	mass abatement
Hagler Tina Patterson	2004	0	0	14.97	0	0	mass abatement
Hall Tyrone Pernell	2004	0	0	11.81	0	0	mass abatement
Hallums Jocilan Nichol	2004	0	0	13.02	0	0	mass abatement
Hallums Jocilan Nichol	2004	0	0	25.11	0	0	mass abatement
Hallums Jocilan Nichol	2004	0	0	39.73	10.00	0	mass abatement
Hargrove Barbara E.	2004	0	55.30	0	0	75.00	mass abatement
Hargrove Barbara Ester	2004	0	0	6.79	0	0	mass abatement
Hargrove Barbara Ester	2004	0	0	8.00	0	0	mass abatement
Hargrove Barbara Ester	2004	0	0	10.42	0	0	mass abatement
Hargrove Brian Lamont	2004	0	0	9.67	0	0	
Hargrove Diane Mitchell	2004	0	0	14.63	10.00	0	mass abatement
Hargrove III William Howard	2004	0	0	14.03	0	0	mass abatement mass abatement
Hargrove James Thomas		0			0	0	
	2004	0	0	29.85	0	0	mass abatement
Hargrove James Thomas	2004	0		198.65	0		mass abatement
Hargrove Jerry P.	2004 2004	0	55.30		0	75.00	mass abatement
Hargrove Louise	1			7.63			mass abatement
Hargrove Monika Danielle	2004	0	0	10.04	0	0	mass abatement
Hargrove Sadie Burton	2004	0	0	5.30	0	0	mass abatement
Hargrove William	2004	1.69	0	15.53	0	0	mass abatement
Hargrove William C.	2004	1.68	0	12.20	10.00	0	mass abatement
Hargrove-Amer Tammy	2004	0	0	13.29	10.00	0	mass abatement
Harris Adrian Bert	2004	0	210.40	18.60	0	75.00	mass abatement
Harris Alvis Eugene Sr.	2004	0	310.49	20.57	0	75.00	mass abatement
Harris Alyson Marie	2004	0	0	29.57	0	0	mass abatement
Harris Christopher	2004	0	0	42.50	0	0	mass abatement
Harris Coy Tarrell	2004	109.03	0	20.83	0	75.00	mass abatement
Harris Eddie Lee heirs	2004	198.93	0	5.05	0	75.00	mass abatement
Harris Jr. Zollie Thomas	2004	0	0	5.95	0	0	mass abatement

Taxpayer Name	Tax Year	Real	Personal	Motor Vehicle	MV Fee	Solid Waste Fee	Reason
Harris Kathleen	2004	0	0	114.76	0	0	mass abatement
Harris Tederal Monroe	2004	0	0	16.94	10.00	0	mass abatement
Harris Vonya Lynette	2004	0	0	52.85	10.00	0	mass abatement
Harris Vonya Lynette	2004	0	0	227.86	10.00	0	mass abatement
Harrison Cindy Mae	2004	0	0	27.90	0	0	mass abatement
Harrison Patricia Eaddy	2004	0	0	18.33	10.00	0	mass abatement
Hart Kenneth Alexander	2004	0	0	8.28	0	0	mass abatement
Hatchel Penny	2004	0	27.77	0	0	75.00	mass abatement
Hatcher Ralph	2004	0	0	31.11	10.00	0	mass abatement
Hathorn Jeffrey Davisworth	2004	0	0	142.70	10.00	0	mass abatement
Hathorn Jeffrey Davisworth	2004	0	0	395.01	10.00	0	mass abatement
Hatter Jr. Leonard Edward	2004	0	0	13.67	0	0	mass abatement
Hau Mui Fong	2004	0	0	75.65	10.00	0	mass abatement
Hawkins Annie Marita	2004	0	0	40.46	0	0	mass abatement
Hawkins Betty Ruth	2004	0	0	11.53	0	0	mass abatement
Hawley Maggie C.	2004	0	0	0	0	75.00	mass abatement
Hayes Gregory Waldell	2004	0	0	23.90	0	0	mass abatement
Haywood Derrick Lamar	2004	0	0	23.34	0	0	mass abatement
Hedgepeth James Edward	2004	0	0	18.60	0	0	mass abatement
Henderson Alex White	2004	0	0	11.69	0	0	mass abatement
Henderson Anthony Lamont	2004	0	0	12.09	0	0	mass abatement
Henderson Jr. John	2004	0	0	4.65	0	0	mass abatement
Henderson Loretta	2004	0	0	0	0	75.00	mass abatement
Henderson Melvece Yvanda	2004	0	0	11.53	0	0	mass abatement
Henderson Nicolas Armond	2004	0	0	12.23	0	0	mass abatement
Henderson Vernell Jones	2004	0	0	8.93	0	0	mass abatement
Hendley Billy Sr.	2004	52.67	0	0	0	75.00	mass abatement
Henning Christopher Lee	2004	0	0	12.09	0	0	mass abatement
Hernandez Bernardo Rodriguez	2004	0	0	36.46	0	0	mass abatement
Hernandez Cabino	2004	0	0	8.93	0	0	mass abatement
Hernandez Eleno Guadarrama	2004	0	0	24.31	10.00	0	mass abatement
Hernandez Eleno Guadarrama	2004	0	0	38.51	10.00	0	mass abatement
Hernandez Jose Juan Hernandez	2004	0	0	26.18	10.00	0	mass abatement
Hernandez Julio C.	2004	0	0	25.67	0	0	mass abatement
Hernandez Julio Silva	2004	0	0	16.48	10.00	0	mass abatement
Hernandez Manuel	2004	0	0	43.79	10.00	0	mass abatement
Hernandez Modesto Vargas	2004	0	0	10.97	0	0	mass abatement
Herrera Jose Guadalupe Uscang	2004	0	0	9.02	0	0	mass abatement
Herrera Jose Guadalupe Uscang	2004	0	0	29.67	0	0	mass abatement
Hester Gabriel Antonio	2004	0	0	9.82	10.00	0	mass abatement
Hester Jr. Ralph Thomas	2004	0	0	2.79	0	0	mass abatement
Hewitt Hesron Luke	2004	0	0	60.68	10.00	0	mass abatement
Hicks Freddie	2004	0	85.12	0	0	75.00	mass abatement
Hicks Kacey	2004	0	0	59.91	10.00	0	mass abatement
Hicks Rose A.	2004	0	0	0	0	75.00	mass abatement
Hill Darrell Judson	2004	0	0	11.86	10.00	0	mass abatement
Hilliard Larry Dornall	2004	0	0	82.18	0	0	mass abatement
Hilliard Larry Dornall	2004	0	0	13.39	0	0	mass abatement
Hilliard Robert Thornton	2004	0	0	2.79	0	0	mass abatement
Hines Maggie Coleman	2004	0	0	0	0	50.85	mass abatement
Hinton Johnnie Mae	2004	0	0	0	0	75.00	mass abatement
Holden Cornell	2004	0	0	6.60	0	0	mass abatement
Holden Rosa Belle P.	2004	0	58.78	0	0	75.00	mass abatement
Holder Jr. Leroy John	2004	0	0	29.57	0	0	mass abatement
		Ţ	,				

Taxpayer Name	Tax Year	Real	Personal	Motor Vehicle	MV Fee	Solid Waste Fee	Reason
Holston Kevin	2004	0	79.75	0	0	75.00	mass abatement
Homeboys Housing Center Inc.	2004	0	371.68	0	0	0	mass abatement
Horton Will Vester	2004	0	0	139.22	0	0	mass abatement
Houston Clifford Darnell	2004	0	0	29.29	10.00	0	mass abatement
Howard L.T. Jr. heirs	2004	8.16	0	0	0	0	mass abatement
Howard Melvin Torre	2004	0	0	11.25	0	0	mass abatement
Howard Melvin Torre	2004	0	0	10.97	0	0	mass abatement
Howard-Fritz Joyce Ann	2004	0	0	55.59	0	0	mass abatement
Howerton Carlston S. Sr.	2004	23.25	0	0	0	0	mass abatement
Hudson James	2004	0	0	17.39	0	0	mass abatement
Hudson James	2004	0	0	93.37	0	0	mass abatement
Huff Jason Brian	2004	0	0	54.68	0	0	mass abatement
Humphries Steve R.	2004	0	289.04	0	0	75.00	mass abatement
Hunt George Lee	2004	0	0	164.93	10.00	0	mass abatement
Hunter Adinnia	2004	0	0	41.66	0	0	mass abatement
Hurtado Chavez Juan Jose	2004	0	0	25.20	0	0	mass abatement
Immosquyen T. O.D.P.A.	2004	0	19.56	0	0	0	mass abatement
Isidro Aldo Calderon	2004	0	0	104.63	0	0	mass abatement
Isidro Aldo Calderon	2004	0	0	88.63	0	0	mass abatement
Ivey Karen Hale	2004	0	0	26.60	0	0	mass abatement
J H Construction LLC	2004	0	0	92.44	0	0	mass abatement
Jackson Enterprises Inc.	2004	0	0	138.75	10.00	0	mass abatement
Jackson Geniva Coghill	2004	0	0	4.70	0	0	mass abatement
Jackson Gwendolyn Darlene	2004	0	0	51.34	0	0	mass abatement
Jackson Julian Timothy	2004	0	0	7.81	0	0	mass abatement
Jackson Sherry Clark	2004	0	0	55.71	0	0	mass abatement
Jackson Tonya Michelle	2004	0	0	37.11	0	0	mass abatement
Jacobs Mildred J.	2004	0	57.47	0	0	75.00	mass abatement
Jacone Sanquino Tinoco	2004	0	0	41.89	10.00	73.00	mass abatement
James James Darin	2004	0	0	28.92	0	0	mass abatement
James Mobile Home Service	2004	0	0	28.14	0	0	mass abatement
James Mobile Home Service	2004	0	0	49.01	0	0	mass abatement
Jarrell Jr. William Malcolm	2004	0	0	10.79	0	0	
	2004	0	0	0	0	75.00	mass abatement
Jefferson Amelia	2004	0	37.29	0	0	75.00	mass abatement mass abatement
Jeffreys Danny  Jiggetts Michael	2004	0	0	66.44	10.00	73.00	mass abatement
Jimenez Rogelio Arias	2004		0		0		
		0		18.79		0	mass abatement
Jimenez Roman Franco	2004		0	37.60	10.00	0	mass abatement
Jimenez Roman Franco	2004	0	0	23.25	10.00	0	mass abatement
Johnson Cynthia West	2004	0	50.27	13.86	0	75.00	mass abatement
Johnson Darnice	2004	0	50.27	22.80	10.00	75.00	mass abatement
Johnson Jr. Harkigh	2004	0	0	22.80	10.00	0	mass abatement
Johnson Jr. Hezkiah	2004	0	0	6.51	0	75.00	mass abatement
Johnson Ulysses	2004	0	0	10.25	0	75.00	mass abatement
Johnston Elizabeth Elaine	2004	0	0	19.25	0	0	mass abatement
Jones Charita Antoinette	2004	0	10.56	29.20	0	0	mass abatement
Jones Earnestine	2004	0	19.56	0	0	0	mass abatement
Jones Ernest	2004	0	0	33.98	10.00	0	mass abatement
Jones Felicia Marie	2004	0	0	18.69	0	0	mass abatement
Jones Franklin Eugene	2004	0	0	23.25	0	0	mass abatement
Jones James Clemon	2004	0	0	78.07	10.00	0	mass abatement
Jones James Clemon	2004	0	0	365.72	10.00	0	mass abatement
Jones Jean Collins	2004	0	0	23.99	0	0	mass abatement
Jones Jennette B.	2004	0	41.02	0	0	75.00	mass abatement
Jones Keith Alfonso	2004	0	0	12.83	0	0	mass abatement

Jones Kevin Demill Jones Lisa Michele Jones Mary D. Jones Michael Joseph Jones Priscilla Sneed Jones Robert Roscoe Jones Stephen Lynn Jones Stephen Lynn Jones Stephen Lynn Jorge Esteban Bernabe Journigan Jewel Juachin Beatriz Rodriguez Juarez Gumercindo Galvan Juarez-Reyes Orlando Juliano Anthony Harry Kearney Dorothy Kearney Elizabeth Overby Kearney John A. Kearney John Anthony Kearney Jr. James Thomas Kearney Jr. John Henry Kearney Willie Keaton Gary Edwin Kelly Jamilah Taheera Kenneth Twana Rhodezia King Joseph S. King Latasha Dionne King Ritchie Hamilton Kirby Michelle Lee Knapp Ronald R. & Shirley A. Kuehl Julie Ann	2004 2004 2004 2004 2004 2004 2004 2004 2004 2004 2004 2004 2004 2004 2004 2004 2004	0 0 0 0 0 0 0 0 0 0 0	0 0 42.55 0 0 0 0 0 0 0	38.19 14.94 0 14.32 17.78 12.46 176.98 30.32 53.76 59.29	10.00 10.00 0 0 0 0 0 0	0 0 67.09 0 0 0 0	mass abatement
Jones Mary D. Jones Michael Joseph Jones Priscilla Sneed Jones Robert Roscoe Jones Stephen Lynn Jones Stephen Lynn Jones Stephen Lynn Jorge Esteban Bernabe Journigan Jewel Juachin Beatriz Rodriguez Juarez Gumercindo Galvan Juarez-Reyes Orlando Juliano Anthony Harry Kearney Dorothy Kearney Elizabeth Overby Kearney John A. Kearney John Anthony Kearney Jr. James Thomas Kearney Jr. John Henry Kearney Willie Keaton Gary Edwin Kelly Jamilah Taheera Kenneth Twana Rhodezia King Joseph S. King Latasha Dionne King Ritchie Hamilton Kirby Michelle Lee Knapp Ronald R. & Shirley A. Kuehl Julie Ann	2004 2004 2004 2004 2004 2004 2004 2004	0 0 0 0 0 0 0 0 0	42.55 0 0 0 0 0 0 0 0	0 14.32 17.78 12.46 176.98 30.32 53.76 59.29	0 0 0 0 0 0	67.09 0 0 0 0	mass abatement mass abatement mass abatement mass abatement mass abatement
Jones Michael Joseph Jones Priscilla Sneed Jones Robert Roscoe Jones Stephen Lynn Jones Stephen Lynn Jorge Esteban Bernabe Jorge Esteban Bernabe Jurnigan Jewel Juachin Beatriz Rodriguez Juarez Gumercindo Galvan Juarez-Reyes Orlando Juliano Anthony Harry Kearney Dorothy Kearney Elizabeth Overby Kearney John A. Kearney Jr. James Thomas Kearney Jr. John Henry Kearney Willie Keaton Gary Edwin Kelly Jamilah Taheera Kenneth Twana Rhodezia King Joseph S. King Latasha Dionne King Ritchie Hamilton Kirby Michelle Lee Knapp Ronald R. & Shirley A. Kuehl Julie Ann	2004 2004 2004 2004 2004 2004 2004 2004	0 0 0 0 0 0 0 0 0	0 0 0 0 0 0 0	14.32 17.78 12.46 176.98 30.32 53.76 59.29	0 0 0 0 0	0 0 0 0	mass abatement mass abatement mass abatement mass abatement
Jones Priscilla Sneed Jones Robert Roscoe Jones Stephen Lynn Jones Stephen Lynn Jorge Esteban Bernabe Jorge Esteban Bernabe Journigan Jewel Juachin Beatriz Rodriguez Juarez Gumercindo Galvan Juarez-Reyes Orlando Juliano Anthony Harry Kearney Dorothy Kearney Elizabeth Overby Kearney John A. Kearney John Anthony Kearney Jr. James Thomas Kearney Jr. John Henry Kearney Willie Keaton Gary Edwin Kelly Jamilah Taheera Kenneth Twana Rhodezia King Joseph S. King Latasha Dionne King Ritchie Hamilton Kirby Michelle Lee Knapp Ronald R. & Shirley A. Kuehl Julie Ann	2004 2004 2004 2004 2004 2004 2004 2004	0 0 0 0 0 0 0 0	0 0 0 0 0 0	17.78 12.46 176.98 30.32 53.76 59.29	0 0 0 0 10.00	0 0 0	mass abatement mass abatement mass abatement
Jones Robert Roscoe Jones Stephen Lynn Jones Stephen Lynn Jorge Esteban Bernabe Jorge Esteban Bernabe Journigan Jewel Juachin Beatriz Rodriguez Juarez Gumercindo Galvan Juarez-Reyes Orlando Juliano Anthony Harry Kearney Dorothy Kearney Elizabeth Overby Kearney John A. Kearney John Anthony Kearney Jr. James Thomas Kearney Jr. James Thomas Kearney Willie Keaton Gary Edwin Kelly Jamilah Taheera Kenneth Twana Rhodezia King Joseph S. King Latasha Dionne King Ritchie Hamilton Kirby Michelle Lee Knapp Ronald R. & Shirley A. Kuehl Julie Ann	2004 2004 2004 2004 2004 2004 2004 2004	0 0 0 0 0 0 0	0 0 0 0 0	12.46 176.98 30.32 53.76 59.29	0 0 0 10.00	0 0	mass abatement mass abatement
Jones Stephen Lynn Jones Stephen Lynn Jorge Esteban Bernabe Jorge Esteban Bernabe Journigan Jewel Juachin Beatriz Rodriguez Juarez Gumercindo Galvan Juarez-Reyes Orlando Juliano Anthony Harry Kearney Dorothy Kearney Elizabeth Overby Kearney John A. Kearney John Anthony Kearney Jr. James Thomas Kearney Jr. John Henry Kearney Willie Keaton Gary Edwin Kelly Jamilah Taheera Kenneth Twana Rhodezia King Joseph S. King Latasha Dionne King Ritchie Hamilton Kirby Michelle Lee Knapp Ronald R. & Shirley A. Kuehl Julie Ann	2004 2004 2004 2004 2004 2004 2004 2004	0 0 0 0 0 0	0 0 0 0	176.98 30.32 53.76 59.29	0 0 10.00	0	mass abatement
Jones Stephen Lynn Jorge Esteban Bernabe Jorge Esteban Bernabe Journigan Jewel Juachin Beatriz Rodriguez Juarez Gumercindo Galvan Juarez-Reyes Orlando Juliano Anthony Harry Kearney Dorothy Kearney Elizabeth Overby Kearney John A. Kearney John Anthony Kearney Jr. James Thomas Kearney Jr. James Thomas Kearney Willie Keaton Gary Edwin Kelly Jamilah Taheera Kenneth Twana Rhodezia King Joseph S. King Latasha Dionne King Ritchie Hamilton Kirby Michelle Lee Knapp Ronald R. & Shirley A. Kuehl Julie Ann	2004 2004 2004 2004 2004 2004 2004 2004	0 0 0 0 0	0 0 0 0	30.32 53.76 59.29	0 10.00	0	
Jorge Esteban Bernabe  Jorge Esteban Bernabe  Journigan Jewel  Juachin Beatriz Rodriguez  Juarez Gumercindo Galvan  Juarez-Reyes Orlando  Juliano Anthony Harry  Kearney Dorothy  Kearney Elizabeth Overby  Kearney John A.  Kearney John Anthony  Kearney Jr. James Thomas  Kearney Jr. John Henry  Kearney Willie  Keaton Gary Edwin  Kelly Jamilah Taheera  Kenneth Twana Rhodezia  King Joseph S.  King Latasha Dionne  King Ritchie Hamilton  Kirby Michelle Lee  Knapp Ronald R. & Shirley A.  Kuehl Julie Ann	2004 2004 2004 2004 2004 2004 2004 2004	0 0 0 0	0 0 0	53.76 59.29	10.00		mass abatement
Jorge Esteban Bernabe Journigan Jewel Juachin Beatriz Rodriguez Juarez Gumercindo Galvan Juarez-Reyes Orlando Juliano Anthony Harry Kearney Dorothy Kearney Elizabeth Overby Kearney John A. Kearney John Anthony Kearney Jr. James Thomas Kearney Jr. John Henry Kearney Willie Keaton Gary Edwin Kelly Jamilah Taheera Kenneth Twana Rhodezia King Joseph S. King Latasha Dionne King Ritchie Hamilton Kirby Michelle Lee Knapp Ronald R. & Shirley A. Kuehl Julie Ann	2004 2004 2004 2004 2004 2004 2004 2004	0 0 0	0	59.29		0	
Journigan Jewel  Juachin Beatriz Rodriguez  Juarez Gumercindo Galvan  Juarez-Reyes Orlando  Juliano Anthony Harry  Kearney Dorothy  Kearney Elizabeth Overby  Kearney John A.  Kearney John Anthony  Kearney Jr. James Thomas  Kearney Jr. John Henry  Kearney Willie  Keaton Gary Edwin  Kelly Jamilah Taheera  Kenneth Twana Rhodezia  King Joseph S.  King Latasha Dionne  King Ritchie Hamilton  Kirby Michelle Lee  Knapp Ronald R. & Shirley A.  Kuehl Julie Ann	2004 2004 2004 2004 2004 2004 2004	0 0	0		40.00	9	mass abatement
Juachin Beatriz Rodriguez  Juarez Gumercindo Galvan  Juarez-Reyes Orlando  Juliano Anthony Harry  Kearney Dorothy  Kearney Elizabeth Overby  Kearney John A.  Kearney John Anthony  Kearney Jr. James Thomas  Kearney Jr. John Henry  Kearney Willie  Keaton Gary Edwin  Kelly Jamilah Taheera  Kenneth Twana Rhodezia  King Joseph S.  King Latasha Dionne  King Ritchie Hamilton  Kirby Michelle Lee  Knapp Ronald R. & Shirley A.  Kuehl Julie Ann	2004 2004 2004 2004 2004 2004	0			10.00	0	mass abatement
Juarez Gumercindo Galvan  Juarez-Reyes Orlando  Juliano Anthony Harry  Kearney Dorothy  Kearney Elizabeth Overby  Kearney John A.  Kearney John Anthony  Kearney Jr. James Thomas  Kearney Jr. John Henry  Kearney Willie  Keaton Gary Edwin  Kelly Jamilah Taheera  Kenneth Twana Rhodezia  King Joseph S.  King Latasha Dionne  King Ritchie Hamilton  Kirby Michelle Lee  Knapp Ronald R. & Shirley A.  Kuehl Julie Ann	2004 2004 2004 2004 2004	0	0	0	0	75.00	mass abatement
Juarez-Reyes Orlando Juliano Anthony Harry Kearney Dorothy Kearney Elizabeth Overby Kearney John A. Kearney John Anthony Kearney Jr. James Thomas Kearney Jr. John Henry Kearney Willie Keaton Gary Edwin Kelly Jamilah Taheera Kenneth Twana Rhodezia King Joseph S. King Latasha Dionne King Ritchie Hamilton Kirby Michelle Lee Knapp Ronald R. & Shirley A. Kuehl Julie Ann	2004 2004 2004 2004			22.23	0	0	mass abatement
Juliano Anthony Harry Kearney Dorothy Kearney Elizabeth Overby Kearney John A. Kearney John Anthony Kearney Jr. James Thomas Kearney Jr. John Henry Kearney Willie Keaton Gary Edwin Kelly Jamilah Taheera Kenneth Twana Rhodezia King Joseph S. King Latasha Dionne King Ritchie Hamilton Kirby Michelle Lee Knapp Ronald R. & Shirley A. Kuehl Julie Ann	2004 2004 2004	0	0	45.89	10.00	0	mass abatement
Kearney Dorothy Kearney Elizabeth Overby Kearney John A. Kearney John Anthony Kearney Jr. James Thomas Kearney Jr. John Henry Kearney Willie Keaton Gary Edwin Kelly Jamilah Taheera Kenneth Twana Rhodezia King Joseph S. King Latasha Dionne King Ritchie Hamilton Kirby Michelle Lee Knapp Ronald R. & Shirley A. Kuehl Julie Ann	2004 2004		25.57	0	0	75.00	mass abatement
Kearney Elizabeth Overby Kearney John A. Kearney John Anthony Kearney Jr. James Thomas Kearney Jr. John Henry Kearney Willie Keaton Gary Edwin Kelly Jamilah Taheera Kenneth Twana Rhodezia King Joseph S. King Latasha Dionne King Ritchie Hamilton Kirby Michelle Lee Knapp Ronald R. & Shirley A. Kuehl Julie Ann	2004	0	0	223.48	10.00	0	mass abatement
Kearney Elizabeth Overby Kearney John A. Kearney John Anthony Kearney Jr. James Thomas Kearney Jr. John Henry Kearney Willie Keaton Gary Edwin Kelly Jamilah Taheera Kenneth Twana Rhodezia King Joseph S. King Latasha Dionne King Ritchie Hamilton Kirby Michelle Lee Knapp Ronald R. & Shirley A. Kuehl Julie Ann		0	0	129.55	0	0	mass abatement
Kearney John A.  Kearney John Anthony  Kearney Jr. James Thomas  Kearney Jr. John Henry  Kearney Willie  Keaton Gary Edwin  Kelly Jamilah Taheera  Kenneth Twana Rhodezia  King Joseph S.  King Latasha Dionne  King Ritchie Hamilton  Kirby Michelle Lee  Knapp Ronald R. & Shirley A.  Kuehl Julie Ann		0	0	12.18	0	0	mass abatement
Kearney John Anthony Kearney Jr. James Thomas Kearney Jr. John Henry Kearney Willie Keaton Gary Edwin Kelly Jamilah Taheera Kenneth Twana Rhodezia King Joseph S. King Latasha Dionne King Ritchie Hamilton Kirby Michelle Lee Knapp Ronald R. & Shirley A. Kuehl Julie Ann		276.40	0	0	0	75.00	mass abatement
Kearney Jr. John Henry Kearney Willie Keaton Gary Edwin Kelly Jamilah Taheera Kenneth Twana Rhodezia King Joseph S. King Latasha Dionne King Ritchie Hamilton Kirby Michelle Lee Knapp Ronald R. & Shirley A. Kuehl Julie Ann	2004	0	0	10.23	0	0	mass abatement
Kearney Jr. John Henry Kearney Willie Keaton Gary Edwin Kelly Jamilah Taheera Kenneth Twana Rhodezia King Joseph S. King Latasha Dionne King Ritchie Hamilton Kirby Michelle Lee Knapp Ronald R. & Shirley A. Kuehl Julie Ann	2004	0	0	3.07	0	0	mass abatement
Keaton Gary Edwin Kelly Jamilah Taheera Kenneth Twana Rhodezia King Joseph S. King Latasha Dionne King Ritchie Hamilton Kirby Michelle Lee Knapp Ronald R. & Shirley A. Kuehl Julie Ann	2004	0	0	8.80	0	0	mass abatement
Keaton Gary Edwin Kelly Jamilah Taheera Kenneth Twana Rhodezia King Joseph S. King Latasha Dionne King Ritchie Hamilton Kirby Michelle Lee Knapp Ronald R. & Shirley A. Kuehl Julie Ann	2004	0	0	8.37	0	0	mass abatement
Kelly Jamilah Taheera Kenneth Twana Rhodezia King Joseph S. King Latasha Dionne King Ritchie Hamilton Kirby Michelle Lee Knapp Ronald R. & Shirley A. Kuehl Julie Ann	2004	0	0	32.64	0	0	mass abatement
Kenneth Twana Rhodezia King Joseph S. King Latasha Dionne King Ritchie Hamilton Kirby Michelle Lee Knapp Ronald R. & Shirley A. Kuehl Julie Ann	2004	0	0	44.08	0	0	mass abatement
King Joseph S.  King Latasha Dionne  King Ritchie Hamilton  Kirby Michelle Lee  Knapp Ronald R. & Shirley A.  Kuehl Julie Ann	2004	0	0	32.49	10.00	0	mass abatement
King Latasha Dionne King Ritchie Hamilton Kirby Michelle Lee Knapp Ronald R. & Shirley A. Kuehl Julie Ann	2004	684.07	0	0	0	0	mass abatement
King Ritchie Hamilton Kirby Michelle Lee Knapp Ronald R. & Shirley A. Kuehl Julie Ann	2004	0	0	5.58	0	0	mass abatement
Kirby Michelle Lee Knapp Ronald R. & Shirley A. Kuehl Julie Ann	2004	0	0	39.73	10.00	0	mass abatement
Knapp Ronald R. & Shirley A. Kuehl Julie Ann	2004	0	0	29.57	0	0	mass abatement
Kuehl Julie Ann	2004	23.25	0	0	0	0	mass abatement
	2004	0	0	26.60	0	0	mass abatement
Labov Frank Reves	2004	0	0	13.36	5.78	0	mass abatement
Lamere Renee Rochelle	2004	0	0	30.04	0	0	mass abatement
Langley Ronnie W.	2004	386.60	0	0	0	75.00	mass abatement
Langston Brian Thomas	2004	0	0	12.18	0	75.00	mass abatement
Laprade Vergil Lee	2004	0	0	55.71	0	0	mass abatement
Lassiter Dena Thompson	2004	0	0	16.74	0	0	mass abatement
Lassiter Franklin Vincent	2004	0	0	38.41	0	0	mass abatement
Lassiter Franklin Vincent	2004	0	0	24.55	0	0	mass abatement
Ledlow III Edward Chalmus	2004	0	0	92.54	0	0	mass abatement
Lemay Betty Clara	2004	0	29.57	92.34	0	75.00	mass abatement
	2004	0	0	113.30	10.00	75.00	mass abatement
Lemay Pamela Lemus Reyes Virginia	2004	0	0	28.46	0	0	mass abatement
·	2004	0	0		0	0	
Lennon Jerome				74.96			mass abatement
Lewis Annie Perry	2004	0	0	26.88	10.00	0	mass abatement
Little Stanlay	2004	0	0	12.63	10.00	0	mass abatement
Little Stanley	2004	0	0	21.38	0.69	0	mass abatement
Livengood Rodney Dean	2004	0	0	54.41	10.00	0	mass abatement
Lopez Rafael De La Paz	2004	0	0	65.45	10.00	0	mass abatement
Lopez Roberto Medardo Niz  Lopez Simon Arias	2004 2004	0	0	23.10 74.96	10.00	0	mass abatement
Lovato-Aguilar Cristian Issac		0	0	12.56	0	0	mass abatement
Lowry Angelo Jermaine	7(107)	0	0	19.25	0	0	mass abatement
Lowry III Charlie Pleasant	2004	0	0	9.30	0	0	mass abatement
Lowry III Charlie Pleasant  Lowus Sebastian Eduardo	2004 2004 2004	U	0	6.14	0	0	mass abatement

				Motor		Solid	
Taxpayer Name	Tax Year	Real	Personal	Vehicle	MV Fee	Waste Fee	Reason
Luna Leonel Antonio	2004	0	0	23.41	10.00	0	mass abatement
Lyons Stanford Demoris	2004	0	0	9.66	10.00	0	mass abatement
Lyons Teresa Victoria	2004	0	0	20.79	10.00	0	mass abatement
Magbie William Henry	2004	0	0	128.71	0	0	mass abatement
Maldonado Angel Manuel	2004	0	0	169.55	10.00	0	mass abatement
Maldonado Sonia Rosales	2004	0	0	20.17	10.00	0	mass abatement
Malloy David Ivan	2004	0	0	154.38	0	0	mass abatement
Mandell Ryan Michael	2004	0	0	7.07	0	0	mass abatement
Maner Doris	2004	27.90	0	0	0	0	mass abatement
Maple Joe Lewis	2004	0	0	9.66	10.00	0	mass abatement
Marchena Manuel Villa	2004	0	0	122.76	10.00	0	mass abatement
Marchena Manuel Villa	2004	0	0	74.75	10.00	0	mass abatement
Marrow Alice & Vandergriftj	2004	0	20.02	0	0	0	mass abatement
Marrow Erica Blalock	2004	0	0	8.00	0	0	mass abatement
Marshall Plummer Edward	2004	0	0	38.50	10.00	0	mass abatement
Martin Gonzalez Seferino Mart	2004	0	0	23.56	10.00	0	mass abatement
Martin Marsha Ann	2004	0	0	4.65	0	0	mass abatement
Martinez Humberto Cruz	2004	0	0	20.83	0	0	mass abatement
Martinez Paco	2004	0	0	58.83	10.00	0	mass abatement
Martinez-Millian Enrique	2004	0	0	22.04	0	0	mass abatement
Martinez-Millian Enrique	2004	0	0	85.93	0	0	mass abatement
*		0	0		0	0	
Mason Royce Phillippe	2004	0		18.41			mass abatement
Massenburg Christopher Marcus	2004		0	20.79	10.00	0	mass abatement
Massenburg Christopher Marcus	2004	0	0	65.45	10.00	0	mass abatement
Massenburg David Clinton	2004	0	0	5.95	0	0	mass abatement
Massenburg David Clinton	2004	0	0	18.14	0	0	mass abatement
Massenburg David Clinton	2004	0	0	6.42	0	0	mass abatement
Matlock Carmel Juanita	2004	0	0	16.28	0	0	mass abatement
Matthews Justin Brad	2004	0	0	4.65	0	0	mass abatement
May Alvin Eugene	2004	0	0	140.31	0	0	mass abatement
May Gregory Allen	2004	0	0	26.97	0	0	mass abatement
Mayfield Gary Evane	2004	0	0	21.95	0	0	mass abatement
Mayo David	2004	0	0	8.62	10.00	0	mass abatement
McCann Tamara Roberson	2004	0	0	114.20	0	0	mass abatement
McCauley Mildred Barton	2004	0	0	65.19	0	0	mass abatement
McFaddin James Roosevelt	2004	0	0	77.62	10.00	0	mass abatement
McFalls Dennis James	2004	0	0	42.32	0	0	mass abatement
McGeorge Darby Quine	2004	0	0	9.11	0	0	mass abatement
McGillicuddy & Company Inc.	2004	0	0	24.33	0	0	mass abatement
McGillicuddy & Company Inc.	2004	0	0	15.55	10.00	0	mass abatement
McGillicuddy And Company Inc.	2004	0	0	12.78	10.00	0	mass abatement
McGlauflin William Harward	2004	0	0	8.56	0	0	mass abatement
McKnight Deborah Lyons	2004	0	0	61.16	10.00	0	mass abatement
McKnight Deborah Lyons	2004	0	0	125.05	10.00	0	mass abatement
McKnight Liticia Michelle	2004	0	0	219.40	10.00	0	mass abatement
McKnight Nathaniel Junious	2004	0	0	21.41	10.00	0	mass abatement
McKnight Nathaniel Junious		0	0		10.00	0	
	2004	0	0	21.25	10.00		mass abatement
McMillion Jennifer Dawn	2004			35.81		0	mass abatement
McMillion Todd Allen	2004	0	0	131.04	0	0	mass abatement
McNeill Esther R. heirs	2004	42.41	0	0	0	0	mass abatement
Mederos Juan Carlos Paredes	2004	0	0	21.44	10.00	0	mass abatement
Mederos Juan Carlos Paredes	2004	0	0	35.64	10.00	0	mass abatement
Mederos Juan Carlos Paredes	2004	0	0	48.82	10.00	0	mass abatement
Mederos Juan Carlos Paredes	2004	0	0	16.94	10.00	0	mass abatement
Medlin Peggy Elaine Neal	2004	0	0	32.03	10.00	0	mass abatement

Taxpayer Name	Tax Year	Real	Personal	Motor Vehicle	MV Fee	Solid Waste Fee	Reason
Medlin Thomas Arnold	2004	0	0	16.65	0	0	mass abatement
Medlin Timothy Watkins	2004	0	0	19.81	0	0	mass abatement
Mendez Miguel Antonio	2004	0	0	40.36	0	0	mass abatement
Mendoza-Gregorio Gumaro	2004	0	0	24.61	10.00	0	mass abatement
Midkiff Michael Scott	2004	0	0	234.70	10.00	0	mass abatement
Milagro Domingo M.	2004	0	0	25.39	0	0	mass abatement
Milagro Domingo Morales	2004	0	0	6.32	0	0	mass abatement
Milagro Domingo Morales	2004	0	0	38.04	10.00	0	mass abatement
Milagro Domingo Morales	2004	0	0	15.25	0	0	mass abatement
Milagro Domingo Morales	2004	0	0	22.79	0	0	mass abatement
Miles Maurice Lamont	2004	0	0	99.05	0	0	mass abatement
Miles Maurice Lamont	2004	0	0	79.70	0	0	mass abatement
Miles Maurice Lamont	2004	0	0	151.68	0	0	mass abatement
Miles Maurice Lamont	2004	0	0	123.50	0	0	mass abatement
Miller James Lee	2004	0	0	172.59	10.00	0	mass abatement
Miller Roscoe	2004	0	0	49.53	0	0	mass abatement
Mills Benny Wayne	2004	0	0	45.99	0	0	mass abatement
Miranda Pedro Solorzano	2004	0	0	23.90	0	0	mass abatement
Mireles Silverio	2004	0	0	76.54	10.00	0	mass abatement
Modesto Moises Domingo	2004	0	0	19.44	0	0	mass abatement
Molloy Mary Kevin	2004	23.25	0	0	0	0	mass abatement
Montiel Rivera Miguel Angel	2004	0	0	11.93	10.00	0	mass abatement
Montiel Rivera Miguel Angel	2004	0	0	28.95	10.00	0	mass abatement
Moore Garry Brendell	2004	0	0	70.07	10.00	0	mass abatement
Morales Alducin Jorge Luis	2004	0	0	32.34	10.00	0	mass abatement
Morales Alducin Jorge Luis	2004	0	0	19.03	10.00	0	mass abatement
Morales Alducin Jorge Luis	2004	0	0	56.67	10.00	0	mass abatement
Morales Edgar Reyes	2004	0	0	20.69	10.00	0	mass abatement
Morales Jose	2004	0	0	38.96	10.00	0	mass abatement
Morales Rafael Gonzalez	2004	0	0	34.78	0	0	mass abatement
Morales Rafael Gonzalez	2004	0	0	49.20	0	0	mass abatement
Moreno Noe Nieves	2004	0	0	52.73	0	0	mass abatement
Moreno Ruben Saturnino	2004	0	0	64.68	10.00	0	mass abatement
Moreno Ruben Saturnino	2004	0	0	46.96	10.00	0	mass abatement
Moreno Ruben Saturnino	2004	0	0	69.30	10.00	0	mass abatement
Moreno Ruben Saturnino	2004	0	0	12.17	10.00	0	mass abatement
Moreno Sara Ovando	2004	0	0	22.02	0	0	mass abatement
Morris Kenneth	2004	0	0	300.76	0	0	mass abatement
Morris Kenneth Ray	2004	0	0	167.03	0	0	mass abatement
Morris William S.	2004	0	0	135.59	0	0	mass abatement
Moses Jr. James Edward	2004	0	0	13.76	0	0	mass abatement
Mosley Timothy Lemont	2004	0	0	26.51	0	0	mass abatement
Moss Alma Smith	2004	0	0	15.90	0	0	mass abatement
Moss James Henry	2004	0	0	9.02	0	0	mass abatement
Muffler Express	2004	0	0	28.95	10.00	0	mass abatement
Muffler Express Inc.	2004	0	0	318.76	10.00	0	mass abatement
Murray Timothy Wayne	2004	0	0	2.79	0	0	mass abatement
Myrick Rebeca	2004	0	0	117.37	0	0	mass abatement
Nance Ruth Macon	2004	0	0	97.23	0	0	mass abatement
Neals Dorothy Lee	2004	0	0	58.53	0	0	mass abatement
Nelson Tonia Katrice	2004	0	0	44.20	10.00	0	mass abatement
Newcomb Jaye Bradley	2004	0	0	101.95	10.00	0	mass abatement
Newell Mattie S.	2004	0	478.86	0	0	75.00	mass abatement
Newman Richard Dale	2004	0	0	6.32	0	0	mass abatement
Nile Carl Milton	2004	0	0	13.30	0	0	mass abatement

Taxpayer Name	Tax Year	Real	Personal	Motor Vehicle	MV Fee	Solid Waste Fee	Reason
Niniz Juana Gembe	2004	0	0	10.42	10.00	0	mass abatement
Norwood Faye Fuller	2004	0	0	10.23	0	0	mass abatement
Norwood Laura Jean	2004	0	0	109.46	0	0	mass abatement
Norwood Roy J.	2004	11.31	0	0	0	0	mass abatement
Nutbush Creek Restorations	2004	0	0	21.11	0	0	mass abatement
Oberbauer Jackie	2004	0	33.85	0	0	0	mass abatement
Obery Pamela Denise	2004	0	0	22.02	10.00	0	mass abatement
Ocampo Humberto Abarca	2004	0	0	50.89	10.00	0	mass abatement
Ochoa Millan Hugo	2004	0	0	32.36	0	0	mass abatement
Ortegon Martin	2004	0	0	32.36	0	0	mass abatement
Ortiz Juan Martinez	2004	0	0	54.05	10.00	0	mass abatement
Ortiz Juan Martinez	2004	0	0	100.56	10.00	0	mass abatement
Owens Ulysses	2004	0	0	0	0	75.00	mass abatement
Owsiany John G.	2004	0	0	2.79	0	0	mass abatement
Padgett Leamond	2004	0	0	173.17	0	0	mass abatement
Page Terry W.	2004	0	23.34	0	0	75.00	mass abatement
Palacios Roberto	2004	0	0	140.29	10.00	0	mass abatement
Palmer Faydrea Denise	2004	0	0	40.92	10.00	0	mass abatement
Palmer Faydrea Denise	2004	0	0	38.50	10.00	0	mass abatement
Parham Fredrick	2004	0	0	8.00	0	0	mass abatement
Parham Fredrick	2004	0	0	10.97	0	0	mass abatement
Parham Fredrick	2004	0	0	17.58	0	0	mass abatement
Parker Kevin Lamont	2004	0	0	143.22	0	0	mass abatement
Parker Leon Hayes	2004	0	0	7.24	10.00	0	mass abatement
Parker Ronald Coleman	2004	0	0	61.19	0	0	mass abatement
Parks Barney Lee	2004	0	0	25.26	10.00	0	mass abatement
Parks Barney Lee	2004	0	0	20.84	10.00	0	mass abatement
Parks Larry Jackson	2004	0	0	0	0	75.00	mass abatement
Parra Lopez Jose Juan	2004	0	0	58.06	10.00	73.00	mass abatement
Patterson Linda Edwards	2004	0	0	22.18	10.00	0	mass abatement
Patton Jr. Jesse Calvin	2004	0	0	6.04	10.00	0	mass abatement
Patton Kenneth Cecil	2004	0	0	9.39	0	0	
	2004	0	0	5.02	0	0	mass abatement
Paulson Bradley Scott							mass abatement
Payne Robert Gregory	2004	0	0	17.02	0	0	mass abatement
Peace Kenneth	2004	0	42.55	15.62	0	68.62	mass abatement
Pendergrass Tametha Faucette	2004		0	15.62	0	0	mass abatement
Perdue Sharon A.	2004	31.71	0	0	0	0	mass abatement
Perez Abiran	2004	0	0	83.16	10.00	0	mass abatement
Perez Abiran	2004	0	0	145.68	10.00	0	mass abatement
Perkinson Norton Lee	2004	0	0	11.53	0	0	mass abatement
Perkinson Willie Taylor	2004	0	0	9.67	0	0	mass abatement
Perkinson Willie Taylor	2004	0	0	69.10	0	0	mass abatement
Perkinson Willie Taylor	2004	0	0	69.10	0	0	mass abatement
Perkinson Willie Taylor	2004	0	0	26.32	0	0	mass abatement
Perry Classie Perry	2004	0	0	167.96	0	0	mass abatement
Perry Delvon Donnell	2004	0	0	17.56	10.00	0	mass abatement
Perry Jr. Willie Larkins	2004	0	0	130.85	0	0	mass abatement
Perry Paulette Brown	2004	0	0	7.72	0	0	mass abatement
Perry Rose Plummer	2004	0	0	47.24	0	0	mass abatement
Perry Rose Plummer	2004	0	0	64.64	0	0	mass abatement
Perry Stella T.	2004	0	39.86	0	0	30.34	mass abatement
Perry Terresa Kearney	2004	0	0	3.26	0	0	mass abatement
Perry William Vincent	2004	0	0	28.27	0	0	mass abatement
Pettaway Farrah Ann	2004	0	0	31.99	0	0	mass abatement
Pettaway Jr. Albert	2004	0	0	4.00	0	0	mass abatement

Taxpayer Name	Tax Year	Real	Personal	Motor Vehicle	MV Fee	Solid Waste Fee	Reason
Pineda Martin Edgardo Alberto	2004	0	0	12.92	0	0	mass abatement
Piper Kristen Danelle	2004	0	0	12.32	10.00	0	mass abatement
Plummer Lewis Faulkner	2004	0	0	12.01	10.00	0	mass abatement
Ponce Jose Guadalupe Cervante	2004	0	0	6.42	0	0	mass abatement
Powell Jerry L.	2004	0	122.35	0	0	75.00	mass abatement
Powell Michael Rodney	2004	370.23	0	0	0	75.00	mass abatement
Powell Tyrone Douglas	2004	0	0	58.37	10.00	0	mass abatement
Powell Tyrone Douglas	2004	0	0	275.51	10.00	0	mass abatement
Powell Victoria Maria	2004	0	0	62.67	10.00	0	mass abatement
Powell Victoria Maria	2004	0	0	23.53	0	0	mass abatement
Prather Raye Stainback	2004	0	0	20.09	0	0	mass abatement
Price Elroy	2004	0	0	4.91	0	0	mass abatement
Quarles William	2004	0	0	14.63	10.00	0	mass abatement
Quinn Bertha Louise	2004	0	0	9.21	0	0	mass abatement
Ragland Alice Gill	2004	0	0	44.20	10.00	0	mass abatement
Ragland Christopher Jerome	2004	0	0	11.63	0	0	mass abatement
Ragland Vivian Renee	2004	0	0	13.86	10.00	0	mass abatement
Rainey Mary Denise	2004	0	0	47.12	10.00	0	mass abatement
Ramey Jenaya Sophia	2004	0	0	162.63	10.00	0	mass abatement
Ramirez Rolando Sanchez	2004	0	0	26.95	10.00	0	mass abatement
Ramirez-Ramirez Miguel Octavi	2004	0	0	31.34	0	0	mass abatement
Ramos Ruben Gonzalez	2004	0	0	5.49	0	0	mass abatement
Ramos Ruben Gonzalez	2004	0	0	44.18	0	0	mass abatement
Ramsey Charles R.	2004	938.75	0	0	0	0	mass abatement
Randall Mark Charles	2004	0	0	20.74	0	0	mass abatement
Rathbone Lee Eric	2004	0	0	142.48	0	0	mass abatement
RDS Corporation T/A CMC	2004	0	12.94	0	0	0	mass abatement
Reavis Larry Peete	2004	0	0	2.79	0	0	mass abatement
Redden Keith Jabeys	2004	0	0	21.95	0	0	mass abatement
Redden Keith Jabeys	2004	0	0	15.16	0	0	mass abatement
Reid Seleather Udinna	2004	0	0	49.76	0	0	mass abatement
Renner Lester H.	2004	0	0	118.20	0	0	mass abatement
Reyes Auturo Ortiz	2004	0	0	34.80	10.00	0	mass abatement
Reves-Jaine Edmundo	2004	0	0	12.78	10.00	0	mass abatement
Reynolds John Carson	2004	0	0	55.99	0	0	mass abatement
Rhodes James Sheldon	2004	0	0	24.65	0	0	mass abatement
Richardson Bernard Joseph	2004	0	0	11.81	0	0	mass abatement
Riggan Mattie	2004	203.13	0	0	0	68.83	mass abatement
Riggan Michael Scott	2004	0	0	10.93	10.00	0	mass abatement
Ritzie Rita Verlene	2004	0	0	17.71	10.00	0	mass abatement
Rivera Diaz Jose Manuel	2004	0	0	25.95	0	0	mass abatement
Rivera Onorato Pena	2004	0	0	46.51	10.00	0	mass abatement
Rivera Rogelio Munoz	2004	0	0	30.20	10.00	0	mass abatement
Roach III John W.	2004	0	0	144.15	0	0	
	†						mass abatement
Roberson Lauren Magan	2004	0	0	111.69	0	0	mass abatement
Roberson Bricaille Down	2004	0	0	51.34	0	0	mass abatement
Roberto Corred F. Ir	2004	0	0	14.79	0		mass abatement
Roberts Conrad F. Jr.	2004	0	0	10.18	10.00	75.00	mass abatement
Roberts Quincey Jamar	2004	0	0	19.18	10.00	0	mass abatement
Roberts Timothy Wayne  Pobertson Dalton Kenneth	2004	0	0	75.80	10.00	0	mass abatement
Robertson Dalton Kenneth	2004			26.69	10.00	0	mass abatement
Robets Ricky T.	2004	0	0	4.62	10.00	0	mass abatement
Roblero Samuel Ortiz	2004	0	0	42.50	10.00	0	mass abatement
Robles Jonathan Rivera	2004	0	0	39.26	10.00	0	mass abatement
Rochelle Christopher & Paula	2004	23.25	0	0	0	0	mass abatement

				Motor		Solid	
Taxpayer Name	Tax Year	Real	Personal	Vehicle	MV Fee	Waste Fee	Reason
Rockwell Rocky	2004	0	0	69.01	10.00	0	mass abatement
Rodrigues Vedison Timbo	2004	0	0	30.80	10.00	0	mass abatement
Rodriguez Alfonso Tejeda	2004	0	0	19.48	10.00	0	mass abatement
Rodriguez Artemio Martinez	2004	0	0	49.10	0	0	mass abatement
Rodriguez Juan Olmos	2004	0	0	19.03	10.00	0	mass abatement
Rodriguez Julio Cesar Salazar	2004	0	0	8.00	0	0	mass abatement
Rodriquez Artemio Martinez	2004	0	0	20.65	0	0	mass abatement
Rogers Donna Henderson	2004	0	0	77.00	0	0	mass abatement
Rogers Donna Henderson	2004	0	0	119.41	0	0	mass abatement
Rogers George Sr.	2004	124.53	0	0	0	0	mass abatement
Rollinson Anthony Wayne	2004	0	0	112.34	0	0	mass abatement
Rooks Shirley A.	2004	23.25	0	0	0	0	mass abatement
Rosenbloom Jonas	2004	0	0	143.84	10.00	0	mass abatement
Ross Mary Hunt	2004	0	0	6.42	0	0	mass abatement
Royster John heirs	2004	65.60	0	0	0	0	mass abatement
Royster Joseph Nathaniel	2004	0	0	239.79	10.00	0	mass abatement
Royster Mary Frances	2004	0	0	11.24	10.00	0	mass abatement
Rubio Juan Ruiz	2004	0	0	6.51	0	0	mass abatement
Rubio Oralia Ponce	2004	0	0	21.71	10.00	0	mass abatement
Rudd Hattie Seaward	2004	0	0	14.42	0	0	mass abatement
Ruiz James Alfredo Kremser	2004	0	0	43.43	0	0	mass abatement
Ruiz Luis Fernando	2004	0	0	8.65	0	0	mass abatement
Russell John Henry	2004	0	0	15.25	10.00	0	mass abatement
Russell Richard Carol	2004	0	0	62.10	6.30	0	mass abatement
Russell Tina L.	2004	0	0	51.15	0.50	0	mass abatement
Rutherford Robert L.	2004	23.25	0	0	0	0	mass abatement
Ryan Michael J.	2004	37.67	0	0	0	0	mass abatement
Saiz Fidencio Verdinez	2004	0	0	17.52	10.00	0	mass abatement
Salazar Felipe Bolanos	2004	0	0	26.04	10.00	0	mass abatement
Salazar Vazquez Eleazar	2004	0	0	31.72	10.00	0	mass abatement
Sales Fatimah Maytisha	2004	0	0	16.16	10.00	0	mass abatement
Sales Fatimah Maytisha	2004	0	0	7.55	10.00	0	mass abatement
Salinas Francisco Reves	2004	0	0	38.81	10.00	0	mass abatement
		0	0		10.00	0	mass abatement
Salmon Harold Sanchez Hector Manuel Alicea	2004	0		5.24			mass abatement
	2004	0	0	20.17	10.00	0	
Sanchez Hector Manuel Alicea	2004			8.28	0	0	mass abatement
Sanchez Hector Manuel Alicea	2004	0	0	22.23	0	0	mass abatement
Sanchez Herminio Vasquez	2004	0	0	13.74	10.00	0	mass abatement
Sanchez Israel Robles	2004	0	0	33.98	10.00	0	mass abatement
Sanchez Israel Robles	2004	0	0	19.40	10.00	0	mass abatement
Sanchez Jose Antonio Santos	2004	0	0	13.71	10.00	0	mass abatement
Sanders Gladys Johnson	2004	0	0	135.45	10.00	0	mass abatement
Santiago German Mora	2004	0	0	103.18	10.00	0	mass abatement
Santiago Jesus Ramos	2004	0	0	32.44	0	0	mass abatement
Santiago Marilu	2004	0	0	17.48	0	0	mass abatement
Santillan Jr. Federico	2004	0	0	36.65	10.00	0	mass abatement
Santos Mario Hernandez	2004	0	0	51.94	10.00	0	mass abatement
Santos Saul Vasconcelos	2004	0	0	34.43	10.00	0	mass abatement
Sawyer George Russell	2004	0	0	532.07	10.00	0	mass abatement
Scipio Yolanda Renee	2004	0	0	55.12	10.00	0	mass abatement
Scipio Yolanda Renee	2004	0	0	28.84	10.00	0	mass abatement
Scipio Yolanda Renee	2004	0	0	193.12	10.00	0	mass abatement
Scott Fletcher heirs	2004	37.39	0	0	0	0	mass abatement
Scott Jr. Donald Micheal	2004	0	0	118.85	0	0	mass abatement
Scraps Is Us	2004	0	0	210.49	10.00	0	mass abatement

Taxpayer Name	Tax Year	Real	Personal	Motor Vehicle	MV Fee	Solid Waste Fee	Reason
Serafin Fernando Tellez	2004	0	0	52.98	10.00	0	mass abatement
Serafin Fernando Tellez	2004	0	0	17.82	10.00	0	mass abatement
Shamblin Cory Dane	2004	0	0	37.39	0	0	mass abatement
Shearin Denise Duke	2004	0	0	9.55	10.00	0	mass abatement
Shearin Susie	2004	0	106.89	0	0	0	mass abatement
Shenise William Joseph	2004	0	0	36.27	0	0	mass abatement
Sheppard Dwayne Freddrick	2004	0	0	119.41	0	0	mass abatement
Sherman Robert William	2004	0	0	6.42	0	0	mass abatement
Shives Tracy Allen	2004	0	0	21.02	0	0	mass abatement
Short Eddie Stokes	2004	0	0	58.14	10.00	0	mass abatement
Short Elton Leon	2004	0	0	6.23	0	0	mass abatement
Short Joseph Preston	2004	0	0	85.47	10.00	0	mass abatement
Short Jr. Jesse	2004	0	0	7.25	10.00	0	mass abatement
Short Jr. Jesse	2004	0	0	58.14	10.00	0	mass abatement
Silva Manuel	2004	0	0	58.31	0	0	mass abatement
Small Rhonda Ann	2004	0	0	72.69	10.00	0	mass abatement
Smiley Loretta Williams	2004	0	0	4.19	0	0	mass abatement
Smith Charles Henry	2004	0	0	22.13	0	0	mass abatement
Smith Charlie A.	2004	0	55.30	0	0	75.00	mass abatement
Smith Charlie A.	2004	0	60.32	0	0	75.00	mass abatement
Smith Charlie A.	2004	0	63.59	0	0	75.00	mass abatement
Smith Charlie A.	2004	0	63.56	0	0	75.00	mass abatement
Smith Charlie A.	2004	0	68.10	0	0	75.00	mass abatement
Smith Emma Jean	2004	0	0	56.67	10.00	0	mass abatement
Smith Feilicia Marie	2004	0	0	7.35	0	0	mass abatement
Smith Felica Marie	2004	0	0	8.46	0	0	mass abatement
Smith Marlon Avon	2004	0	0	13.95	0	0	mass abatement
Smith Tina Delores	2004	0	0	16.02	10.00	0	mass abatement
Sneed Kinte	2004	0	0	22.97	0	0	mass abatement
Sneed Ruth	2004	0	0	179.58	0	0	mass abatement
Solomon Charlotte Alston	2004	0	0	11.53	0	0	mass abatement
Southerland M. A. Children	2004	18.63	0	0	0	0	mass abatement
Southerland Rosa	2004	17.56	0	0	0	0	mass abatement
Stainback Shirley	2004	0	65.34	0	0	75.00	mass abatement
Stancil Kenneth Mack	2004	0	29.57	0	0	14.11	mass abatement
Stanfield Mary Ann Jefferson	2004	0	0	15.25	0	0	mass abatement
Steed Connie Stainback	2004	0	0	45.48	0	0	mass abatement
Steed Connie Stainback	2004	0	0	40.55	0	0	mass abatement
Steed Pauline	2004	0	24.95	0	0	0	mass abatement
Steele Carla Waller	2004	0	0	10.60	0	0	mass abatement
Steele Carla Waller	2004	0	0	72.91	0	0	mass abatement
Stevenson Betty Flowers	2004	0	0	7.72	0	0	mass abatement
Stevenson Nellie Robinson	2004	0	0	82.21	0	0	mass abatement
	1	0	0		0	0	
Stewart Audrey Elean	2004			23.99		_	mass abatement
Stewart David	2004	0	103.88	20.05	0	75.00	mass abatement
Stokes April Boyd	2004	0	0	29.95	0	0	mass abatement
Strickland Nancy Jane	2004	0	0	6.60	0	0	mass abatement
Stull Bruce	2004	0	0	202.18	0	0	mass abatement
Sturdivant Jonathan	2004	0	0	12.18	0	0	mass abatement
Sumner Jason Grant	2004	0	0	14.69	0	0	mass abatement
T & S Masonary	2004	0	0	20.93	0	0	mass abatement
Taborn Crystal Ann	2004	0	0	11.16	0	0	mass abatement
Talley Samuel	2004	0	0	4.65	0	0	mass abatement
Tant Abnar	2004	0	0	10.32	0	0	mass abatement
Tant Jennifer Dawn	2004	0	0	15.44	0	0	mass abatement

Taxpayer Name	Tax Year	Real	Personal	Motor Vehicle	MV Fee	Solid Waste Fee	Reason
Tant Peggy Inez	2004	0	0	16.26	0	0	mass abatement
Tate Allen D. & Majoria	2004	31.25	0	0	0	0	mass abatement
Taylor Joan Stallings	2004	0	0	29.26	10.00	0	mass abatement
Taylor John U. Jr.	2004	13.95	0	0	0	75.00	mass abatement
Taylor Sandy Johnson	2004	0	0	13.02	0	0	mass abatement
Taylor Sharena Ann	2004	0	0	24.94	0	0	mass abatement
Taylor Yonay Vania	2004	0	0	28.46	0	0	mass abatement
Terry Alzada D.	2004	0	72.35	0	0	65.17	mass abatement
Terry Barbara Ann	2004	0	0	10.42	0	0	mass abatement
Terry Cecelia Ann	2004	0	0	14.42	0	0	mass abatement
Terry E C Funeral Serv Inc.	2004	3,300.00	0	0	0	0	foreclosure
Terry E C Funeral Serv Inc.	2004	231.43	0	0	0	0	foreclosure
Terry Estelle heirs	2004	0	43.85	0	0	75.00	mass abatement
Terry Marie	2004	0	0	19.25	10.00	0	mass abatement
Terry May Lizzie Taylor	2004	0	0	30.80	10.00	0	mass abatement
Terry Shirley Denise	2004	0	0	18.04	0	0	mass abatement
The Furniture Place	2004	0	0	13.95	0	0	mass abatement
Thomas Arnold	2004	421.48	0	0	0	75.00	mass abatement
Thomas Chris	2004	0	179.73	0	0	75.00	mass abatement
Thomas Lawrence & Yvonne	2004	23.25	0	0	0	0	mass abatement
Thompson Angela Jones	2004	0	0	52.36	10.00	0	mass abatement
Thompson Esther Ausborn	2004	0	0	153.45	0	0	mass abatement
Thorpe Brenda Benita	2004	0	0	18.14	0	0	mass abatement
Thorpe Derick Lamar	2004	0	0	58.96	0	0	mass abatement
Thorpe Tracy Tarrell	2004	0	0	39.89	10.00	0	mass abatement
Tingen Sandy Leigh	2004	0	0	38.69	0	0	mass abatement
Tomas J. Jesus Garcia	2004	0	0	36.19	10.00	0	mass abatement
Tomas Sanchez Fidel	2004	0	0	42.20	10.00	0	mass abatement
Torain Nathaniel M. & Janie	2004	23.25	0	0	0	0	mass abatement
Torres Francisco Olmos	2004	0	0	12.56	0	0	mass abatement
Torres Martin	2004	0	0	55.75	10.00	0	mass abatement
Torres Martin	2004	0	0	19.34	0	0	mass abatement
Torres Martin	2004	0	0	17.02	0	0	mass abatement
Torres Othon Rodriguez	2004	0	0	123.66	10.00	0	mass abatement
Tovar-Galvan Jose Luis	2004	0	0	35.53	0	0	mass abatement
Trammell Katherine Abbott	2004	0	0	54.41	0	0	mass abatement
Tri-County Paint Company	2004	0	0	7.16	0	0	mass abatement
Tuck Amie Eleanor	2004	0	0	19.53	0	0	mass abatement
Turner Darian Jermaine	2004	0	0	19.78	10.00	0	mass abatement
Turrentine Robert Earl	2004	0	0	20.93	0	0	mass abatement
Unique Transportation	2004	0	0	12.09	0	0	mass abatement
Unique Transportation	2004	0	0	9.30	0	0	mass abatement
Urps Dianne Glover	2004	0	0	17.86	10.00	0	mass abatement
Urps Dianne Glover	2004	0	0	12.01	10.00	0	mass abatement
Vann John Fitzgerald	2004	0	0	44.08	0	0	mass abatement
Vann John Fitzgerald  Vargas Jesus Gonzalez	2004	0	0	6.42	0	0	
Vargas Jesus Gonzalez  Vasconcelos Ruben Cruz	2004	0	0	19.72	0	0	mass abatement mass abatement
Vasconcelos Ruben Cruz	2004	0	0	51.90	10.00	0	mass abatement
Vasconcelos Ruben Cruz	2004	0	0	109.65	10.00	0	mass abatement
Vasconcelos Ruben Cruz	2004	0	0	55.75	10.00	0	
Vasconceios Ruben Cruz  Vasnani Chandra Khemchand	2004	0	0	144.96	10.00	0	mass abatement mass abatement
Vasques Teresa Perez	2004	0	0	25.67	0	0	mass abatement
Vaughan Anthony Kelly	2004	0	0	35.06	0	0	mass abatement
	2001	3			J	0	
Vaughan Anthony Kelly	2004	0	0	22.04	0	0	mass abatement

Taxpayer Name	Tax Year	Real	Personal	Motor Vehicle	MV Fee	Solid Waste Fee	Reason
Vaughan Jr. Anthony Kelly	2004	0	0	113.18	0	0	mass abatement
Vazquez Jr. Ismael Rivera	2004	0	0	97.94	10.00	0	mass abatement
Vazquez Miguel Martinez	2004	0	0	27.16	0	0	mass abatement
Vazquez-Castillo Maria Guadal	2004	0	0	14.35	10.00	0	mass abatement
Velasco Fortunate Vicente	2004	0	0	8.28	0	0	mass abatement
Velazquez Luna Gabriel	2004	0	0	23.81	0	0	mass abatement
Velazquez-Elias Miguel Angel	2004	0	0	26.12	10.00	0	mass abatement
Veneble Rodney Mcdonald	2004	0	0	9.30	0	0	mass abatement
Vickers Eunice B heirs	2004	40.92	0	0	0	0	mass abatement
Vidal Primitivo Martinez	2004	0	0	17.56	10.00	0	mass abatement
Villanueva Juan Antonio	2004	0	0	39.34	0	0	mass abatement
Vinson Antonia Dewitt	2004	0	0	31.34	0	0	mass abatement
Vito Joseph Thomas	2004	0	0	207.48	0	0	mass abatement
Waddle James G Jr.	2004	0	37.29	0	0	61.89	mass abatement
Walker Bruce Earl	2004	0	112.30	0	0	75.00	mass abatement
Walker John Edward	2004	0	0	37.39	0	0	mass abatement
Ward III James Fedie	2004	0	0	64.68	10.00	0	mass abatement
Warren Janet Marie	2004	0	0	9.09	10.00	0	mass abatement
Warren Julia	2004	0	0	150.10	0	0	mass abatement
Warren Ronald Keith	2004	0	0	16.02	10.00	0	mass abatement
Watkins Anna Maria	2004	0	0	10.60	0	0	mass abatement
Watkins Nathaniel	2004	0	0	137.37	10.00	0	mass abatement
Watson Anthony Maurice	2004	0	0	27.62	0	0	mass abatement
Watson Anthony Maurice	2004	0	0	109.55	0	0	mass abatement
Watts Sara Minor	2004	0	0	14.79	0	0	mass abatement
Webb Jason Carmicheal	2004	0	0	33.98	0	0	mass abatement
West Gregory Wayne	2004	0	0	5.77	0	0	mass abatement
Wheatley Russell Dwayne	2004	0	0	16.55	0	0	mass abatement
Wheatley Russell Dwayne	2004	0	0	4.65	0	0	mass abatement
White Bethel Irene	2004	0	0	10.79	0	0	mass abatement
White Lynn Roxana	2004	0	0	209.59	10.00	0	mass abatement
White Margaret Katherine	2004	0	0	14.04	10.00	0	mass abatement
Whitfield Hassell & Louise heir	2004	27.90	0	0	0	0	mass abatement
Whitmore Sr. Vernon Nash	2004	0	0	80.82	0	0	mass abatement
Wiesner Gregory George	2004	0	0	40.64	0	0	mass abatement
Wiggins Dennis Wayne	2004	0	42.55	0	0	75.00	mass abatement
Wilkins Pamela Jean	2004	0	55.24	0	0	75.00	mass abatement
Willand Mark Aaron	2004	0	0	24.27	0	0	mass abatement
Williams Alonzo Junius	2004	0	0	17.71	10.00	0	mass abatement
Williams Alonzo Junius	2004	0	0	20.39	10.00	0	mass abatement
Williams Alonzo Junius	2004	0	0	31.88	10.00	0	mass abatement
Williams Anthony Lamont	2004	0	0	47.80	0	0	mass abatement
Williams Anthony Miracal	2004	0	0	25.26	10.00	0	mass abatement
Williams Brenda Kay	2004	0	0	2.79	0	0	mass abatement
Williams Colandra	2004	0	183.02	0	0	75.00	mass abatement
Williams Colandra Tamekia	2004	0	0	104.63	0	0	mass abatement
Williams Colandra Tamekia	2004	0	0	83.98	0	0	mass abatement
Williams Derylvon	2004	199.58	0	0	0	150.00	mass abatement
Williams Derylvon	2004	478.79	0	0	0	0	mass abatement
Williams Derylvon	2004	413.03	0	0	0	0	mass abatement
Williams Derylvon	2004	143.50	0	0	0	0	mass abatement
Williams Edith Williams	2004	0	0	5.12	0	0	mass abatement
Williams Eugene	2004	0	0	31.71	0	0	mass abatement
Williams Funeral Home Corp	2004	0	0	113.85	10.00	0	mass abatement
	2004	0	0	33.73	10.00	0	mass abatement

Williams Joyce Brown         2004         0         0         8.32         1000         0         mass abatement           Williams Lillie Richards         2094         0         0         2.35         0         0         mass abatement           Williams Lillie Richards         2004         0         0         184.82         1000         0         mass abatement           Williams Lillie Richards         2004         0         0         15.10         1000         0         mass abatement           Williams Rolande Amhony         2004         0         25.25         0         0         75.00         mass abatement           Williams Poulete C         2004         0         107.43         0         0         75.00         mass abatement           Williams Power Lee         2004         0         0         0         75.00         mass abatement           Williams Robert Lee         2004         0         0         2.79         0         0         mass abatement           Williams Robert Lee         2004         0         0         1.02         0         0         mass abatement           Williams Collegate         2004         0         0         160.09         100.00 </th <th>Taxpayer Name</th> <th>Tax Year</th> <th>Real</th> <th>Personal</th> <th>Motor Vehicle</th> <th>MV Fee</th> <th>Solid Waste Fee</th> <th>Reason</th>	Taxpayer Name	Tax Year	Real	Personal	Motor Vehicle	MV Fee	Solid Waste Fee	Reason
Williams Lillie Richards         2004         0         0         24.76         10.00         0         mass absterent           Williams Marcis Antwan         2004         0         0         184.82         10.00         0         mass absterent           Williams Michael Anthony         2004         0         23.25         0         0         75.00         mass absterent           Williams Paulette C         2004         0         107.43         0         0         75.00         mass absterent           Williams Paulette C         2004         0         107.43         0         0         75.00         mass absterent           Williams Paulette C         2004         0         0         0         75.00         mass absterent           Williams Robert Lee         2004         0         0         2.79         0         0         mass absterent           Williams Robert Lee         2004         0         0         10.22         0         0         mass absterent           Williams Donis Maria         2004         0         0         10.00         0         mass absterent           Williams Donis Maria         2004         0         0         10.14         0         0 <td>Williams Joyce Brown</td> <td>2004</td> <td>0</td> <td>0</td> <td>8.32</td> <td>10.00</td> <td>0</td> <td>mass abatement</td>	Williams Joyce Brown	2004	0	0	8.32	10.00	0	mass abatement
Williams Lille Richards	Williams Katie Traynham	2004	0	0	7.35	0	0	mass abatement
Williams Marcus Antwum	Williams Lillie Richards	2004	0	0	24.76	10.00	0	mass abatement
Williams Michael Anthony         2004         0         23.25         0         0         75.00         mass abatement           Williams Paulete C.         2004         0         10.743         0         0         75.00         mass abatement           Williams Presley         2004         0         0         0         75.00         mass abatement           Williams Royce Isabell         2004         0         0         2.79         0         0         mass abatement           Williams Royce Isabell         2004         0         0         8.193         10.00         0         mass abatement           Williams Samuel Sylvester         2004         0         0         169.09         10.00         0         mass abatement           Williams Dania         2004         0         0         169.09         10.00         0         mass abatement           Williams Dania         2004         0         0         10.07         0         0         mass abatement           Williams Dania         2004         0         0         10.14         0         0         mass abatement           Williams Pauleta         2004         0         0         10.14         0         0 <td>Williams Lillie Richards</td> <td>2004</td> <td>0</td> <td>0</td> <td>184.82</td> <td>10.00</td> <td>0</td> <td>mass abatement</td>	Williams Lillie Richards	2004	0	0	184.82	10.00	0	mass abatement
Williams Paulette C.         2004         0         88.64         0         0         75.00         mass abatement           Williams Preslety         2004         0         107.43         0         0         75.00         mass abatement           Williams Robert Lee         2004         0         0         0         0         75.00         mass abatement           Williams Robert Lee         2004         0         0         1.02         0         0         mass abatement           Williams Samuel Sylvester         2004         0         0         1.02         0         0         mass abatement           Williams Thomas Lee         2004         0         0         169.69         10.00         0         mass abatement           Williamson James         2004         0         200-42         0         0         0         mass abatement           Wilson Doris Sprull         2004         0         0         12.46         0         0         mass abatement           Wilson Doris Sprull         2004         0         0         12.24         0         0         mass abatement           Wilson Dris Sprull         2004         0         0         15.23         0	Williams Marcus Antwan	2004	0	0	15.10	10.00	0	mass abatement
Williams Praulette C.         2004         0         107.43         0         0         75.00         mass abatement           Williams Reyes Ley         2004         0         0         0         75.00         mass abatement           Williams Royce Isabell         2004         0         0         81.93         10.00         0         mass abatement           Williams Royce Isabell         2004         0         0         10.02         0         0         mass abatement           Williams Bamuel Sylvester         2004         0         0         169.09         10.00         0         mass abatement           Williams Donald Wayne         2004         0         0         10.07         0         0         mass abatement           Williamson Donald Wayne         2004         0         0         10.14         0         0         mass abatement           Williams Dolar Samuel         2004         0         0         11.14         0         0         mass abatement           Wilson Dolar Saguill         2004         0         0         12.14         0         0         mass abatement           Wilson Dr. Saguill         2004         0         0         12.31         0	Williams Michael Anthony	2004	0	23.25	0	0	75.00	mass abatement
Williams Presley         2004         0         0         0         75.00         mass abatement           Williams Robert Lee         2004         0         0         2.79         0         0         mass abatement           Williams Robert Lee         2004         0         0         18.93         10.00         0         mass abatement           Williams Samuel Sylvester         2004         0         0         10.99         10.00         0         mass abatement           Williams Comman Samuel Sylvester         2004         0         0         10.99         10.00         0         mass abatement           Williamson Dannes         2004         0         20.42         0         75.00         mass abatement           Williamson Gomid Marshall         2004         0         0         11.14         0         0         mass abatement           Wilson Del Freta Jones         2004         0         0         12.24         0         0         mass abatement           Wilson Doris Sprull         2004         0         0         15.21         0         0         mass abatement           Wilson Daris Sprull         2004         0         0         15.00         0         0 </td <td>Williams Paulette C.</td> <td>2004</td> <td>0</td> <td>88.64</td> <td>0</td> <td>0</td> <td>75.00</td> <td>mass abatement</td>	Williams Paulette C.	2004	0	88.64	0	0	75.00	mass abatement
Williams Robert Lee         2004         0         0         2.79         0         0         mass abatement           Williams Royce Isabell         2004         0         0         8133         10.00         0         mass abatement           Williams Thomas Lee         2004         0         0         169.09         10.00         0         mass abatement           Williamson Donald Wayne         2004         0         0         10.07         0         0         mass abatement           Williamson Bromie Marshall         2004         0         0         10.14         0         0         mass abatement           Williamson Romie Marshall         2004         0         0         11.24         0         0         mass abatement           Wilson Del Freta Jones         2004         0         0         12.24         0         0         mass abatement           Wilson Doris Sprull         2004         0         0         13.21         0         0         mass abatement           Wilson Doris Sprull         2004         0         0         108.16         0         0         mass abatement           Wilson Jr. Raymond Perry         2004         0         0         108.15 <td>Williams Paulette C.</td> <td>2004</td> <td>0</td> <td>107.43</td> <td>0</td> <td>0</td> <td>75.00</td> <td>mass abatement</td>	Williams Paulette C.	2004	0	107.43	0	0	75.00	mass abatement
Williams Royce Isabell	Williams Presley	2004	0	0	0	0	75.00	mass abatement
Williams Samuel Sylvester         2004         0         1.02         0         mass abatement           Williams Thomas Lee         2004         0         0         16909         10.00         mass abatement           Williamson James         2004         0         20042         0         0         75.00         mass abatement           Williamson Romie Marshall         2004         0         0         10.14         0         0         mass abatement           Wilson Del Freta Jones         2004         0         0         12.46         0         0         mass abatement           Wilson Del Freta Jones         2004         0         0         13.21         0         0         mass abatement           Wilson Del Freta Jones         2004         0         0         6.23         0         0         mass abatement           Wilson Del Freta Jones         2004         0         0         17.11         0         0         mass abatement           Wilson Del Freta Jones         2004         0         0         17.11         0         0         mass abatement           Wilson Del Freta Jones         2004         0         0         17.11         0         0         mass aba	Williams Robert Lee	2004	0	0	2.79	0	0	mass abatement
Williams Thomas Lee         2004         0         169.09         10.00         0         mass abatement           Williamson Donald Wayne         2004         0         0         10.07         0         0         mass abatement           Williamson Ronnie Marshall         2004         0         200.42         0         75.00         mass abatement           Wilson Del Freta Jones         2004         0         0         12.46         0         0         mass abatement           Wilson Del Freta Jones         2004         0         0         12.46         0         0         mass abatement           Wilson Doris Spruill         2004         0         0         6.23         0         0         mass abatement           Wilson Dris Spruill         2004         0         0         17.11         0         0         mass abatement           Wilson Jr. Raymond Perry         2004         0         0         15.90         0         0         mass abatement           Wilson Jr. Raymond Perry         2004         0         0         15.90         0         0         mass abatement           Wilson Jr. Raymond Perry         2004         0         0         15.90         0 <td< td=""><td>Williams Royce Isabell</td><td>2004</td><td>0</td><td>0</td><td>81.93</td><td>10.00</td><td>0</td><td>mass abatement</td></td<>	Williams Royce Isabell	2004	0	0	81.93	10.00	0	mass abatement
Williamson Donald Wayne         2004         0         0         10.07         0         mass abatement           Williamson James         2004         0         200.42         0         0         75.00         mass abatement           Williamson Romonie Marshall         2004         0         0         10.14         0         0         mass abatement           Wilson Doris Spruill         2004         0         0         6.23         0         0         mass abatement           Wilson Doris Spruill         2004         0         0         6.23         0         0         mass abatement           Wilson Doris Spruill         2004         0         0         17.11         0         0         mass abatement           Wilson Jr. Raymond Perry         2004         0         0         15.90         0         0         mass abatement           Wilson Jr. Raymond Perry         2004         0         0         15.90         0         0         mass abatement           Wilson Jr. Raymond Perry         2004         0         0         9.60         10.00         0         mass abatement           Wilson Jr. Raymond Perry         2004         0         0         9.60         10.0	Williams Samuel Sylvester	2004	0	0	1.02	0	0	mass abatement
Williamson James         2004         0         200.42         0         75.00         mass abatement           Williamson Romine Marshall         2004         0         0         10.14         0         0         mass abatement           Wilson Del Freta Jones         2004         0         0         12.46         0         0         mass abatement           Wilson Doris Spruill         2004         0         0         6.23         0         0         mass abatement           Wilson Doris Spruill         2004         0         0         17.11         0         0         mass abatement           Wilson Doris Spruill         2004         0         0         108.16         0         0         mass abatement           Wilson Yolanda Rochelle         2004         0         0         15.90         0         0         mass abatement           Wilmorgan Georgia C.         2004         0         0         9.60         10.00         0         mass abatement           Winston Ariclia Hendricks         2004         0         151.73         0         0         75.00         mass abatement           Winston Ariclia Hendricks         2004         0         0         36.55         1	Williams Thomas Lee	2004	0	0	169.09	10.00	0	mass abatement
Williamson James         2004         0         200.42         0         75.00         mass abatement           Williamson Romine Marshall         2004         0         0         10.14         0         0         mass abatement           Wilson Del Freta Jones         2004         0         0         12.46         0         0         mass abatement           Wilson Doris Spruill         2004         0         0         6.23         0         0         mass abatement           Wilson Doris Spruill         2004         0         0         17.11         0         0         mass abatement           Wilson Doris Spruill         2004         0         0         108.16         0         0         mass abatement           Wilson Yolanda Rochelle         2004         0         0         15.90         0         0         mass abatement           Wilmorgan Georgia C.         2004         0         0         9.60         10.00         0         mass abatement           Winston Ariclia Hendricks         2004         0         151.73         0         0         75.00         mass abatement           Winston Ariclia Hendricks         2004         0         0         36.55         1	Williamson Donald Wayne	2004	0	0	10.07	0	0	mass abatement
Williamson Ronnie Marshall         2004         0         0         10.14         0         0         mass abatement           Wilson Del Freta Jones         2004         0         0         12.246         0         0         mass abatement           Wilson Der Freta Jones         2004         0         0         13.21         0         0         mass abatement           Wilson Dris Spruill         2004         0         0         17.11         0         0         mass abatement           Wilson Jr. Raymond Perry         2004         0         0         15.90         0         0         mass abatement           Wilson Jr. Raymond Perry         2004         0         0         15.90         0         0         mass abatement           Wilson Jr. Raymond Perry         2004         0         0         15.90         0         0         mass abatement           Wilson Jr. Raymond Perry         2004         0         0         15.13         0         0         0         mass abatement           Wilson Jr. Gregoria C.         2004         0         0         36.65         10.00         0         mass abatement           Winston Artelia Hendricks         2004         0 <t< td=""><td>Williamson James</td><td>2004</td><td>0</td><td>200.42</td><td>0</td><td>0</td><td>75.00</td><td>mass abatement</td></t<>	Williamson James	2004	0	200.42	0	0	75.00	mass abatement
Wilson Del Freta Jones         2004         0         0         12.46         0         0         mass abatement           Wilson Doris Spruill         2004         0         0         13.21         0         0         mass abatement           Wilson Doris Spruill         2004         0         0         17.11         0         0         mass abatement           Wilson Jr, Raymond Perry         2004         0         0         15.50         0         0         mass abatement           Wilson Jr, Raymond Perry         2004         0         0         15.50         0         0         mass abatement           Wilson Jr, Raymond Perry         2004         0         0         15.50         0         0         mass abatement           Wilson Ardelia Redricks         2004         0         0         14.19         10.00         0         mass abatement           Winnsgan Georgia C.         2004         0         0         36.65         10.00         0         mass abatement           Winnstan Artelia Hendricks         2004         0         0         30.20         10.00         0         mass abatement           Winston Artelia Hendricks         2004         0         0	Williamson Ronnie Marshall		0		10.14			mass abatement
Wilson Del Freta Jones         2004         0         0         13.21         0         0         mass abatement           Wilson Doris Spruill         2004         0         0         6.23         0         0         mass abatement           Wilson Dris Spruill         2004         0         0         17.11         0         0         mass abatement           Wilson Jr, Raymond Perry         2004         0         0         15.90         0         0         mass abatement           Wilson Yolanda Rochelle         2004         0         0         15.90         0         0         mass abatement           Wilson Yolanda Rochelle         2004         0         0         9.60         10.00         0         mass abatement           Wilnobash Sidney Donnell         2004         0         0         15.173         0         0         75.00         mass abatement           Winston Artelia Hendricks         2004         0         0         36.65         10.00         0         mass abatement           Winston Artelia Hendricks         2004         0         0         22.43         0         0         mass abatement           Wroth Tam William G.         2004         74.34							_	
Wilson Doris Spruill         2004         0         6.23         0         0         mass abatement           Wilson Dris Spruill         2004         0         0         17.11         0         0         mass abatement           Wilson Jr. Raymond Perry         2004         0         0         108.16         0         0         mass abatement           Wilson Jr. Raymond Perry         2004         0         0         15.90         0         0         mass abatement           Wilson Jr. Raymond Perry         2004         0         0         15.90         0         0         mass abatement           Wilson Drohal         2004         0         0         14.19         10.00         0         mass abatement           Wirnbush Sidney Donnell         2004         0         151.73         0         0         75.00         mass abatement           Winston Artelia Hendricks         2004         0         0         36.65         10.00         0         mass abatement           Worlder Millam G.         2004         0         0         22.43         0         0         mass abatement           Worldam William G.         2004         74.34         0         0         0							_	
Wilson Doris Spruill         2004         0         17.11         0         0         mass abatement           Wilson Jr. Raymond Perry         2004         0         0         108.16         0         0         mass abatement           Wilson Jr. Raymond Perry         2004         0         0         9,60         10.00         0         mass abatement           Wilson Yolanda Rochelle         2004         0         0         9,60         10.00         0         mass abatement           Winnegan Georgia C.         2004         0         0         14.19         10.00         0         mass abatement           Winston Artelia Hendricks         2004         0         0         36.65         10.00         0         mass abatement           Winston Artelia Hendricks         2004         0         0         30.20         10.00         0         mass abatement           Woodlief Tommi Jean         2004         0         0         22.43         0         0         mass abatement           Wragler Plumber & Heat LLC         2004         0         0         74.90         10.00         0         mass abatement           Wright Ti, Joseph Frank         2004         0         0         74.							_	
Wilson Jr. Raymond Perry         2004         0         108.16         0         0         mass abatement           Wilson Jr. Raymond Perry         2004         0         0         15.90         0         0         mass abatement           Wilson Yolanda Rochelle         2004         0         0         9.60         10.00         0         mass abatement           Winnbush Sidney Donnell         2004         0         0         14.19         10.00         0         mass abatement           Winnton Artelia Hendricks         2004         0         0         36.65         10.00         0         mass abatement           Winston Artelia Hendricks         2004         0         0         30.20         10.00         0         mass abatement           Wortham William G.         2004         0         0         22.43         0         0         mass abatement           Wragler Flumber & Heat LLC         2004         0         0         74.90         10.00         0         mass abatement           Wright Jr. Joseph Frank         2004         0         0         74.90         10.00         0         mass abatement           Wright Jr. Joseph Frank         2004         0         0								
Wilson Jr. Raymond Perry         2004         0         15.90         0         mass abatement           Wilson Yolanda Rochelle         2004         0         0         9.60         10.00         0         mass abatement           Wimbush Sidney Donnell         2004         0         0         14.19         10.00         0         mass abatement           Winston Artelia Hendricks         2004         0         0         36.65         10.00         0         mass abatement           Winston Artelia Hendricks         2004         0         0         30.20         10.00         0         mass abatement           Winston Artelia Hendricks         2004         0         0         30.20         10.00         0         mass abatement           Woodlief Tommi Jean         2004         0         0         22.43         0         0         mass abatement           Wortham William G.         2004         74.34         0         0         0         mass abatement           Wrede Kenneth C. & Donna         2004         20         0         74.90         10.00         0         mass abatement           Wright T. Joseph Frank         2004         0         0         6.70         0	*							
Wilson Yolanda Rochelle         2004         0         9,60         10,00         0         mass abatement           Wimbush Sidney Donnell         2004         0         0         14,19         10,00         0         mass abatement           Winnegan Georgia C.         2004         0         151,73         0         0         75,00         mass abatement           Winston Artelia Hendricks         2004         0         0         36,65         10,00         0         mass abatement           Wondiel Tommi Jean         2004         0         0         22,43         0         0         mass abatement           Wortham William G.         2004         74,34         0         0         0         mass abatement           Wrangler Plumber & Heat LLC         2004         0         0         74,90         10,00         0         mass abatement           Wrede Kenneth C. & Donna         2004         23,25         0         0         0         0         mass abatement           Wright Troy Robert         2004         0         0         6,70         0         0         mass abatement           Yanborough Haywood         2004         250,91         0         0         75,00	•							
Wimbush Sidney Donnell         2004         0         14.19         10.00         0         mass abatement           Winnegan Georgia C.         2004         0         151.73         0         0         75.00         mass abatement           Winston Artelia Hendricks         2004         0         0         36.65         10.00         0         mass abatement           Woodlief Tommi Jean         2004         0         0         30.20         10.00         0         mass abatement           Wordham William G.         2004         74.34         0         0         0         mass abatement           Wragler Plumber & Heat LLC         2004         0         0         74.90         10.00         0         mass abatement           Wrede Kenneth C. & Donna         2004         0         0         0         0         0         mass abatement           Wright Jr. Joseph Frank         2004         0         0         0         0         0         mass abatement           Wright Mildred S.         2004         0         0         0         75.00         mass abatement           Wright Troy Robert         2004         0         0         17.06         10.00         0         mas	· · · · ·			_				
Winnegan Georgia C.         2004         0         151.73         0         0         75.00         mass abatement           Winston Artelia Hendricks         2004         0         0         36.65         10.00         0         mass abatement           Winston Artelia Hendricks         2004         0         0         30.20         10.00         0         mass abatement           Wordleif Tommi Jean         2004         0         0         22.43         0         0         mass abatement           Wortham William G.         2004         74.34         0         0         0         0         mass abatement           Wrede Kenneth C. & Donna         2004         23.25         0         0         0         mass abatement           Wright Jr. Joseph Frank         2004         0         0         6.70         0         0         mass abatement           Wright Troy Robert         2004         0         0         17.06         10.00         0         mass abatement           Yancey Conway C.         2004         422.41         0         0         0         75.00         mass abatement           Yates Patricia Ann         2004         20         0         19.62         0 <td></td> <td></td> <td></td> <td></td> <td></td> <td></td> <td>_</td> <td></td>							_	
Winston Artelia Hendricks         2004         0         0         36.65         10.00         0         mass abatement           Winston Artelia Hendricks         2004         0         0         30.20         10.00         0         mass abatement           Woodlief Tommi Jean         2004         0         0         22.43         0         0         mass abatement           Wortham William G.         2004         74.34         0         0         0         mass abatement           Wrangler Plumber & Heat LLC         2004         0         0         74.90         10.00         0         mass abatement           Wrede Kenneth C. & Donna         2004         0         0         6.70         0         0         mass abatement           Wright Dr. Joseph Frank         2004         0         0         6.70         0         0         mass abatement           Wright Toy Robert         2004         0         0         17.00         mass abatement           Yarich Mildred S.         2004         422.41         0         0         75.00         mass abatement           Wright Toy Robert         2004         0         0         17.50         mass abatement           Yarebrough	•							
Winston Artelia Hendricks         2004         0         0         30.20         10.00         0         mass abatement           Woodlief Tommi Jean         2004         0         0         22.43         0         0         mass abatement           Wortham William G.         2004         74.34         0         0         0         0         mass abatement           Wrede Kenneth C. & Donna         2004         0         0         74.90         10.00         0         mass abatement           Wright Jr. Joseph Frank         2004         0         0         0         0         mass abatement           Wright Jr. Joseph Frank         2004         0         0         0         0         mass abatement           Wright Troy Robert         2004         0         0         0         75.00         mass abatement           Yancey Coway C.         2004         422.41         0         0         0         75.00         mass abatement           Yarborough Haywood         2004         250.91         0         0         75.00         mass abatement           Yates Patricia Ann         2004         0         0         19.62         0         0         mass abatement      Y								
Woodlief Tommi Jean         2004         0         0         22.43         0         0         mass abatement           Wortham William G.         2004         74.34         0         0         0         mass abatement           Wrangler Plumber & Heat LLC         2004         0         0         74.90         10.00         0         mass abatement           Wrede Kenneth C. & Donna         2004         0         0         0         0         0         0         mass abatement           Wright Jr. Joseph Frank         2004         0         0         6.70         0         mass abatement           Wright Mildred S.         2004         0         0         0         75.00         mass abatement           Wright Troy Robert         2004         0         0         17.06         10.00         0         mass abatement           Yarcborough Haywood         2004         422.41         0         0         0         75.00         mass abatement           Yates Patricia Ann         2004         0         0         19.62         0         0         mass abatement           Young Denise Reams         2004         0         0         6.14         0         0         mass								
Wortham William G.         2004         74.34         0         0         0         mass abatement           Wrangler Plumber & Heat LLC         2004         0         0         74.90         10.00         0         mass abatement           Wrede Kenneth C. & Donna         2004         23.25         0         0         0         0         mass abatement           Wright Jr. Joseph Frank         2004         0         0         0         0         75.00         mass abatement           Wright Troy Robert         2004         0         0         17.06         10.00         0         mass abatement           Yancey Conway C.         2004         422.41         0         0         0         75.00         mass abatement           Yarborough Haywood         2004         250.91         0         0         0         75.00         mass abatement           Yates Patricia Ann         2004         0         0         19.62         0         mass abatement           Young Debra Morris         2004         0         0         6.14         0         0         mass abatement           Young Jr. Boyd F.         2004         0         0         44.51         10.00         0								
Wrangler Plumber & Heat LLC         2004         0         74.90         10.00         0         mass abatement           Wrede Kenneth C. & Donna         2004         23.25         0         0         0         0         mass abatement           Wright Jr. Joseph Frank         2004         0         0         6.70         0         0         mass abatement           Wright Mildred S.         2004         0         0         0         75.00         mass abatement           Wright Troy Robert         2004         0         0         17.06         10.00         0         mass abatement           Yancey Conway C.         2004         422.41         0         0         0         75.00         mass abatement           Yarborough Haywood         2004         250.91         0         0         75.00         mass abatement           Yates Patricia Ann         2004         0         0         19.62         0         0         mass abatement           Young Debra Morris         2004         0         0         6.14         0         0         mass abatement           Young Jr. Boyd F.         2004         0         0         7.53         0         0         mass abatement								
Wrede Kenneth C. & Donna         2004         23.25         0         0         0         0         mass abatement           Wright Jr. Joseph Frank         2004         0         0         6.70         0         0         mass abatement           Wright Mildred S.         2004         0         0         0         0         75.00         mass abatement           Wright Troy Robert         2004         0         0         17.06         10.00         0         mass abatement           Yancey Conway C.         2004         422.41         0         0         0         75.00         mass abatement           Yarborough Haywood         2004         0         0         19.62         0         0         mass abatement           Yarborough Haywood         2004         0         0         19.62         0         0         mass abatement           Yaur Dorough Haywood         2004         0         0         6.14         0         0         mass abatement           Yaur Dorough Haywood         2004         0         0         6.14         0         0         mass abatement           Young Denise Reams         2004         0         0         7.53         0								
Wright Jr. Joseph Frank         2004         0         6.70         0         mass abatement           Wright Mildred S.         2004         0         0         0         0         75.00         mass abatement           Wright Troy Robert         2004         0         0         17.06         10.00         0         mass abatement           Yancey Conway C.         2004         422.41         0         0         0         75.00         mass abatement           Yarborough Haywood         2004         250.91         0         0         0         75.00         mass abatement           Yates Patricia Ann         2004         0         0         19.62         0         0         mass abatement           Young Debra Morris         2004         0         0         6.14         0         0         mass abatement           Young Denise Reams         2004         0         0         7.53         0         0         mass abatement           Young Jr. Tyler         2004         0         0         13.30         0         0         mass abatement           Zuma LLC         2004         15.86         0         0         0         0         mass abatement								
Wright Mildred S.         2004         0         0         0         75.00         mass abatement           Wright Troy Robert         2004         0         0         17.06         10.00         0         mass abatement           Yancey Conway C.         2004         422.41         0         0         0         75.00         mass abatement           Yarborough Haywood         2004         250.91         0         0         0         75.00         mass abatement           Yates Patricia Ann         2004         0         0         19.62         0         0         mass abatement           Young Debra Morris         2004         0         0         6.14         0         0         mass abatement           Young Denise Reams         2004         0         0         7.53         0         0         mass abatement           Young Jr. Boyd F.         2004         0         0         44.51         10.00         0         mass abatement           Young Jr. Tyler         2004         0         0         44.51         10.00         0         mass abatement           Zuma LLC         2004         15.86         0         0         0         0         mass abate								
Wright Troy Robert         2004         0         17.06         10.00         0         mass abatement           Yancey Conway C.         2004         422.41         0         0         0         75.00         mass abatement           Yarborough Haywood         2004         250.91         0         0         0         75.00         mass abatement           Yates Patricia Ann         2004         0         0         19.62         0         0         mass abatement           Young Debra Morris         2004         0         0         6.14         0         0         mass abatement           Young Denise Reams         2004         0         0         7.53         0         0         mass abatement           Young Jr. Boyd F.         2004         0         0         44.51         10.00         0         mass abatement           Young Jr. Tyler         2004         0         0         13.30         0         0         mass abatement           Zuma LLC         2004         15.86         0         0         0         0         mass abatement           Zuma LLC         2004         15.86         0         0         0         0         mass abatement								
Yancey Conway C.         2004         422.41         0         0         75.00         mass abatement           Yarborough Haywood         2004         250.91         0         0         0         75.00         mass abatement           Yates Patricia Ann         2004         0         0         19.62         0         0         mass abatement           Young Debra Morris         2004         0         0         6.14         0         0         mass abatement           Young Denise Reams         2004         0         0         44.51         10.00         0         mass abatement           Young Jr. Boyd F.         2004         0         0         44.51         10.00         0         mass abatement           Young Jr. Tyler         2004         0         0         13.30         0         0         mass abatement           Zung Jr. Tyler         2004         0         0         54.78         0         0         mass abatement           Zuna LLC         2004         15.86         0         0         0         0         mass abatement           Zuno Jose Ramon Velazco         2004         0         0         21.67         0         0         mass abatem								
Yarborough Haywood         2004         250.91         0         0         75.00         mass abatement           Yates Patricia Ann         2004         0         0         19.62         0         0         mass abatement           Young Debra Morris         2004         0         0         6.14         0         0         mass abatement           Young Denise Reams         2004         0         0         7.53         0         0         mass abatement           Young Jr. Boyd F.         2004         0         0         44.51         10.00         0         mass abatement           Young Jr. Tyler         2004         0         0         13.30         0         0         mass abatement           Zafuto II Daniel A.         2004         0         0         54.78         0         0         mass abatement           Zuma LLC         2004         15.86         0         0         0         0         mass abatement           Zuno Jose Ramon Velazco         2004         0         0         21.67         0         0         mass abatement           Zuno Jose Ramon Velazco         2004         0         0         26.88         10.00         0         mass	,			_				
Yates Patricia Ann         2004         0         0         19.62         0         mass abatement           Young Debra Morris         2004         0         0         6.14         0         0         mass abatement           Young Denise Reams         2004         0         0         7.53         0         0         mass abatement           Young Jr. Boyd F.         2004         0         0         44.51         10.00         0         mass abatement           Young Jr. Tyler         2004         0         0         13.30         0         0         mass abatement           Zufuto II Daniel A.         2004         0         0         54.78         0         0         mass abatement           Zuma LLC         2004         15.86         0         0         0         mass abatement           Zuma LLC         2004         30.49         0         0         0         mass abatement           Zuno Jose Ramon Velazco         2004         0         0         21.67         0         0         mass abatement           Zuno Jose Ramon Velazco         2004         0         0         26.88         10.00         0         mass abatement           Terry E	•							
Young Debra Morris         2004         0         6.14         0         0         mass abatement           Young Denise Reams         2004         0         0         7.53         0         0         mass abatement           Young Jr. Boyd F.         2004         0         0         44.51         10.00         0         mass abatement           Young Jr. Tyler         2004         0         0         13.30         0         0         mass abatement           Zafuto II Daniel A.         2004         0         0         54.78         0         0         mass abatement           Zuma LLC         2004         15.86         0         0         0         0         mass abatement           Zuna LLC         2004         30.49         0         0         0         mass abatement           Zuno Jose Ramon Velazco         2004         0         0         21.67         0         0         mass abatement           Zuno Jose Ramon Velazco         2004         0         0         26.88         10.00         0         mass abatement           Terry E C Funeral Serv Inc.         2005         243.43         0         0         0         0         foreclosure	<u> </u>							
Young Denise Reams         2004         0         0         7.53         0         0         mass abatement           Young Jr. Boyd F.         2004         0         0         44.51         10.00         0         mass abatement           Young Jr. Tyler         2004         0         0         13.30         0         0         mass abatement           Zafuto II Daniel A.         2004         0         0         54.78         0         0         mass abatement           Zuma LLC         2004         15.86         0         0         0         0         mass abatement           Zuma LLC         2004         30.49         0         0         0         0         mass abatement           Zuno Jose Ramon Velazco         2004         0         0         21.67         0         0         mass abatement           Zuno Jose Ramon Velazco         2004         0         0         26.88         10.00         0         mass abatement           Zuno Jose Ramon Velazco         2004         0         0         26.88         10.00         0         mass abatement           Terry E C Funeral Serv Inc.         2005         243.43         0         0         0								
Young Jr. Boyd F.         2004         0         0         44.51         10.00         0         mass abatement           Young Jr. Tyler         2004         0         0         13.30         0         0         mass abatement           Zafuto II Daniel A.         2004         0         0         54.78         0         0         mass abatement           Zuma LLC         2004         15.86         0         0         0         0         mass abatement           Zuna LLC         2004         30.49         0         0         0         0         mass abatement           Zuno Jose Ramon Velazco         2004         0         0         21.67         0         0         mass abatement           Zuno Jose Ramon Velazco         2004         0         0         26.88         10.00         0         mass abatement           Zuno Jose Ramon Velazco         2004         0         0         26.88         10.00         0         mass abatement           Terry E C Funeral Serv Inc.         2005         243.43         0         0         0         0         foreclosure           Terry Ernest C.         2005         1,392.68         0         0         0         0<								
Young Jr. Tyler         2004         0         0         13.30         0         0         mass abatement           Zafuto II Daniel A.         2004         0         0         54.78         0         0         mass abatement           Zuma LLC         2004         15.86         0         0         0         0         mass abatement           Zuma LLC         2004         30.49         0         0         0         0         mass abatement           Zuno Jose Ramon Velazco         2004         0         0         21.67         0         0         mass abatement           Zuno Jose Ramon Velazco         2004         0         0         26.88         10.00         0         mass abatement           Zuno Jose Ramon Velazco         2004         0         0         26.88         10.00         0         mass abatement           Zuno Jose Ramon Velazco         2004         0         0         26.58         10.00         0         mass abatement           Terry E C Funeral Serv Inc.         2005         243.43         0         0         0         0         foreclosure           Terry Ernest C.         2006         1,392.68         0         0         0								
Zafuto II Daniel A.         2004         0         54.78         0         0         mass abatement           Zuma LLC         2004         15.86         0         0         0         0         mass abatement           Zuno LLC         2004         30.49         0         0         0         0         mass abatement           Zuno Jose Ramon Velazco         2004         0         0         26.88         10.00         0         mass abatement           Zuno Jose Ramon Velazco         2004         0         0         26.88         10.00         0         mass abatement           Zuno Jose Ramon Velazco         2004         0         0         26.88         10.00         0         mass abatement           Zuno Jose Ramon Velazco         2004         0         0         26.88         10.00         0         mass abatement           Zuno Jose Ramon Velazco         2004         0         0         26.58         10.00         0         mass abatement           Terry E C Funeral Serv Inc.         2005         243.43         0         0         0         0         foreclosure           Terry E C Funeral Serv Inc.         2006         243.43         0         0         0	•	1						
Zuma LLC         2004         15.86         0         0         0         0         mass abatement           Zuma LLC         2004         30.49         0         0         0         0         mass abatement           Zuno Jose Ramon Velazco         2004         0         0         26.88         10.00         0         mass abatement           Zuno Jose Ramon Velazco         2004         0         0         26.58         10.00         0         mass abatement           Zuno Jose Ramon Velazco         2004         0         0         26.58         10.00         0         mass abatement           Zuno Jose Ramon Velazco         2004         0         0         26.58         10.00         0         mass abatement           Zuno Jose Ramon Velazco         2004         0         0         0         0         mass abatement           Zuno Jose Ramon Velazco         2004         0         0         0         0         mass abatement           Zuno Jose Ramon Velazco         2004         0         0         0         0         mass abatement           Zuno Jose Ramon Velazco         2004         0         0         0         0         0         0         0	•							
Zuma LLC         2004         30.49         0         0         0         0 mass abatement           Zuno Jose Ramon Velazco         2004         0         0         21.67         0         0         mass abatement           Zuno Jose Ramon Velazco         2004         0         0         26.88         10.00         0         mass abatement           Zuno Jose Ramon Velazco         2004         0         0         26.58         10.00         0         mass abatement           Terry E C Funeral Serv Inc.         2005         243.43         0         0         0         0         foreclosure           Terry Enest C.         2005         1,392.68         0         0         0         0         foreclosure           Terry Enest C.         2006         243.43         0         0         0         0         foreclosure           Terry Enest C.         2006         1,392.68         0         0         0         0         foreclosure           Bolton James         2007         0         51.87         0         0         95.00         change of owners           Bolton James         2007         0         51.87         0         0         95.00         correct								
Zuno Jose Ramon Velazco         2004         0         0         21.67         0         0         mass abatement           Zuno Jose Ramon Velazco         2004         0         0         26.88         10.00         0         mass abatement           Zuno Jose Ramon Velazco         2004         0         0         26.58         10.00         0         mass abatement           Terry E C Funeral Serv Inc.         2005         243.43         0         0         0         0         foreclosure           Terry E C Funeral Serv Inc.         2006         243.43         0         0         0         0         foreclosure           Terry Ernest C.         2006         1,392.68         0         0         0         0         foreclosure           Terry Ernest C.         2006         1,392.68         0         0         0         0         foreclosure           Bolton James         2007         0         51.87         0         0         95.00         correct ownershi           Bolton James         2007         0         51.87         0         0         95.00         correct ownershi								
Zuno Jose Ramon Velazco         2004         0         0         26.88         10.00         0         mass abatement           Zuno Jose Ramon Velazco         2004         0         0         26.58         10.00         0         mass abatement           Terry E C Funeral Serv Inc.         2005         243.43         0         0         0         0         foreclosure           Terry E C Funeral Serv Inc.         2006         243.43         0         0         0         0         foreclosure           Terry Ernest C.         2006         1,392.68         0         0         0         0         foreclosure           Bolton James         2007         0         51.87         0         0         95.00         correct ownershi           Bolton James         2007         0         51.87         0         0         95.00         correct ownershi           Bolton James         2007         0         51.87         0         0         95.00         correct ownershi								
Zuno Jose Ramon Velazco         2004         0         0         26.58         10.00         0         mass abatement           Terry E C Funeral Serv Inc.         2005         243.43         0         0         0         0         0         foreclosure           Terry Ernest C.         2005         1,392.68         0         0         0         0         foreclosure           Terry Ernest C.         2006         243.43         0         0         0         0         foreclosure           Terry Ernest C.         2006         1,392.68         0         0         0         0         foreclosure           Bolton James         2007         0         51.87         0         0         95.00         correct ownershi           Bolton James         2007         0         51.87         0         0         95.00         correct ownershi           Bolton James         2007         0         51.87         0         0         95.00         correct ownershi								
Terry E C Funeral Serv Inc.         2005         243.43         0         0         0         0         foreclosure           Terry Ernest C.         2005         1,392.68         0         0         0         0         0         foreclosure           Terry E C Funeral Serv Inc.         2006         243.43         0         0         0         0         foreclosure           Terry Ernest C.         2006         1,392.68         0         0         0         foreclosure           Bolton James         2007         0         51.87         0         0         95.00         correct ownershi           Bolton James         2007         0         51.87         0         0         95.00         correct ownershi           Bolton James         2007         0         51.87         0         0         95.00         correct ownershi		1						
Terry Ernest C.         2005         1,392.68         0         0         0         0         foreclosure           Terry E C Funeral Serv Inc.         2006         243.43         0         0         0         0         0         foreclosure           Terry Ernest C.         2006         1,392.68         0         0         0         0         foreclosure           Bolton James         2007         0         51.87         0         0         95.00         change of owners           Bolton James         2007         0         51.87         0         0         95.00         correct ownershi           Bolton James         2007         0         51.87         0         0         95.00         correct ownershi								
Terry E C Funeral Serv Inc.         2006         243.43         0         0         0         0         foreclosure           Terry Ernest C.         2006         1,392.68         0         0         0         0         foreclosure           Bolton James         2007         0         51.87         0         0         95.00         change of owners           Bolton James         2007         0         51.87         0         0         95.00         correct ownershi           Bolton James         2007         0         51.87         0         0         95.00         correct ownershi								
Terry Ernest C.         2006         1,392.68         0         0         0         0 foreclosure           Bolton James         2007         0         51.87         0         0         95.00         change of owners           Bolton James         2007         0         51.87         0         0         95.00         correct ownershi           Bolton James         2007         0         51.87         0         0         95.00         correct ownershi	•							
Bolton James         2007         0         51.87         0         0         95.00 change of owners           Bolton James         2007         0         51.87         0         0         95.00 correct ownershi           Bolton James         2007         0         51.87         0         0         95.00 correct ownershi           Bolton James         2007         0         51.87         0         0         95.00 correct ownershi	•							
Bolton James         2007         0         51.87         0         0         95.00         correct ownershi           Bolton James         2007         0         51.87         0         0         95.00         correct ownershi	•							
Bolton James         2007         0         51.87         0         0         95.00         correct ownershi		1						
	Terry E C Funeral Serv Inc.	2007	243.43	51.87	0	0	95.00	foreclosure

				Motor		Solid	
Taxpayer Name	Tax Year	Real	Personal	Vehicle	MV Fee	Waste Fee	Reason
Terry Ernest C.	2007	1,392.68	0	0	0	0	foreclosure
Bolton James	2008	0	49.49	0	0	102.50	correct ownershi
Stewardson Parks M.	2008	54.52	0	0	0	0	foreclosure
Terry E C Funeral Serv Inc.	2008	246.71	0	0	0	0	foreclosure
Terry Ernest C.	2008	1,267.32	0	0	0	0	foreclosure
Vincent Moses heirs	2008	274.88	0	0	0	102.50	correct value
Bolton James	2009	0	48.53	0	0	102.50	correct ownershi
Hamlett Investments LLC	2009	0	0	0	0	102.50	remove solid was
Hamlett Investments LLC	2009	0	0	0	0	102.50	remove solid was
Sills Brenda Long	2009	0	0	0	0	102.50	remove solid was
Stewardson Parks M.	2009	54.68	0	0	0	0	foreclosure
Terry E C Funeral Serv Inc.	2009	247.43	0	0	0	0	foreclosure
Terry Ernest C.	2009	1,271.03	0	0	0	0	foreclosure
Vincent Moses heirs	2009	191.55	0	0	0	0	correct value
Bolton James	2010	0	48.53	0	0	102.50	correct ownershi
Hamlett Investments LLC	2010	0	0	0	0	102.50	remove solid was
Hamlett Investments LLC	2010	0	0	0	0	102.50	remove solid was
Sills Brenda Long	2010	0	0	0	0	102.50	remove solid was
Stewardson Parks M.	2010	54.68	0	0	0	0	foreclosure
Terry E C Funeral Serv Inc.	2010	247.43	0	0	0	0	foreclosure
Terry Ernest C.	2010	1,271.03	0	0	0	0	foreclosure
Vincent Moses heirs	2010	303.57	0	0	0	0	correct value
Hamlett Investments LLC	2010	0	0	0	0	105.00	remove solid was
Hamlett Investments LLC	2011	0	0	0	0	105.00	
		0		0	0		remove solid was
Henderson Loretta	2011		56.17			105.00	pers prop billed
Perry Rhonda	2011	0	48.05	0	0	105.00	pers prop billed
Sills Brenda Long	2011	0	0	0	0	105.00	remove solid was
Stewardson Parks M.	2011	54.68	0	0	0	0	foreclosure
Stewardson Parks M.	2011	82.02	0	0	0	105.00	foreclosure
Terry E C Funeral Serv Inc.	2011	247.37	0	0	0	0	foreclosure
Terry Ernest C.	2011	1,271.05	0	0	0	0	foreclosure
Hamlett Investments LLC	2012	0	0	0	0	105.00	remove solid was
Hamlett Investments LLC	2012	0	0	0	0	105.00	remove solid was
Henderson Loretta	2012	0	57.15	0	0	105.00	pers prop billed
Hill Genelle Aleece	2012	0	0	17.03	0	0	pro-rate
Perry Rhonda	2012	0	48.87	0	0	105.00	pers prop billed
Sills Brenda Long	2012	0	0	0	0	105.00	remove solid was
Stewardson Parks M.	2012	54.68	0	0	0	0	foreclosure
Stewardson Parks M.	2012	82.02	0	0	0	105.00	foreclosure
Terry E C Funeral Serv Inc.	2012	247.37	0	0	0	0	foreclosure
Terry E C Funeral Serv Inc.	2012	277.56	0	0	0	105.00	foreclosure
Terry Ernest C.	2012	1,271.05	0	0	0	0	foreclosure
Vaughan Tim	2012	0	49.37	0	0	105.00	pers prop billed
Flores Jesus	2013	0	0	0	0	0	add solid waste
Hamlett Investments LLC	2013	0	0	0	0	105.00	remove solid was
Hamlett Investments LLC	2013	0	0	0	0	105.00	remove solid was
Henderson Loretta	2013	0	57.15	0	0	105.00	pers prop billed
Perry Rhonda	2013	0	48.87	0	0	105.00	pers prop billed
Sills Brenda Long	2013	0	0	0	0	105.00	remove solid was
Stewardson Parks M.	2013	56.08	0	0	0	0	foreclosure
Stewardson Parks M.	2013	84.12	0	0	0	105.00	foreclosure
Terry E C Funeral Serv Inc.	2013	253.71	0	0	0	0	foreclosure
Terry E C Funeral Serv Inc.	2013	284.66	0	0	0	105.00	foreclosure
Terry Ernest C.	2013	1,303.59	0	0	0	0	foreclosure
TOTTY LITTEST C.	2013	1,505.57	U	U	U	U	10100108010

Taxpayer Name	Tax Year	Real	Personal	Motor Vehicle	MV Fee	Solid Waste Fee	Reason	
Vaughan Tim	2013	0	42.63	0	0	105.00	pers prop billed	
Baldie's Barbershop	2014	0	24.79	0	0	0	pers prop billed	
Lotus Lounge	2014	0	1,070.08	0	0	0	pers prop billed	
Baldie's Barbershop	2014	0	23.24	0	0	0	pers prop billed	
Lotus Lounge	2014	0	1,003.20	0	0	0	pers prop billed	
Baldie's Barbershop	2014	0	21.69	0	0	0	pers prop billed	
Lotus Lounge	2014	0	927.55	0	0	0	correct value	
Pegram Walter E.	2014	564.03	0	0	0	0	puv appeal grant	
Baldie's Barbershop	2014	0	20.14	0	0	0	pers prop billed	
Lotus Lounge	2014	0	856.81	0	0	0	correct value	
Pegram Walter E.	2014	573.80	0	0	0	0	puv appeal grant	
Baldie's Barbershop	2014	0	19.06	0	0	0	pers prop billed	
Lotus Lounge	2014	0	812.46	0	0	0	correct value	
Pegram Walter E.	2014	573.80	0	0	0	0	puv appeal grant	
Baldie's Barbershop	2014	0	1.75	0	0	0	correct val per	
Beamer Mable Yancey	2014	0	16.97	0	0	0	pers prop billed	
Clopton Michael T.	2014	1,044.43	0	0	0	0	val adj for pres	
Falkner James Hampton III	2014	0	20.20	0	0	0	correct value	
Fields Kenneth L.	2014	0	0	0	0	105.00	correct ownershi	
Flores Jesus	2014	0	0	0	0	0	add solid waste	
Flores Lisa C.	2014	0	0	0	0	105.00	remove solid was	
Flores Lisa C.	2014	0	0	0	0	105.00	remove solid was	
Henderson William Henry Jr.	2014	417.30	0	0	0	105.00	correct value	
Lotus Lounge	2014	0	746.53	0	0	0	correct value	
Pegram Walter E.	2014	580.78	0	0	0	0	puv appeal grant	
Ramirez Jose	2014	0	115.25	0	0	105.00	pers prop billed	
Robertson Fred	2014	0	106.08	0	0	0	correct value	
Stewardson Parks M.	2014	56.48	0	0	0	0	foreclosure	
Stewardson Parks M.	2014	84.72	0	0	0	105.00	foreclosure	
Talley Delores M.	2014	2,025.16	0	0	0	0	val adj for pres	
Terry E C Funeral Serv Inc.	2014	255.52	0	0	0	0	foreclosure	
Terry E C Funeral Serv Inc.	2014	286.69	0	0	0	105.00	foreclosure	
Terry Ernest C.	2014	1,312.89	0	0	0	0	foreclosure	
WW Properties & Rentals LLC	2014	83.20	0	0	0	210.00	correct value	
Yancey Teresa	2014	0	49.47	0	0	105.00	pers prop billed	
Young Celestia Gill Est.	2014	923.84	0	0	0	105.00	correct value	
Adcock Micheal Wayne	2015	0	0	0	0	0	add solid waste	
Falkner Joseph E.	2015	0	16.64	0	0	0	correct value	
Total		37,470.38	18,137.03	38,828.16	3,302.77	11,812.58		
<b>Total Refunds and Releases</b>	\$109,550.92							

#### **HENDERSON-VANCE COUNTY 911**

# NUMBER OF CALLS REPORT BY COMPLAINT (ALL UNITS) TIME PERIOD:01/21/2015 09:00:00 Through 02/20/2015 23:59:59

TOTAL

4,994

DEPARTMENT	COMMENT	TOTAL	COUNTY	CITY	STATE	OTHER
DATA WITH NO DEPARTMENT		110				110
AFTON VOLUNTEER FIRE DEPARTMENT	County VFD Dispatch	3	3			
AMERICAN RED CROSS	Other Dispatch	1				1
BEARPOND VOLUNTEER FIRE DEPARTMENT	County VFD Dispatch	36	36			
BERTIE AMUBLANCE SERVICE	City & County Dispatch-actual	4	4			
COKESBURY VOLUNTEER FIRE DEPARTMENT	County VFD Dispatch	19	19			
CSX RAILROAD	Other Dispatch	1				1
DREWRY VOLUNTEER FIRE DEPARTMENT	County VFD Dispatch	12	12			
EMBARQ	Other Dispatch	0			7	0
EPSOM VOLUNTEER FIRE DEPARTMENT	County VFD Dispatch	14	14			
HENDERSON FIRE DEPARTMENT-STA 1	City Dispatch	317		317		
HENDERSON FIRE DEPARTMENT-STA 2	City Dispatch	154		154		
HENDERSON POLICE DEPARTMENT	City Dispatch	2,244		2,244		
HENDERSON STREET DEPT	City Dispatch	3		3		
HENDERSON WATER DEPARTMENT	City Dispatch	20		20		
HICKSBORO VOLUNTEER FIRE DEPARTMENT	County VFD Dispatch	26	26			
KITTRELL VOLUNTEER FIRE DEPARTMENT	County VFD Dispatch	21	21			
NORTH CAROLINA DEPT OF PARKS	State Dispatch	1			1	
NORTH CAROLINA DEPT OF TRANSPORTATION	State Dispatch	9			9	
NORTH CAROLINA DIVISION OF MOTOR VEHICLES	State Dispatch	0			0	
NORTH CAROLINA FORESTRY SERVICE	State Dispatch	2			2	
NORTH CAROLINA MAGISTRATE OFFICE	State Dispatch	0			0	
NORTH CAROLINA MEDICAL EXAMINER	State Dispatch	2			2	
NORTH CAROLINA PROBATION & PAROLE	State Dispatch	0			0	
NORTH CAROLINA STATE HIGHWAY PATROL	State Dispatch	55			55	
NORTH CAROLINA WILDLIFE	State Dispatch	0			0	
PROGRESS ENERGY	Other Dispatch	3				3
PUBLIC SERVICE GAS	Other Dispatch	0				0
RIDGEWAY VOLUNTEER FIRE DEPARTMENT	County VFD Dispatch	2	2			
TOWNSVILLE VOLUNTEER FIRE DEPARTMENT	County VFD Dispatch	27	27			
VANCE COUNTY AMBULANCE SERVICE (EMS)	City & County Dispatch-actual	596	255	326		15
VANCE COUNTY ANIMAL CONTROL	County Dispatch	72	72			
VANCE CO DEPT OF SOCIAL SERVICES	County Dispatch	2	2			
VANCE COUNTY EMERGENCY MANAGEMENT	City & County Dispatch	5	5			
VANCE COUNTY FIRE DEPARTMENT	County Dispatch/FIRE	129	129			
VANCE COUNTY RESCUE SQUAD	County Dispatch	41	41			
VANCE COUNTY SHERIFF DEPARTMENT	County Dispatch	2,081	2,081			
WAKE ELECTRIC COOPERATIVE	Other Dispatch	0				0
WATKINS VOLUNTEER FIRE DEPARTMENT	County VFD Dispatch	12	12			
THE PERSON OF TH	TOTALS	6.024	2.761	3.064	69	130

Signature: O tabase Coordinator

Signature: Signature: Reviewed by Brian K. Short, Director 02/23/2015

## HENDERSON-VANCE CO 911 Number Of Calls Report by Complaint

Jurisdiction: HEN-VAN First Date: 12/21/2014

Last Date: 01/20/2015

	st Date: 01/20/2015	
Complaint		Number
911HU	911 HANG UP CALL	50
ABDOM-EMD	ABDOMINAL PAIN OR PROBLEMS	13
ABNV	ABANDONED VEHICLE	1
ACC-PD	ACCIDENT PROPERTY DAMAGE	104
ACC-PI	ACCIDENT PERSONAL INJURY	31
AIR PLANE CR	AIRPLANE CRASH	1
ALARM	ALARM RESIDENCE OR BUSINESS	273
ALARMFALSE	ALARM FALSE	103
ALARMMED	ALARM MEDICAL	12
ALLERG-EMD	ALLERGIC REACTION / ENVENOMATIC	3
ANIMAL-EMD	ANIMAL BITE / ATTACK	2
ANIM	ANIMAL COMPLAINT/VISCIOUS ANIMAI	67
ARMED SUSP	ARMED SUSPECT (MAN WITH A GUN)	10
ASAG	ASSIST OTHER AGENCY	28
ASMO	ASSIST MOTORIST	70
ASSAULIP-EMD	ASSAULT OR SEXUAL ASSAULT - IN PI	3
ASSAULT-EMD	ASSAULT OR SEXUAL ASSAULT	34
BACKPAIN-EMD	BACK PAIN (NON-TRAUMATIC)	7
BE MV	BREAKING AND ENTERING TO A MOTO	13
BON	BONDING	4
BONDSET	BOND SET	1
BREATH-EMD	BREATHING PROBLEMS	92
BURG-IP	BURGULARY/B&E IN PROGRESS	4
BURGLARY	BURGLARY	46
BURNS-EMD	BURNS (SCALDS) OR EXPLOSIONS (EI	1
CARBON-EMD	CARBON MONOXIDE / INHALATION / HA	2
CAR	CARELESS AND RECKLESS DRIVER	32
CARDIAC-EMD	CARDIAC/RESPIRATORY ARREST OR I	15
CHASE	CHASE	3
CHESTPAI-EMD	CHEST PAIN	62
CHOKING-EMD	CHOKING	4
CIVDIS	CIVIL DISPUTE	68
COMTHR	COMMUNICATING THREATS	8
CONVULS-EMD	CONVULSIONS / SEIZURES	17
DIABETIC-EMD	DIABETIC PROBLEMS	15
DIRTRF	DIRECTING TRAFFIC/TRAFFIC CONTRO	3
DISO	DISORDERLY PERSON	78
DOMEIP/W	DOMESTICE DISPUTE - IN PROGRESS	1
DOM-PROB	DOMESTIC PROBLEM	83
DRUGALC	DRUG OR ALCOHOL COMPLAINT	21
DRUNKDRIV	DRUNK DRIVER	6
DVO	DOMESTIC VIOLENCE ORDER	3
EMERG TRANS	EMERGENCY TRANSPORT	2
ESCO	ESCORT	183
EVICTION	EVICTION CARRIED OUT	23
FALLS-EMD	FALLS (SUBJECT FALLEN)	72
FIGHT	FIGHT	11
FIGHT-IP/W	FIGHT IN PROGRESS/W-WEAPONS	5
FIRE AL	FIRE ALARM	23
FIRE BRU	BRUSH/GRASS FIRE	6
FIRE CHIM	CHIMNEY FIRE	3
FIRE DUMP	DUMPSTER FIRE	1
		÷

02/23/2015 15:10:25 Page 1 of 3

## HENDERSON-VANCE CO 911 Number Of Calls Report by Complaint

Jurisdiction: HEN-VAN First Date: 12/21/2014

Last Date: 01/20/2015

Complaint		Number
FIRE ELEC	ELECTRICAL FIRE	5
FIRE GRE	GREASE FIRE	2
FIRE SMOKE	SMOKE REPORT	8
FIRE STRUC	STRUCTURE FIRE	
		10
FIRE VEHI FIRE WOODS	VEHICLE FIRE	7
	WOODS FIRE	1
FRAUD	FRAUD/FORGERY	25
FUELSPILL	FUEL SPILL	1
GASLEA	GAS LEAK	2
HARR	HARRASSMENT/THREATS	51
HEADACHE-EMD	HEADACHE	6
HEART-EMD	HEART PROBLEMS - AICD	11
HEMORR-EMD	HEMORRHAGE / LACERATION	20
HOMEINV	HOME INVASION	4
HRPD	HIT & RUN PD	22
HRPI	HIT & RUN PI	1
ILL-DUMP	ILLEGAL DUMPING	5
INSPECTION	FIRE INSPECTION	16
INTPERS	INTOXICATED PERSON	11
INVE	INVESTIGATE AT	704
IPV	IMPROPERLY PARKED VEHICLE	38
JUV	JUVENILE PROBLEMS	28
KIDN	KIDNAPPING/FELONIOUS RESTRAINT	1
LARC	LARCENY - ALREADY OCCURRED	111
LIVEST	LIVESTOCK IN ROADWAY	2
LOIT	LOITERING COMPLAIN	10
LOST	LOST PROPERTY	6
LOUD	LOUD MUSIC	58
MEDICAL	MEDICAL	1
MEN	MENTAL SUBJECT	49
MISS	MISSING PERSON	10
OPEN	OPEN DOOR/WINDOW	11
OVERDOSE-EMD	OVERDOSE / POISONING (INGESTION)	
PANIC	PANIC BUTTON	3
PDAMG	PROPERTY DAMAGE ALREADY OCCUI	1
		89
PDMGIP	PROPERTY DAMAGE IN PROGRESS	1
PREGNANT-EMD	PREGNANCY/CHILDBIRTH/MISCARRIA	5
PROW	PROWLER	34
RAPE	RAPE	2
RECFPI	RECOVERED/FOUND PROPERTY	15
ROBARM	ROBBERY ARMED	6
ROBBERY	ROBBERY	1
RUN	RUNAWAY	4
SHOP	SHOPLIFTER	16
SHOTS	SHOTS FIRED	68
SICK-EMD	SICK PERSON	108
SPEC	SPECIAL ASSIGNMENT	2
STABBING-EMD	STABBING / GUNSHOT / PENETRATING	8
STOLV	STOLEN VEHICLE	6
STROKE-EMD	STROKE (CVA)	11
SUBINCUS	SUBJECT IN CUSTODY	15
SUMMONS	CIVIL / CRIMINAL SUMMONS	5

02/23/2015 15:10:25 Page 2 of 3

## HENDERSON-VANCE CO 911 Number Of Calls Report by Complaint

Jurisdiction: HEN-VAN First Date: 12/21/2014

Last Date: 01/20/2015

Complaint		Number
SUPSUB	SUSPICIOUS SUBJECT	50
SURR	SURRENDER	9
SUSPAC	SUSPICIOUS PACKAGE	3
SUSVEH	SUSPICIOUS VEHICLE	131
TEST	TEST CALL	79
TRAFFIC STOP	VEHICLE STOP	366
TRANSPORT	TRANSPORT	2
TRAUMA-EMD	TRAUMATIC INJURY (SPECIFY IN NARI	7
TREEDWN	TREE DOWN	4
TRES	TRESPASSING SUSPECT	70
UNAUTHVEH	UNAUTHORIZED USE VEHICLE	8
UNCONC-EMD	UNCONCIOUS / FAINTING OR NEAR	33
UNKNOWN-EMD	UNKNOWN PROBLEM (MAN DOWN)	4
WARRANT	WARRANT	846
WATER	WATER RELATED PROBLEM	21
WRIT	WRIT OF EXECUTION	1

Report Total: 4994

02/23/2015 15:10:25 Page 3 of 3

# HENDERSON-VANCE CO 911 Number Of Calls Report by Department (All Units)

 First Date:
 12/21/2014

 Jurisdiction:
 HEN-VAN
 Last Date:
 01/20/2015

	Department	Number	
1	Data with no Department.	110	
2	data error, blank in Department	1	
3	AFTO	3	
4	ARC	1	
5	BERT	4	
6	BVFD	36	
7	CSX	1	
8	CVFD	19	
9	DOT	9	
10	DSS	2	
11	DVFD	12	
12	EM	5	
13	EMS	596	
14	EVFD	14	
15	FOR	2	
16	HFD1	317	
17	HFD2	154	
18	HPD	2244	
19	HVFD	26	
20	KVFD	21	
21	ME	2	
22	PARK	1	
23	PE	3	
24	RIDG	2	
25	SHP	55	
26	STRE	3	
27	TVFD	27	
28	VCAC	72	
29	VCFD	129	
30	VCR	41	
31	VCSO	2081	
32	WATE	20	
33	WVFD	12	

**Total:** 4994

A call with multiple Departments assigned will be counted in the group total for each of these Departments, therefore such calls will be counted more than once. For this reason, the total number of calls may not equal the sum of the group totals

02/23/2015 15:11:54 Page 1 of 1

#### ADMINISTRATIVE AMBULANCE CHARGE-OFFS

#### FOR INFORMATION ONLY

#### FEBRUARY 2015

NAME	DATES OF SERVICE	AMOUNT	REASON
Grace M. Boyd	01/21/2005	150.00	Uncollectible-Statute of
			limitation beyond 10 yrs
Natashia Brown	01/10/2005	168.50	Uncollectible-Statute of
			limitation beyond 10 yrs
Carol A. Bullock-Scott	01/12/2005	435.00	Uncollectible-Statute of
			limitation beyond 10 yrs
Lisa Carr	01/21/2005	409.50	Uncollectible-Statute of
			limitation beyond 10 yrs
Felicia T. Carter	01/14/2005	150.00	Uncollectible-Statute of
			limitation beyond 10 yrs
Tomeka Cozart	01/03/2005	392.50	Uncollectible-Statute of
			limitation beyond 10 yrs
Lashawn DeSouza	01/10/2005	394.00	Uncollectible-Statute of
			limitation beyond 10 yrs
Ann Dudley	01/05/2005 & 01/07/2005	300.00	Uncollectible-Statute of
			limitation beyond 10 yrs
Jose Encarnacion	01/24/2005	375.50	Uncollectible-Statute of
			limitation beyond 10 yrs
Linda H. Everett	01/02/2005	375.50	Uncollectible-Statute of
			limitation beyond 10 yrs
Terrance S. Galloway	01/12/2005	384.00	Uncollectible-Statute of
			limitation beyond 10 yrs
Nathaniel Garner	01/07/2005	475.50	Uncollectible-Statute of
			limitation beyond 10 yrs
Kenneth W. Goode	01/22/2005	475.50	Uncollectible-Statute of
			limitation beyond 10 yrs
David W. Hardee	01/13/2005	68.52	Uncollectible-Statute of
			limitation beyond 10 yrs
Larry E. Hardee	01/09/2005 & 01/13/2005	125.21	Uncollectible-Statute of
			limitation beyond 10 yrs

Frances Hargrove	01/21/2005	392.50	Uncollectible-Statute of
			limitation beyond 10 yrs
Chadwick T. Harris	01/17/2005	75.00	Uncollectible-Statute of
			limitation beyond 10 yrs
Melvin J. Hawkins	01/31/2005	384.00	Uncollectible-Statute of
			limitation beyond 10 yrs
Crystal D. Hedgepeth	01/12/2005	75.00	Uncollectible-Statute of
			limitation beyond 10 yrs
John Higgins	01/25/2005 & 01/29/2005	934.00	Uncollectible-Statute of
			limitation beyond 10 yrs
Melissa M. Hill	01/20/2005	384.00	Uncollectible-Statute of
			limitation beyond 10 yrs
Artelia D. Hope	01/10/2005	75.00	Uncollectible-Statute of
			limitation beyond 10 yrs
Ronnie G. Hunt	01/26/2005	392.50	Uncollectible-Statute of
			limitation beyond 10 yrs
Leroy Jackson	01/01/2005	392.50	Uncollectible-Statute of
			limitation beyond 10 yrs
Preston T. Johnson	01/16/2005	151.50	Uncollectible-Statute of
			limitation beyond 10 yrs
Lucy A. Jones	01/20/2005	150.00	Uncollectible-Statute of
			limitation beyond 10 yrs
Travon Knott	01/17/2005	452.00	Uncollectible-Statute of
			limitation beyond 10 yrs
Richard M. Long	01/08/2005	375.50	Uncollectible-Statute of
			limitation beyond 10 yrs
Edward M. Mason	01/22/2005	68.52	Uncollectible-Statute of
			limitation beyond 10 yrs
Sarah M. McGann	01/02/2005	65.12	Uncollectible-Statute of
			limitation beyond 10 yrs
Tyler Moore	01/17/2005	75.00	Uncollectible-Statute of
			limitation beyond 10 yrs
Willie M. Oakley	01/08/2005	384.00	Uncollectible-Statute of
			limitation beyond 10 yrs
Toria D. Parker	01/25/2005	435.00	Uncollectible-Statute of
			limitation beyond 10 yrs
James H. Pernell	01/10/2005 & 01/20/2005	300.00	Uncollectible-Statute of
			limitation beyond 10 yrs
Barbara H. Perry	01/16/2005	766.50	Uncollectible-Statute of
			limitation beyond 10 yrs

Cornelius T. Perry	01/16/2005	66.82	Uncollectible-Statute of
			limitation beyond 10 yrs
Michael G. Roberts	01/05/2005	418.00	Uncollectible-Statute of
			limitation beyond 10 yrs
Christopher S. Ross	01/12/2005	75.00	Uncollectible-Statute of
			limitation beyond 10 yrs
Patricia A. Royster	01/23/2005	384.00	Uncollectible-Statute of
			limitation beyond 10 yrs
Wynn Sasse	01/13/2005	492.50	Uncollectible-Statute of
			limitation beyond 10 yrs
Janet M. Shields	01/08/2005	367.00	Uncollectible-Statute of
			limitation beyond 10 yrs
Charles I. Sims	01/27/2005	484.00	Uncollectible-Statute of
			limitation beyond 10 yrs
Michael Skiff	01/12/2005	150.00	Uncollectible-Statute of
			limitation beyond 10 yrs
David S. Small	01/07/2005	392.50	Uncollectible-Statute of
			limitation beyond 10 yrs
Ann F. Spence	01/05/2005	156.69	Uncollectible-Statute of
			limitation beyond 10 yrs
Michael Terry	01/18/2005	698.50	Uncollectible-Statute of
			limitation beyond 10 yrs
Jeanette R. Thornton	01/31/2005	518.00	Uncollectible-Statute of
			limitation beyond 10 yrs
Mary E. Thornton	01/11/2005	107.55	Uncollectible-Statute of
			limitation beyond 10 yrs
Dianne Urps	01/22/2005	75.00	Uncollectible-Statute of
			limitation beyond 10 yrs
Daisy Vick	01/20/2005	316.24	Uncollectible-Statute of
			limitation beyond 10 yrs
Roy Williams	01/03/2005	56.69	Uncollectible-Statute of
			limitation beyond 10 yrs
Eddie L. Wilson	01/01/2005	384.00	Uncollectible-Statute of
			limitation beyond 10 yrs
Mardale W. Wynn	01/24/2005	392.50	Uncollectible-Statute of
			limitation beyond 10 yrs
Angela C. Yancey	01/07/2005	87.00	Uncollectible-Statute of
			limitation beyond 10 yrs
Everett York	01/22/2005	526.50	Uncollectible-Statute of
			limitation beyond 10 yrs
	TOTAL	¢ 17 155 26	

TOTAL \$ 17,155.36

Objectives	Outcomes
1. Producers will increase sales of food locally to more agriculturally aware consumers through market development, producer and consumer education, and new farmer and infrastructure support.	<ul> <li>Kerr-Tar Beekeepers Association met for their January meeting with 12 members attending. The educational topic was BeeHive Diseases and insect pests. After the meeting the bee keepers stated that they gained a greater knowledge of Bee diseases and insect pest and how to control diseases and insects in their hives during 2015.</li> </ul>
2. Agricultural producers, workers, food handlers and consumers will adopt safer food and agricultural production, handling, and distribution practices that reduce workplace and home injuries/illnesses, enhance food security, and increase the quality and safety of food that North Carolinians prepare and consume	<ul> <li>Cooperative Extension offered pesticide classes to area farmers so that they could maintain their certification, and also learn the latest recommendations to manage pests while protecting worker health and the environment.</li> </ul>
3. Individuals and groups will acquire leadership and decision making capacities needed to guide and actively participate in local and state organizations.	<ul> <li>4-H Agent was able to attend 4-H Association meeting and Kerr-Tar Youth Council of Governments meetings which focus on leadership development and provide decisions on what programs and services to offer our youth. These meetings help provide me with valuable information that help me in my position as 4-H Agent. The suggested programming examples also foster networking essential to success in this position.</li> </ul>
4. Youth and adults will address community issues and/or challenges through volunteerism.	Youth helped decorate cards for senior citizens that they will give out during the valentine's day holiday. These youth will volunteer some time at a local nursing home to

## [2014 VANCE COUNTY EXTENSION PLAN OF WORK/MONTHLY UPDATE]

January 2015

	hand out cards and pillows for the residents. Youth will also present some of their 4-H projects to these residents.
5. North Carolina's plant, animal and food systems will become more profitable and sustainable.	<ul> <li>Approximately 140 tobacco farmers from a four-county region including Vance attended the annual Good Agricultural Practices recertification meeting and received updates on integrated pest management techniques to manage insects and disease in a safe and environmentally sound manner, plus production updates to enhance efficiency and profitability.</li> </ul>
6. Parents and caregivers will effectively use recommended parenting, self care practices and community resources.	<ul> <li>Parent Educators are busy marketing the upcoming Incredible Years Series schedule to begin February 12, 2015. There are 13 parents registered.</li> <li>Parenting volunteer and former Incredible Years participant Shamieka Thornton nominated for a Prevent Child Abuse North Carolina, Parent Leader Award. Ms. Thornton was also nominated for and received a scholarship to attend the PCANC Learning and Leadership Summit in March. Nominations submitted by the Parenting Education Program.</li> <li>Parent Ambassadors met with United Way to discuss funding and collaboration opportunities.</li> </ul>
7. Futures that Work: School to Career Pathways	Vance County 4-H is preparing to begin the 2nd rotation of the Agriculture Leadership Institute with Vance County Public Schools. This program is meant to encourage youth to look at careers in agriculture as a potential focus.

## [2014 VANCE COUNTY EXTENSION PLAN OF WORK/Monthly update]

January 2015

	Educating them in their ag classroom setting and exposing them to various careers in the field will hopefully encourage youth to explore this as a potential career.
8. Youth and adult program participants will make healthy food choices, achieve the recommended amount of physical activity and reduce risk factors for chronic diseases	
9. Consumers and communities will enhance the value of plants, animals, and landscapes while conserving valuable natural resources and protecting the environment.	Cooperative Extension provided education and outreach on environmentally-responsible gardening and pest control methods through news articles, on-line newsletters, and a weekly radio program.

## **Vance County Emergency Services**

## 1/1/2015 - 1/29/2015

#### **EMS Calls Totals By Station**

Company 9 (Main)	447
Company 1 (Bearpond FD)	88
Dec. 2014 Call Totals	535

#### **EMS Calls By Medical Category**

Abdominal Pain	29
Allergies	3
Animal Bite	4
Assault	8
Back Pain	6
Breathing Problems	62
Burns	0
Cardiac Arrest	17
Chest Pain	47
Choking	3
CO Poisoning / Hazmat	0
Code Stroke	1
Convulsions / Seizure	12
Diabetic Problem	15
Drowning	0
Electrocution	0
Eye Problem	0
Fall Victim	46
Fire Standby	17
Headache	7
Heart Problems	6
Heat/Cold Exposure	0
Hemorrhage/Laceration	16
Industrial Accident	1
Ingestion/Poisoning	2
MCI	0
Not Applicable	9
Not Available	5
Not Known	1
Pain	17
Pregnancy / Childbirth	8
Psychiatric Problems	2
Respiratory Arrest	1
Sick Person	107
Stab/Gunshot Wound	6
STEMI	1
Stroke/CVA	6

#### **EMS Calls By Medical Category (cont)**

Traffic Accident	31
Transfer / Interfacility	0
Trauma, Arrest	1
Traumatic Injury	8
Unconscious / Fainting	16
Unknown Problems	14

#### **EMS Calls By Outcome**

Cancelled	2
Cancelled Enroute	14
Dead at Scene	17
Fire Standby	9
No Patient Found	11
Patient Refused Care	31
Standby	2
Training Chart	0
Treated, Refused transport	52
Treated, Transferred Care	2
Treated, Transported by EMS	389

#### **Fire Calls By Outcome**

Structure Fires (Golden Belt)	0
Vehicle Fires	1
Brush / Woods Fires	0
First Responder	30
Motor Vehicle Accident	5
Mutual Aid	9
Hazardous Materials	0
False Alarms	0
Service Calls	2
Total For Month	47

# Vance County Emergency Service 02/01/2015- 02/25/15 Call Breakdown

#### **EMS Calls Totals By Station**

February 2015 Call Totals	449
Company 1 (Bearpond FD)	88
Company 9 (Main)	361

#### **EMS Calls By Medical Category**

Abdominal Pain	15
Allergies	3
Animal Bite	0
Assault	12
Back Pain	5
Breathing Problems	54
Burns	1
Cardiac Arrest	13
Chest Pain	29
Choking	1
CO Poisoning / Hazmat	0
Code Stroke	1
Convulsions / Seizure	12
Diabetic Problem	7
Drowning	0
Electrocution	0
Eye Problem	0
Fall Victim	48
Fire Standby	22
Headache	8
Heart Problems	1
Heat/Cold Exposure	1
Hemorrhage/Laceration	8
Industrial Accident	0
Ingestion/Poisoning	2
MCI	0
Not Applicable	7
Not Available	14
Not Known	1
Pain	8
Pregnancy / Childbirth	6
Psychiatric Problems	2
Respiratory Arrest	0
Sick Person	97
Stab/Gunshot Wound	3
STEMI	3
Stroke/CVA	5

### **EMS Calls By Medical Category (cont)**

Traffic Accident	24
Transfer / Interfacility	1
Trauma, Arrest	0
Traumatic Injury	6
Unconscious / Fainting	15
Unknown Problems	14

#### **EMS Calls By Outcome**

ALS Assist	1
Cancelled	0
Cancelled Enroute	11
Dead at Scene	16
Fire Standby	9
No Patient Found	14
Patient Refused Care	55
Standby	4
Training Chart	0
Treated, Refused transport	37
Treated, Transferred Care	0
Treated, Transported by EMS	302
Total	449

#### Fire Calls By Outcome

Structure Fires (Golden Belt)	4
Vehicle Fires	1
Brush / Woods Fires	3
First Responder	50
Motor Vehicle Accident	3
Mutual Aid	15
Hazardous Materials	1
False Alarms	0
Service Calls	
Total For Month	77

#### GRANVILLE-VANCE DISTRICT HEALTH DEPARTMENT HEALTH DEPARTMENT REPORT

Program	JANUARY 1-31, 2015 (V)
PRENATAL SERVICES (OB)	188
❖ Pregnancy Care Management (OBCM)	111
❖ Postpartum Home Visits	12
❖ Clinical Services	57
❖ New OBs	8
CHILD HEALTH	118
Child Coordination for Children (CC4C)	99
❖ Newborn Home Visits	12
❖ Clinical Services	7
FAMILY PLANNING	85
❖ Clinical Services	70
❖ Pregnancy Tests	15
HIV TESTS	64
STD TESTS	67
TB TESTING	27
❖ PPD	15
❖ PPD Reading	12
❖ TB Cases	0
❖ TB Contacts tested	0
IMMUNIZATIONS	125
❖ Universal	71
❖ Flu	54
LABORATORY TESTS	612
❖ In-house	276
❖ Reference Laboratories	336
ANIMAL BITES/POSSIBLE RABIES EXPOSURE	3
REPORTABLE DISEASE/INVESTIGATION & SURVEILLANCE	41
VITAL RECORDS	99
❖ Births	41
❖ Deaths	58
❖ Fetal Deaths	0
MISCELLANEOUS GENERAL SERVICES (Allergy shots, B12 Injections, Blood Pressure checks, etc.)	0
HOME HEALTH AGENCY	489
◆ Physical Therapy	138
Occupational Therapy	3
Speech Therapy	0
Skilled Nursing	267
❖ Med Social Worker	4
❖ Aide/Home Health	77
HEALTH EDUCATION AND PROMOTION	4
❖ Meetings, Community Collaboration	4
❖ Presentations/Health Fairs	0
♦ Workshops/Trainings/Girls on the Run Program	0
* Teen PEP (August-June)	Unable to get WIC data at the time
SUPPLEMENTAL NUTRITION PROGRAM FOR WOMEN, INFANTS AND CHILDREN (WIC)	CHADIC to Set 11 to data at the fills



2015	January	CAT
0.4004.040000		
04091010388		
SEVEN SPRINGS DELIGHT		
197 Parham Road	1-6-15 A	
718-775-1414	98	4
04091010331		
RIBEYE STEAKHOUSE OF		
HENDERSON		
2002 Garham Ave	1-6-15 A	
252-213-0076	98.5	3
04091010316		
WAFFLE HOUSE # 1872	1-7-15 A	
1135 Ruin Creek Road	97.5	3
04091010311	- 102	<del>                                     </del>
AYCOCK GRO & GRILL		
2641 Vicksboro Road		
168 William David Harris	1715 ^	
	1-7-15 A	0
492-8554 W	96.5	3
04091010274		
HENDERSON PIT STOP		
1205 W Andrews Ave	1-7-15 A	
252-226-6475	95	3
04091010528		
COLLEGE STATION		
2840 US 158 By-Pass		
131 Ronald Hargrove	1-8-15 A	
492-4073	93.5	3
04091110010		
SOUTHERN VANCE HIGH		
925 Garrett Road		
13 Gail Thomas	1-8-15 A	
Al-		0
430-6005	99.5	3
04091015551		
S&N MART		
1458 Warrenton Road	1-12-15 A	
438-9428	93.5	3
04091110013		
ZEB VANCE ELEM		
4800 Raleigh Road		
14 Cheryl Adcox	1-12-15 A	
492-4242		3
	99.5	3
04091010257		
BIDDIES' EDWARDS GRILL		
1155 E Andrews Ave		
122 Jerry & Ellen Taylor	1-13-15 A	
438-7172	94	3

	2015	January	CAT
	04091010258		
	GATE CITY FOODS		
	601 W Andrews Ave		
	196 R D Robertson	1-15-15 A	
	492-6903	88.5	3
	04091110001		-
	CARVER ELEM		
	987 Carver School Road		
	2 Edith Faulkner	1-16-15 A	
			0
	438-3318	99.5	3
	04001010219		
	04091010318		
	WAFFLE HOUSE # 1876		
	942 W Andrews Ave	1-20-15 A	
	430-0218	98	3
	04091020068		
	BROTHER'S FOOD MART		
	525 S Williams Street		
	039 Abdo Saleh	1-20-15 A	
	492-2088	92.5	3
	04091010037		
	KFC		
	130 Raleigh Road		
	136 Mike Luihn	1-20-15 A	
	492-2342	96.5	3
	04091110011	30.5	3
	LB YANCEY ELEMENTARY		
	311 Hawkins Drive	4 64 4= 4	
	9 Patricia Finch	1-21-15 A	
	438-6923	99	3
	04001010204		
	04091010364		
	LA MAZOICA	10115	
	118 RALEIGH ROAD	1-21-15 A	
_	919-491-8534	99	3
	04091110009		
	EM ROLLINS ELEMENTARY		
	1600 S Garnett Street		
		1	
	5 Faye Adcox	1-22-15 A	
	5 Faye Adcox 438-2189	1-22-15 A 99.5	3
	438-2189		3
	-		3
	438-2189		3
	438-2189 04091110003		3
	438-2189 04091110003 WESTERN VANCE	99.5	3
	438-2189 04091110003 WESTERN VANCE 2785 Poplar Creek Road 431-1448	99.5 1-23-15 A	
	438-2189 04091110003 WESTERN VANCE 2785 Poplar Creek Road	99.5 1-23-15 A	
	438-2189 04091110003 WESTERN VANCE 2785 Poplar Creek Road 431-1448	99.5 1-23-15 A	
	438-2189 04091110003 WESTERN VANCE 2785 Poplar Creek Road 431-1448 04091010374	99.5 1-23-15 A	

2015	January	CAT
04091110012 EO YOUNG ELEMENTARY 6655 Broad Street 6 Esther Alston 492-0996	1-26-15 A 100	3
4091010313 TR'S LOUNGE & GRILL 688 Abbott Road 691-3642	1-26-15 C	3
04091010342 DIXIE GROCERY & GRILL 4730 HWY 39 S	1-26-15 C	3
04091010299 NEW HOPE MINI MART 10289 HWY 39 N 492-5798	1-27-15 A 94.5	3
04091010418 HANNA GROCERY 4742 Raleigh Road 492-8600	1-27-15 A 93.5	3
04091300008 SAVE-A-LOT 967 S Beckford Drive 252-436-0014	1-27-15 A 99.5	3
04091020243 PARTY PIC-UP 655 N Garnett 191 Dawlah M Hauter 438-7333	1-28-15 A 91.5	3
04091110008 PINKSTON STREET ELEM 855 Adams Street 12 Deborah Gupton 438-5948	1-29-15 A 99.5	3
04091110006 NEW HOPE ELEMENTARY 10199 NC HWY 39 N 10 Clarice Mosley 492-2483	1-30-15 A 99.5	3
04091010378 Mama's Country Kitchen & Grill 2345 N. HWY 39 252-498-0516	1-30-15 A 95	4

2015	January	CAT
I= New Business		
C= Closed		
H= Out of Business		
B= Seasonal		
T=Transitional		
*		
Maucy St	Bacucie	
February 11, 20	)15	

#### SEPTIC APPLICATION

DATE SITE PARCEL NO LOT PERMIT											
RECVD			LOT #	APPLICANT	OWNER	EHS	PERMIT ISSUED	PERMIT#	ADDRESS		
1/12/2015	1/23/2015			Carl Boyd II	Same	PO			Mt.Pleasant Ch Rd		
1/16/2015	2/2/2015			Matha Sears	Same	РО			Dick Smith Rd		
1/29/2015	2/2/2015			James Rogers III	Same	РО			Burnside Road		
1/30/2015	1/30/2015	Bristol Meadows	10	Jose Rivera	Same	СН	2/11/2015	8049	Glenview Road		
1/30/2015			NOTES OF MANAGEMENT AND ADMINISTRATION OF THE PARTY OF TH	Jewel Ivey	Same	РО			Glebe Road		
	Me	eucy,	S.	Bacierer					_		
		February 1	1, 201	5							
* PO=pendi	ng owner: n	nore information n									
* PHD=pend	ding H.D.: ir	n process							7.		
P next to pe	ermit numbei	r indicates a pump	systei	m							
TD = Turn [	Down Lot										

#### **WELL APPLICATION**

Name	W1 Evaluated 1/8/2015	W2 Grouting	W4 Head Inspected	W6 Permit Issued New 1/8/2015	W8 Permit Issued Abandonment	•	1	W14 Other Sample	W15 Complaint Investigation	Permit #	Address 133 Glenview Road	Septic Permit #	Date of Request
Amaya, Luis Stallings, Robert	1/20/2015	2/9/2015		1/20/2015						1411	Gillburg Road	8034	1/20/2015
* PO=pending owner: me	ore information	n needed											
* PHD=pending H.D.: in	process												
						111111111111111111111111111111111111111							
	Ma	ucz	80	مرحست	ex								
			11, 2015										

Monthly Activities Report for the Information Technology Department February, 2015
Kevin M. Brown, IT Director.

- 1. Setup Interim County Manager with PC and phone. Enabled new user account and email.
- 2. Setup new Asst. Finance Director with PC and phone. Enabled new user account and email.
- 3. Setup VPN access for Pearson Company to accommodate reappraisal activities.
- 4. Troubleshoot issues with VCSO MDTs/VPN device. Resolved issues by reinstalling Operating System on MDTs.
- 5. Continuing the process of wiping data off of old DSS computers in preparation of donating those PCs to a non-profit redistribution company.
- 6. Ran vendor patch installation on CSI finance server.
- 7. Performed adds/moves to DSS phone system for CPS/DSS new hires and changes.
- 8. Ran several updates at the jail for Java access to the state systems.
- 9. Installed three new phones for new positions hired at CPS.
- 10. Installed new headset cord at DSS to resolve issues with phone voice quality.
- 11. Worked with EDC Director to organize and sort EDC files for better access.
- 12. Diagnosed and fixed issue with the Deeds office network that was causing an outage in their applications and public kiosks.
- 13. Setup new printer at VCSO for use by the detectives office.
- 14. Fixed an issue at the jail with the Inmate ATM by replacing the surge protector.
- 15. Worked with the Senior Center to setup the computer lab for tax training.
- 16. Updated ant-virus servers to the latest version of our enterprise management console.
- 17. Regular monitoring of the main firewall that includes content filtering, intrusion prevention, application control and gateway AV and malware protection.
- 18. Monitor the anti-virus servers for possible virus problems.

- 19. Continue to assist employees in the use of the content management system.
- 20. Continued to perform internal and external network security vulnerability checks.
- 21. Continued daily monitoring of server and firewall logs and backup jobs.
- 22. Helped users upload documents to the CMS and make those documents available to the public.

### **VANCE COUNTY PLANNING & DEVELOPMENT ACTIVITY SUMMARY REPORT** January 25, 2015 - February 23, 2015

CENER	A T	ACT	IVITV

Tune of Activity	Total Records	Fees	Job Cost
Type of Activity			
Violations	2	N/A	N/A
Complaints	6	N/A	N/A
Projects	6	N/A	N/A
Miscellaneous Fees	9	\$62	N/A
Planning Fees	9	\$995	N/A
*Zoning Permits*	27	\$1,355	N/A
Board of Adjustment	0	\$0	N/A
Planning Board / Rezoning	1	\$250	N/A
Mechanical	23	\$1,365	\$85,306
Electrical	22	\$2,040	\$188,315
Plumbing	23	\$1,185	\$17,141
Water Taps	8	\$2,225	N/A
** Building **	54	\$15,666	\$1,454,094
TOTAL ALL ACTIVITY	190	\$25,143	\$1,744,856

### \* ZONING PERMITS BREAKDOWN \*

Residential Zoning Permits Single Family Dwellings Multi-Family Dwellings Residential Additions	Total 7 0 12	Fees \$395 \$0 \$660	
Commercial Miscellaneous	2 0	\$150 \$0	
Sign Cell Tower	0	\$0 \$0	
Perk Test Authorizations Dev Permit (Kittrell) TOTAL ZONING PERMITS	6 0 27	\$150 \$0 \$1,355	

### \*\* RUILDING PERMITS BREAKDOWN \*\*

TOTAL BUILDING PERMITS	54	\$15,666	\$1,454,094
Misc (Residential & Commercial)	1	\$55	\$55
Total Commercial	15	\$8,280	\$920,750
(FS) Fire/Safety	7	\$425	\$870
(OC) Occupancy Change	0	\$0	\$0
(CU) Commercial - Upfit	4	\$4,040	\$430,000
(CA) Commercial - Addition	1	\$55	\$880
(CN) Commercial - New	3	\$3,760	\$489,000
Commercial Building Permits			
Total Residential	38	\$7,331	\$533,289
(Demo) Demolition	0	\$0	\$0
Shingles	10	\$680	\$44,950
Remodel	5	\$1,134	\$146,100
(ADD) Addition	13	\$1,235	\$39,601
(TWMH) Triple Wide Mobile Home	0	\$0	\$0
(DWMH) Double Wide Mobile Home	1	\$255	\$8,000
(SWMH) Single Wide Mobile Home	7	\$2,330	\$23,800
(MOD) Modular	1	\$689	\$114,000
(SFR) Single Family Residential	1	\$1,008	\$156,838
Residential Building Permits	Total	Fees	Job Cost
*** BUILDING PERMITS			

Prepared by: 02/24/2015

Approved by: 12/24/2015

Approved by: 12/24/2015

# **Zoning Permits Subtotal Report**

### **Sorted by Permit Type**

**Report for** 01/26/2015 **to** 02/23/2015

Date	Permit Type	Site Address	Issued to	Project Scope	Fee	
2/05/2015	ZCOMMERCIAL	120 LOUIS WILLIAMS RD	PRICE, ERIC & DEBORAH	WINERY PRODUCTION AREA	75.00	
2/18/2015	ZCOMMERCIAL	444 WOODSWORTH RD	DANCO BUILDERS, INC	NEW 6032 SQ FT CHURCH	75.00	
Permit Ty	pe ZCOMMERCIAL	Total Permits 2		Fees Total	\$ 150.00	
1/27/2015	ZPERKTEST	CHAVIS RD SOUTH	JESSIE LOWRY, JR	PERK TEST 4 BRMS 2 1/2 BATHS	25.0	
1/27/2015	ZPERKTEST	GLENVIEW RD	RIVERA, JOSE MANUEL VILLA	PERK TEST 3 BRMS 2 1/2 BATHS	25.0	
2/06/2015	ZPERKTEST	43 SANDY POINT DR	DIANE B JONES	3 BEDROOMS / 2 BATHS	25.0	
2/09/2015	ZPERKTEST	CLARK LN	CLOPTON, MICHAEL	PERK TEST 2 BRMS 1 BATH	25.0	
2/09/2015	ZPERKTEST	3901 NC 39 HWY SOUTH	NAYELY JIMENEZ	RECERT EXIST SEPTIC 3 BRMS 2	25.0	
2/23/2015	ZPERKTEST	1415 CHAVIS RD SOUTH	PERNELL, CHARLES P &	SEPTIC RECERTIFICATION (2 BDRMS)	25.0	
Permit Ty	pe ZPERKTEST	<b>Total Permits</b> 6		Fees Total	\$ 150.0	
1/26/2015	ZRESADDITION	1161 PETER GILL RD	ZURICK, EDWARD F & LISA M	20 X 20 METAL CARPORT	60.0	
2/02/2015	ZRESADDITION	519 GILLBURG RD	RIGOBERTO PEREZ	8 X 10 FRONT PORCH 8 X 3 REAR	60.0	
2/02/2015	ZRESADDITION	519 GILLBURG RD	EDI SONTES	7 X 20 COVERED TOP FOR 7 X 10 DECK		
2/02/2015	2/02/2015 ZRESADDITION 519 GILLBURG RD		MIGUEL ARTCAGA	10 X 10 UTILITY BUILDING	60.	
2/03/2015	ZRESADDITION	670 BULLOCKSVILLE	JORDAN, EVELYN BULLOCK	16 X 20 DECK	60.	
2/04/2015	ZRESADDITION	25 JORDAN LN	CORIA, OFER HERNANDEZ &	8 X 16 DECK	60.	
2/09/2015	ZRESADDITION	212 DOVES HAVEN LN	B & R MOBILE HOME SET-UP,	ADD 4 X 4 STOOPS	60.	
2/10/2015	ZRESADDITION	925 LYNNBANK RD	WIGGINS, STEVE & NANCY	8 X 10 ROOM ADD & 9 X 24 PORCH	60.	
2/10/2015	ZRESADDITION	519 GILLBURG RD	SHANNON ABBOTT	8 X 10 FRONT PORCH	60.0	
2/10/2015	ZRESADDITION	1765 PETER GILL RD	HEDGEPETH, ALLEN L & LISA	12 X 12 REAR DECK	60.	
2/10/2015	ZRESADDITION	116 HUNTERS RIDGE DR	REBUILDING HOPE, INC.: B	4 X 12 RESIDENTIAL RAMP		
2/11/2015	ZRESADDITION	297 SPRING LN	HARGROVE, RUFUS T &	24 X 26 DETACHED GARAGE	60.	
Permit Ty	pe ZRESADDITION	<b>Total Permits</b> 12		Fees Total	\$ 660.0	
01/27/2015	ZSFR	1581 GILLBURG RD	DREAM HOMES MOBILE HOME	1986 14 X 70 SWMH 2 BRMS 2 BATHS	60.0	
2/02/2015	ZSFR	4346 HICKSBORO RD	WILLIAMS, LEE ROY, JR	1989 14 X 60 SWMH 2 BRMS 2 BATHS	60.	
2/02/2015	ZSFR	91 FLEMINGTOWN LN	RANDY GROSS	1995 12 X 65 SWMH 2 BRMS 1 BATH	60.	
2/13/2015	ZSFR	201 WATERS EDGE LOOP	VALUEBUILD	1 STORY SFR, GARAGE, PORCH	60.	
2/11/2015	ZSFR	141 KELLY RD	CLAYTON HOMES -	I STORY MODULAR, PORCH, DECK	60.	
2/12/2015	ZSFR	CLARK LN	CLOPTON, MICHAEL	1986 14 X 60 SWMH 2 BRMS 1 BATH	60.	
02/12/2015	ZSFR	3901 NC 39 HWY SOUTH	NAYELY JIMENEZ	2007 32 X 48 DWMH 3 BRMS 2 BATHS	35.	
Permit Ty	ype ZSFR	<b>Total Permits</b> 7		Fees Total	\$ 395.0	
			Total Permits: 2	1 Fees Total	\$ 1,35	
			IOIS ICIMITS, SC	, 665 15161	- '	

### **Building Permits Subtotal Report Sorted by PERMIT TYPE CODE**

Owner

Report for 01/26/2015 to 02/23/2015

Site

General

Permit Permit

Report Date 02/24/2015

**Permit** 

**Estimated** 

Project

	de Date_	Address	General Contractor	Name	Scope	Fee	Cost
_				ADDOCTO WILLIEF		\$55.00	\$400.00
D -	01/27/2015	500 J P TAYLOR RD	REBUILDING HOPE, INC.:	ABBOTT, WILLIE F	4X24 RAMP		
D	02/10/2015	925 LYNNBANK RD NORTH	OWNER AS CONTRACTOR:	WIGGINS, STEVE & NANCY	8 X 10 ROOM ADD & 9	\$255.00	\$18,000.00
D	01/26/2015	1161 PETER GILL RD	OWNER AS CONTRACTOR:	ZURICK, EDWARD F & LISA M	20 X 20 METAL CARPOR	\$55.00	\$1,700.00
D	02/10/2015	519 GILLBURG RD	DONALD PEARCE	ALLEN, JERRY & NEWMAN, RUSSELL	FRONT PORCH	\$110.00	\$120.00
)	02/02/2015	519 GILLBURG RD	EDI SONTES	ALLEN, JERRY & NEWMAN, RUSSELL	7 X 20 TOP FOR DECK	\$110.00	\$1,400.00
)	02/02/2015	519 GILLBURG RD	JOSE CARLOS	ALLEN, JERRY & NEWMAN, RUSSELL	8 X 10 FRONT PORCH	\$110.00	\$200.00
D	02/10/2015	116 HUNTERS RIDGE DR	REBUILDING HOPE, INC.:	POLAK, MARGARET A	4XI2 RESID RAMP	\$55.00	\$200.00
D	02/10/2015	1765 PETER GILL RD	OWNER AS CONTRACTOR:	HEDGEPETH, ALLEN L & LISA	12X12 DECK	\$55.00	\$1,200.00
)	02/03/2015	670 BULLOCKSVILLE PARK	OWNER AS CONTRACTOR:	JORDAN, EVELYN BULLOCK	16 X 20 DECK	\$110.00	\$1,294.00
•	02/11/2015	297 SPRING LN	OWNER AS CONTRACTOR:	HARGROVE, RUFUS T & MINNIE	24X26 METAL BLDG	\$55.00	\$7,900.00
)	02/11/2015	900 BRODIE RD	TBA:	BOYD, CHARLES H & MARY K	18X20 METAL SHED	\$100.00	\$5,937.00
)	02/04/2015	25 JORDAN LN	OWNER AS CONTRACTOR:	CORIA, OFER HERNANDEZ & VERONI	8X16 DECK	\$110.00	\$950.00
)	02/09/2015	212 DOVES HAVEN LN	B & R MOBILE HOME SET-UP, INC.:	MORGAN, YVONDA W	2 4 X 4 STOOPS	\$55.00	\$300.00
	02/20/2015	704 GARNETT ST SOUTH	TBA:	STARK, WILLIAM L, JR	COMM HANDICAP RAMP	\$55.00	\$880.00
	02/20/2015 Type Code:		TBA: al Permits: 1	STARK, WILLIAM L, JR Fees Total: \$55.00		\$55.00 Cost Total: \$88	LETTER TO THE PARTY OF THE PART
ermit T							LETTER TO THE PARTY OF THE PART
rmit T	ype Code:	CA Tota	al Permits:1	Fees Total: \$55.00	Estimated	Cost Total: \$88	30.00
rmit T	O2/12/2015	CA Tota  420 ANDREWS AVE EAST	PARRISH FIRE & SAFETY:	Fees Total: \$55.00  HAUTER, SALAH M. M	Estimated Fire Suppression	Cost Total: \$88	\$800.00
ermit T	02/12/2015 02/12/2015	CA Tota  420 ANDREWS AVE EAST 2868 NC 39 HWY SOUTH 444 WOODSWORTH RD	PARRISH FIRE & SAFETY: PARRISH FIRE & SAFETY:	Fees Total: \$55.00  HAUTER, SALAH M. M  NEW DIXIE OIL CORPORATION	Estimated  FIRE SUPPRESSION  FIRE SUPPRESSION  NEW 6032 SQ FT CHURC	\$110.00 \$155.00	\$800.00 \$800.00 \$5,200.00 \$483,000.00
ermit T	02/12/2015 02/12/2015 02/18/2015 7ype Code:	CA Tota  420 ANDREWS AVE EAST 2868 NC 39 HWY SOUTH 444 WOODSWORTH RD  CN Tota	PARRISH FIRE & SAFETY: PARRISH FIRE & SAFETY: DANCO BUILDERS, INC:	Fees Total: \$55.00  HAUTER, SALAH M. M  NEW DIXIE OIL CORPORATION  WOODSWORTH BAPTIST CHURCH  Fees Total: \$3,760.00	Estimated  FIRE SUPPRESSION  FIRE SUPPRESSION  NEW 6032 SQ FT CHURC  Estimated	\$110.00 \$155.00 \$3,495.00	\$800.00 \$800.00 \$5,200.00 \$483,000.00
ermit T	02/12/2015 02/12/2015 02/12/2015 02/18/2015 Cype Code:	CA Tota  420 ANDREWS AVE EAST 2868 NC 39 HWY SOUTH 444 WOODSWORTH RD  CN Tota  1201 DABNEY DR	PARRISH FIRE & SAFETY: PARRISH FIRE & SAFETY: DANCO BUILDERS, INC: Permits: 3	Fees Total: \$55.00  HAUTER, SALAH M. M  NEW DIXIE OIL CORPORATION  WOODSWORTH BAPTIST CHURCH  Fees Total: \$3,760.00  NEW DIXIE OIL CORPORATION	Estimated  FIRE SUPPRESSION FIRE SUPPRESSION NEW 6032 SQ FT CHURC  Estimated  RE WORK SIDING	\$110.00 \$155.00 \$3,495.00 Cost Total: \$48	\$800.00 \$800.00 \$5,200.00 \$483,000.00
ermit T	02/12/2015 02/12/2015 02/18/2015 02/18/2015 Cype Code: 02/20/2015 02/18/2015	CA Tota  420 ANDREWS AVE EAST 2868 NC 39 HWY SOUTH 444 WOODSWORTH RD  CN Tota  1201 DABNEY DR 704 GARNETT ST SOUTH	PARRISH FIRE & SAFETY: PARRISH FIRE & SAFETY: DANCO BUILDERS, INC: al Permits: 3  VANCE CONSTRUCTION: ROBCO MFG. INC	Fees Total: \$55.00  HAUTER, SALAH M. M NEW DIXIE OIL CORPORATION WOODSWORTH BAPTIST CHURCH Fees Total: \$3,760.00  NEW DIXIE OIL CORPORATION STARK, WILLIAM L, JR	FIRE SUPPRESSION FIRE SUPPRESSION NEW 6032 SQ FT CHURC  Estimated  RE WORK SIDING COMM HANDICAP RAMP	\$110.00 \$155.00 \$3,495.00 Cost Total: \$48	\$800.00 \$800.00 \$5,200.00 \$483,000.00 \$16,000.00
ermit T	02/12/2015 02/12/2015 02/12/2015 02/18/2015 Cype Code:	CA Tota  420 ANDREWS AVE EAST 2868 NC 39 HWY SOUTH 444 WOODSWORTH RD  CN Tota  1201 DABNEY DR	PARRISH FIRE & SAFETY: PARRISH FIRE & SAFETY: DANCO BUILDERS, INC: Permits: 3	Fees Total: \$55.00  HAUTER, SALAH M. M  NEW DIXIE OIL CORPORATION  WOODSWORTH BAPTIST CHURCH  Fees Total: \$3,760.00  NEW DIXIE OIL CORPORATION	Estimated  FIRE SUPPRESSION FIRE SUPPRESSION NEW 6032 SQ FT CHURC  Estimated  RE WORK SIDING	\$110.00 \$155.00 \$3,495.00 *Cost Total: \$48 \$100.00 \$100.00	\$800.00 \$800.00 \$5,200.00 \$483,000.00 \$9,000.00 \$16,000.00 \$8,800.00

# **Building Permits Subtotal Report Sorted by PERMIT TYPE CODE**

### Report for 01/26/2015 to 02/23/2015

Report Date 02/24/2015

Permit	Permit de Date	Site Address	General Contractor	Owner Name	Project Scope	Permit Fee	Estimated Cost
OWMH	02/12/2015	3901 NC 39 HWY SOUTH	TBA:	ROBERTSON, STANLEY D	2007 DWMH	\$255.00	\$8,000.00
Permit T	Type Code:	DWMH Tota	l Permits:1	Fees Total: \$255.00	Estimated	Cost Total: \$8,	000.00
FS	01/26/2015	I201 DABNEY DR	OWNER AS CONTRACTOR:	NEW DIXIE OIL CORPORATION	F/S ALE CHECK	\$55.00	\$55.00
FS	02/03/2015	429 VANCO MILL RD	OWNER AS CONTRACTOR:	SNEED, JAMES A & MARY A	FIRE/SAFETY FOSTER	\$95.00	\$95.00
FS	02/18/2015	1045 WILLIAMS ST SOUTH	OWNER AS CONTRACTOR:	ALASHMALI, SABA ABDO-MOHAMMED	FIRE & SAFETY	\$55.00	\$55.00
FS	02/10/2015	6763 RALEIGH RD	OWNER AS CONTRACTOR:	W & W PROPERTIES & RENTALS LLC	ALE CHECK /FS	\$55.00	\$500.00
FS	02/10/2015	5600 TUNGSTEN MINE RD	OWNER AS CONTRACTOR:	PHILADELPHIA BAPTIST CHURCH	FIRE /SAFETY CHURCH	\$55.00	\$55.00
FS	02/13/2015	40 BULLOCKSVILLE PARK RD	OWNER AS CONTRACTOR:	BULLOCK, GENO & EARLENE	FIRE/SAFETY FOSTER	\$55.00	\$55.00
FS	01/26/2015	633 SHEPARDS WAY LN	OWNER AS CONTRACTOR:	WEST CARE FOUNDATION FACILITY	FS/WHOLE COMPLEX	\$55.00	\$55.00
Permit T	ype Code:	FS Tota	l Permits: 7	Fees Total: \$425.00	Estimated Cost Total: \$870.00		
	Cype Code:		l Permits:1			Cost Total: \$55	
MOD	02/11/2015	14I KELLY RD	CLAYTON HOMES - YOUNGSVILLE:	HILLIARD, MARK D & SUSAN G	1 STORY MODULAR, POR	\$689.00	\$114,000.00
Permit T	Type Code:	MOD Tota	l Permits:1	Fees Total: \$689.00	Estimated	Cost Total: \$11	14,000.00
REMODEL	02/06/2015	127 WHITE OAK DR	CARL VICTOR TUCKER:	WELCH, THOMAS B & MILDRED	REPLACE WINDOWS	\$55.00	\$4,100.00
REMODEL	01/29/2015	823 ABBOTT RD	OWNER AS CONTRACTOR:	JONES, ALONZA P, JR& LAWANDA	ADD BRICK TO HOUSE	\$110.00	\$3,000.00
REMODEL	02/04/2015	287 LAKE HAVEN RD	LANEY BROTHERS CONSTRUCTION	BETTS, THOMPSON T, III	REPAIR WATER DAMAGE	\$639.00	\$120,000.00
REMODEL	01/29/2015	96 NIGHTINGALE LN	WALL 2 WALL TRADES CORP	BURCHETTE, QUEEN	BATHROOM REMODEL	\$275.00	\$4,000.00
REMODEL	01/28/2015	411 EAGLE CT	SERVPRO	WATKINS, MILTON G & BARBARA	REPLACE WALLS	\$55.00	\$15,000.00
Permit T	Type Code:	REMODEL Tota	l Permits:5	Fees Total: \$1,134.00	Estimated	Cost Total:\$14	6,100.00
SFR	02/13/2015	201 WATERS EDGE LOOP RD	VALUEBUILD HOMES/LANDMARK HOME:	SHALAUROV, ALEXANDER & IRINA	I STORY SFR, GARAGE	\$1,008.00	\$156,838.00

### **Building Permits Subtotal Report Sorted by PERMIT TYPE CODE**

Report for 01/26/2015 to 02/23/2015

Report Date 02/24/2015

Permit Type Code	Permit  Pate	Site Address	General Contractor	Owner Name	Project Scope	Permit Fee	Estimated Cost	
Permit Type Code: SFR Total Permits: 1				Fees Total: \$1,008.00	Estimated Cost Total: \$156,838.00			
						455.00	<b>010 500 00</b>	
HINGLES (		1520 DABNEY DR	J C CARRILLO ROOFING CO:	ROSEMYR CORPORATION	REMOVE & REPLACE	\$75.00	\$10,500.00	
	01/29/2015	601 ANDREWS AVE WEST	J C CARRILLO ROOFING CO:	SRS OF HENDERSON	REMOVE & REPLACE	\$75.00	\$9,900.00	
HINGLES (	01/30/2015	1798 CYPRESS DR	DURAN ROOFING:	SHERIFF, KELDA S	REMOVE & REPLACE	\$65.00	\$1,500.00	
HINGLES 0	02/06/2015	125 WESTER AVE	HAMLETT INVESTMENTS, LLC:	SOUTHWINDS INVESTMENTS, LLC	REMOVE & REPLACE	\$65.00	\$450.00	
HINGLES (	01/29/2015	724 SOUTHERLAND ST	UBALDO TORES	THE ROGERS GROUP	REMOVE & REPLACE	\$65.00	\$2,000.00	
HINGLES O	01/30/2015	7749 NC 39 HWY NORTH	CORTEZ ROOFING:	BRIGGS, ETTA G & CHARLES W	REMOVE & REPLACE	\$65.00	\$6,500.00	
HINGLES 0	02/11/2015	2008 COKESBURY RD SOUTH	MICHAEL LIMER	BUCHANAN, ANNIE MAE	REMOVE & REPLACE	\$65.00	\$2,000.00	
HINGLES O	01/28/2015	117 VILLAGE DR	HARRIS & SON HOME REPAIR:	MITCHELL, CLARA H	REMOVE & REPLACE	\$65.00	\$4,600.00	
HINGLES (	02/06/2015	925 GARRETT RD	HM PEGRAM JR	VANCE CO BOARD OF EDUCATION	REMOVE & REPLACE	\$75.00	\$4,100.00	
HINGLES (	01/27/2015	5745 NC 39 HWY SOUTH	OWNER AS CONTRACTOR:	CURRIN ENTERPRISE, INC.	REMOVE & REPLACE	\$65.00	\$3,400.00	
ermit Ty	pe Code:	SHINGLES Tota	l Permits: 10	Fees Total: \$680.00	Estimated Cost Total: \$44,950.00			
WMH 0	01/28/2015	1261 AMERICAL RD	B & R MOBILE HOME SET-UP, INC.:	KNOLL TERRANCE PARTNERSHIP	1998 SWMH 65X14	\$210.00	\$8,000.00	
VMH 0	02/02/2015	91 FLEMINGTOWN LN	TBA:	BOBBITT, MALCOM J, JR	1995 12 X 65 SWMH	\$475.00	\$3,000.00	
VMH 0	02/02/2015	24 BROKEN FENCE LOOP LN	TBA:	POYTHRESS ENTERPRISES LLC	SWMH	\$310.00	\$1,300.00	
VMH 0	02/02/2015	4346 HICKSBORO RD	OWNER AS CONTRACTOR:	WILLIAMS, LEE ROY, JR	1989 14 X 60 SWMH	\$420.00	\$8,000.00	
VMH 0	01/27/2015	1581 GILLBURG RD	DREAM HOMES MOBILE HOME SERVIC:	PENDERGRASS, STEVEN R. & ANNA	1986 SWMH 70X14	\$550.00	\$1,500.00	
VMH 0	01/30/2015	1744 STEWART FARM RD	CAROLINA MOBILE CONTRACTORS:	ELLINGTON FARMS LLC	2009 SWMH 66X14	\$210.00	\$1,000.00	
VMH 0	02/12/2015	CLARK LN	TBA:	CLOPTON, MICHAEL	1986 SWMH	\$155.00	\$1,000.00	
Permit Type Code: SWMH Total Permits: 7 Fees Total: \$2,330.00 Estimated Cost Total: \$23,800.00								

**Total Permits Issued: 54** 

**Total Fees Paid: \$15,666.00** 

Total Estimated Cost\$1,454,094

### Combo Permits Summary Report Sorted by Source

**Report for** 01/26/2015 **to** 02/23/2015

**Report Date** 02/24/2015

Permit Catagory		Permit Type	Site Location	Contractor Name	Owner Name	Project Scope	Permit Fee	Estimated Cost
Electrical	01/26/2015	ELECMIN	283 STONEWOOD LOOP LN	AKINS ELECTRICAL CONTRATING:	LAWRENCE, CHARLES W III & DEBO	WIRE GENERATOR	\$55	\$800
Electrical	01/28/2015	ELECMIN	1000 FACET RD	WATSON ELECTRICAL CONST. CO.,:	VARIETY STORES INC	REPLACE SWITCH GEAR	\$625	\$167,000
Electrical	01/29/2015	RE-CONT INSPECTION	708 CARDINAL DR	ABF INVESTMENTS INC.	HASKINS, PHILIP, JR & LISA	POWER CONNECTION	\$55	\$55
Electrical	01/30/2015	ELECMIN	115 YOUNG ST	A/CS ELECTRIC, INC:	KILIAN, LLC	INSTALL NEW LIGHTS	\$100	\$4,300
Electrical	01/30/2015	ELECMIN	3932 WELDON'S MILL RD	OWNER AS CONTRACTOR:	STEVENSON, WILLIAM P	WIRE FENCE BOX	\$55	\$1,000
Electrical	02/02/2015	ELECMIN	2840 US 158 BYPASS	WALTER RILEY SMITH:	HARGROVE, RONALD E	INSTALL BREAKER	\$55	\$100
Electrical	02/04/2015	RE-CONT INSPECTION	185 GUN CLUB RD	TARHEEL WOODCRAFTERS:	EATON, PAMELA G	RECONNECT POWER	\$55	\$55
Electrical	02/05/2015	RE-CONT INSPECTION	332 ROWLAND ST	CENTURY 21 COUNTRY KNOLLS	MEDINA LUIS & VERONICA	RECONNECT POWER	\$55	\$55
Electrical	02/05/2015	ELECMIN	411 EAGLE CT	JAMES CHAMPION'S ELECTRIC SERV:	WATKINS, MILTON G & BARBARA	WIRE BATHROOMS	\$55	\$1,000
Electrical	02/06/2015	RE-CONT INSPECTION	211 HAWKINS DR	OWNER AS CONTRACTOR:	VANCE COUNTY	POWER CONNECT	\$0	\$55
Electrical	02/06/2015	ELECMIN	1517 OAKDALE CIR	CAROLINA COOLING & HEATING INC:	NATIONSTAR MORTGAGE, LLC	REPLACE SERVICE	\$55	\$1,100
Electrical	02/06/2015	ELECMIN	200 BROWNS CREEK LN	OWNER AS CONTRACTOR:	WILSON, FRANK A & NANCY	WIRE CAR PORT	\$55	\$55
Electrical	02/09/2015	ELECMIN	412 TURNER AVE	JAMES CHAMPION'S ELECTRIC SERV:	M D VENTURES, LLC	REPLACE 200 AMP SERV	\$55	\$855
Electrical	02/10/2015	ELECMIN	615 RALEIGH RD	PETROLEUM EQUIPMENT SVS OF WIL:	ALDRICH, C E & MCINNIS, N	REPLACE DISPENSERS	\$200	\$5,000
Electrical	02/10/2015	ELECMIN	3490 RALEIGH RD	A/CS ELECTRIC, INC:	STEWART, T P CO, INC.	REPLACE SERVICE	\$55	\$900
Electrical	02/10/2015	ELECMIN	1001 WATER ST STE B	MICA ELECTRIC:	THOMPSON, HAROLD, SR & CLARA	REPLACE 3 LIGHTS	\$45	\$500
Electrical	02/12/2015	ELECMIN	614 HIGHLAND AVE	JAMES CHAMPION'S ELECTRIC SERV:	FREEMAN, MICHAEL G	REPLACE SERVICE	\$55	\$655
Electrical	02/13/2015	ELECMIN	114 COLLEGE ST NORTH	RICK EDWARDS ELECTRIC:	YOUNG, PHILLIP M	REPAIR OUTSIDE SERVI	\$55	\$400
Electrical	02/13/2015	ELECMIN	924 FARRAR AVE	JAMES CHAMPION'S ELECTRIC SERV:	QUALITY CORNER CORP	REPLACE 100 AMP FUSE	\$55	\$775
Electrical	02/18/2015	ELECMIN	125 PARKER ST	JAMES CHAMPION'S ELECTRIC SERV:	CARROLL, JAMES R & MARIE	WIRE NEW HEAT & AIR	\$55	\$555
Electrical	02/20/2015	ELECMIN	94 MEMORY LN	SANFORD ELECTRIC LLC:	TAYLOR, KEITH AND LAURA	INSTALL 30 AMP	\$55	\$600
Electrical	02/23/2015	ELECMIN	243 BURWELL AVE	J. W. WHITE ELECTRICAL SERVICE:	NASCIMENTO, JOSE ALBERTO	WIRE HOUSE 2600 SQF	\$190	\$2,500
Electrical	Permits	Issued 22	F	ees Total \$2,040.00	Estimated Cost Tot	<b>al</b> \$188,315.00		
Mechanical	01/27/2015	MECHMIN	1280 DAVID AVE	LARRY'S SERVICE COMPANY:	TOWNSEND, RODERICK T & CAROL	HVAC CHANGE OUT	\$55	\$3,500
ZonePro	•				Page 1			

### Combo Permits Summary Report Sorted by Source

**Report for** 01/26/2015 **to** 02/23/2015

**Report Date** 02/24/2015

Permit Catagory	_	Permit Type	Site Location	Contractor Name	Owner Name	Project Scope	Permit Fee	Estimated Cost
Mechanical (	01/28/2015	MECHMIN	918 MEADOW LN	CAROLINA COOLING & HEATING:	MOSS, STEVE ERNIE	REPLACE HEAT PUMP	\$55	\$4,050
Mechanical (	02/03/2015	MECHMIN	401 WILLOWOOD DR	CAROLINA COOLING & HEATING	HILLIARD, RAY T, JR & REGINA	HVAC CHANGEOUT	\$55	\$5,660
Mechanical (	02/03/2015	MECHMIN	209 PERRY ST	RANES HEATING & AIR CON, INC:	EVANS, WILLIAM MARSHALL	RPL OIL FURNACE	\$55	\$3,087
Mechanical (	02/03/2015	MECHMIN	444 VINCENT HOYLE RD	CAROLINA COOLING & HEATING	DELBRIDGE, HAZEL W	HVAC CHANGEOUT	\$55	\$5,325
Mechanical (	02/03/2015	MECHMIN	411 EAGLE CT	LARRY'S SERVICE COMPANY:	WATKINS, MILTON G & BARBARA	VENT EXISTING FAN	\$55	\$350
Mechanical (	02/06/2015	MECHMIN	1517 OAKDALE CIR	CAROLINA COOLING & HEATING:	NATIONSTAR MORTGAGE, LLC	HVAC CHANGE OUT	\$55	\$1,100
Mechanical (	02/06/2015	MECHMIN	156 CHEATHAM MABRY RD	MICHAEL DARRIN EAVES:	CLEATON, MARY ANN	HVAC CHANGE OUT	\$55	\$3,000
Mechanical (	02/06/2015	MECHMIN	746 PINE RIDGE RD	A R E MECHANICAL, LLC:	GRANGER, JONATHAN & KRISTY	HVAC CHANGE OUT	\$55	\$3,250
Mechanical (	02/09/2015	MECHMIN =	12 HUMMINGBIRD LN	ARS:	PEGRAM, CHARLES & CAROL	NEW MINI SPLIT SYS	\$110	\$5,367
Mechanical (	02/09/2015	MECHMIN	1803 VICKSBORO RD	LARRY'S SERVICE COMPANY;	NORWOOD, RICHARD & JOAN	HVAC CHANGE OUT	\$55	\$500
Aechanical (	02/12/2015	MECHMIN	1000 CHESTNUT ST SOUTH	A R E MECHANICAL, LLC:	WEST END SENIOR SCHOOL LLC	HVAC CHANGE OUT	\$55	\$2,250
Aechanical (	02/12/2015	MECHMIN	82 FAIRVIEW DR	CAROLINA COOLING & HEATING:	MILLER, RAYMOND D & DOTTIE	REPLACE UNIT	\$55	\$4,425
Aechanical (	02/13/2015	MECHMIN	1410 LYNNBANK RD NORTH	LARRY'S SERVICE COMPANY:	PROCTOR, MARY NASH	HVAC CHANGEOUT	\$55	\$4,750
dechanical (	02/16/2015	MECHMIN	1812 BROOKRUN RD	CAROLINA COOLING & HEATING:	PARKER, GEORGE R & LOU ANN	HVAC CHANGE OUT	\$55	\$5,110
Aechanical (	02/16/2015	MECHMIN	318 HILLSIDE ALY	OWNER AS CONTRACTOR:	THORPE, JOHN & VIORICA	HVAC CHANGE OUT	\$55	\$3,500
Aechanical (	02/18/2015	MECHMIN	712 HIGH ST	DALE'S HEATING, COOLING & REFRI:	PEACE, JOSEPH	INSTALL GAS PACK	\$55	\$4,937
Aechanical (	02/18/2015	MECHMIN	406 CHESTNUT ST SOUTH	CAROLINA COOLING & HEATING:	PARHAM LIMITED PARTNERSHIP	CHANGE OUT HEAT PUMP	\$55	\$3,150
1echanical (	02/18/2015	MECHMIN	2106 COLEMAN PL	DALE'S HEATING, COOLING & REFRI:	REDDY, PUTLUR R	INSTALL GAS FURNACE	\$55	\$2,500
1echanical (	)2/18/2015	MECHMIN	125 PARKER ST	COMFORT ZONE DESIGNERS:	CARROLL, JAMES R & MARIE	INSTALL 2 TON GAS PA	\$55	\$4,900
fechanical (	02/18/2015	MECHMIN	935 SOUTH CAROLINA AVE	COMFORT ZONE DESIGNERS:	HARRIET BAPTIST CHURCH	CHANGE 5 TON GAS PAK	\$100	\$4,900
Aechanical (	02/20/2015	MECHMIN	527 DR FINCH RD	ARS:	LEWIS, DELORES M	HVAC CHANGE OUT	\$55	\$6,000
1echanical (	02/23/2015	MECHMIN	114 COLLEGE ST NORTH	LARRY'S SERVICE COMPANY	YOUNG, PHILLIP M	HVAC CHANGE OUT	\$55	\$3,695
<b>1echanic</b>	al Permi	its Issued 23		Fees Total \$1,365.00	Estimated Cost To	\$85,306.00		
lumbing (	01/27/2015	PLUBMIN	150 HUNTERS RIDGE DR	SJ HOME INPROVEMENTS	BINKOWSKI, CHARLES D	REPLACE TUB	\$55	\$2,700
ZonePro					Page 2			

### Combo Permits Summary Report Sorted by Source

**Report for** 01/26/2015 to 02/23/2015

**Report Date** 02/24/2015

Permit Catagory	Permit Date	Permit Type	Site Location	Contractor Name	Owner Name	Project Scope	Permit Fee	Estimated Cost
Plumbing	01/27/2015	PLUBVCWD	43 KITTS LANDING LN	KEVIN MALONE PERDUE:	FOSTER ENTERPRISES	VCWD WATER LINES	\$50	\$213
Plumbing	01/27/2015	PLUBVCWD	58 KITTS LANDING LN	KEVIN MALONE PERDUE:	FOSTER ENTERPRISES	VCWD WATER LINES	\$50	\$213
Plumbing	01/27/2015	PLUBVCWD	67 KITTS LANDING LN	KEVIN MALONE PERDUE:	FOSTER ENTERPRISES	VCWD WATER LINES	\$50	\$213
Plumbing	01/27/2015	PLUBVCWD	101 KITTS LANDING LN	KEVIN MALONE PERDUE:	FOSTER ENTERPRISES	VCWD WATER LINES	\$50	\$213
Plumbing	01/27/2015	PLUBVCWD	124 KITTS LANDING LN	KEVIN MALONE PERDUE:	FOSTER ENTERPRISES	VCWD WATER LINES	\$50	\$213
Plumbing	01/27/2015	PLUBVCWD	131 KITTS LANDING LN	KEVIN MALONE PERDUE:	FOSTER ENTERPRISES	VCWD WATER LINES	\$50	\$213
Plumbing	01/27/2015	PLUBVCWD	150 KITTS LANDING LN	KEVIN MALONE PERDUE:	FOSTER ENTERPRISES	VCWD WATER LINES	\$50	\$213
Plumbing	01/27/2015	PLUBVCWD	155 KITTS LANDING LN	KEVIN MALONE PERDUE:	FOSTER ENTERPRISES	VCWD WATER LINES	\$50	\$213
Plumbing	01/27/2015	PLUBVCWD	180 KITTS LANDING LN	KEVIN MALONE PERDUE:	FOSTER ENTERPRISES	VCWD WATER LINES	\$50	\$213
Plumbing	01/27/2015	PLUBVCWD	187 KITTS LANDING LN	KEVIN MALONE PERDUE:	FOSTER ENTERPRISES	VCWD WATER LINES	\$50	\$213
Plumbing	01/27/2015	PLUBVCWD	197 KITTS LANDING LN	KEVIN MALONE PERDUE:	FOSTER ENTERPRISES	VCWD WATER LINES	\$50	\$213
Plumbing	01/27/2015	PLUBVCWD	203 KITTS LANDING LN	KEVIN MALONE PERDUE:	FOSTER ENTERPRISES	VCWD WATER LINES	\$50	\$213
Plumbing	01/27/2015	PLUBVCWD	227 KITTS LANDING LN	KEVIN MALONE PERDUE:	FOSTER ENTERPRISES	VCWD WATER LINES	\$50	\$213
Plumbing	01/27/2015	PLUBVCWD	253 KITTS LANDING LN	KEVIN MALONE PERDUE:	FOSTER ENTERPRISES	VCWD WATER LINES	\$50	\$213
Plumbing	01/27/2015	PLUBVCWD	KITTS LANDING LN	KEVIN MALONE PERDUE:	FOSTER ENTERPRISES	VCWD WATER LINES	\$50	\$213
Plumbing	01/28/2015	PLUBMIN	2868 NC 39 HWY SOUTH	PUBLIC SERVICE COMPANY OF NORT:	NEW DIXIE OIL CORPORATION	GAS PIPING	\$55	\$800
Plumbing	01/30/2015	PLUBMIN	7139 BROAD ST	R K & B PLUMBING:	MIDDLEBURG COMMUNITY HOUSE	LINE CONNECTION	\$55	\$1,000
Plumbing	02/03/2015	PLUBMIN	3405 CAMERON DR	MOSLEY PLUMBING CO:	CLOPTON, CHARLES L & GAYLE	REPLACE WATER LINE	\$55	\$1,040
Plumbing	02/06/2015	PLUBMIN	644 VICKSBORO RD	REBATH OF THE TRIANGLE:	WILLIAMS, ANGELA P	CONVERT TUB/SHOWER	\$55	\$7,106
Plumbing	02/12/2015	PLUBMIN	439 J P TAYLOR RD	PUBLIC SERVICE COMPANY OF NORT:	PERKINSON, TERRY L & LISA	GAS PIPING	\$55	\$800
Plumbing	02/20/2015	PLUBVCWD	294 HAMP FALKNER RD	OWNER AS CONTRACTOR:	STEVENSON, LINDA F & CHAD	VCWD WATER LINES	\$50	\$300
Plumbing	02/23/2015	PLUBMIN	420 ANDREWS AVE EAST	LARRY'S SERVICE COMPANY:	HAUTER, SALAH M. M	INSTALL GAS LINE	\$55	\$200
Plumbing	g Permi	ts Issued 23		Fees Total \$1,185.00	Estimated Cost To	\$17,141.00		
	Permi	ts Issued 68		Fees Total \$4,590	Estimated Cost Tot	al \$290,762		

Page 3

# **Water Tap Report**

Report for 0	1/26/2015 to	02/23/2015				Report Date 02/2	4/2015
Notification Number	Notification Date	Notification Type	Property Parcel Number	Property Location	Owner Name	Type of Tap	Tap Fee
U2015-0118	02/02/20	WATER TAP	0377A02001	337 FLANAGAN RD	JACOBS, TIMOTHY LEE &	DRY TAP	\$0
U2015-0158	02/11/20	WATER TAP	0372B01005	146 BUOY DR	HUNTER, O ELSIE	WATER TAP	\$125
U2015-0159	02/11/20	WATER TAP	0405 01019	141 KELLY RD	HILLIARD, MARK D & SUSAN G	WET TAP	\$125
U2015-0171	02/12/20	WATER TAP	0401 03033	122 TORRI DR	AGUILAR, JUAN PABLO	WET TAP	\$125
U2015-0178	02/13/20	WATER TAP	0372B01039	545 PORT DR	T-WEL & ASSOCIATES, LLC	WET TAP	\$125
U2015-0179	02/13/20	WATER TAP	0372B01034	721 PORT DR	T-WEL & ASSOCIATES, LLC	WET TAP	\$125
U2015-0187	02/16/20	WATER TAP	0354C01034	138 US GRANT CT	GUIN, DANIEL W & FAYE	DRY TAP	\$800
U2015-0206	02/23/20	WATER TAP	0205 01052	557 WILLOW CREEK RUN	CATHCART, CORNELIUS	DRY TAP	\$800
				Summary			

**Notifications Issued:** 

Water Tap Fees Total: \$2,225.00

#### Recreation/Parks

### January 2015

### **Recreation Program Summary**

### A. RECREATION PROGRAM DIVISION

### **Youth Athletics**

Youth Boys & Girls Basketball Summary:

SPORT	GAMES	PRACTICES	SPECTATOR HOURS	PARTICIPANT HOURS	COACHES MEETINGS	NUMBER OF PLAYERS
Basketball	91	112	6790	5320	0	224

### **Adult Athletics**

No Adult athletic programs were budgeted for 2013/14.

### **Recreation Programs**

- Golden Age Club conducted three weekly meetings of the Golden Age Club including a trip to the North Carolina Museum of History and Cameron Village in Raleigh with a total monthly attendance for the group of 25 members.
- Visually Impaired Program (VIP) this program works with visually impaired citizens and volunteers, and provided recreational activities including a support group meeting, bingo and a trip to Target in Wake Forest with a monthly attendance of 17 VIPs.
- Special Olympics Held 4 basketball practices for 16 athletes. Took the 2, 3-on-3 basketball teams to Chapel Hill for the Regional Series event where they played 2 games each. Also took the teams to High Point for the Regional Qualifier event where they played 2 games each. Had a planning meeting for the upcoming Polar Plunge Fundraiser.
- Attended the monthly Senior Center Advisory Council meeting.
- Rec Players rehearsals began for the fundraiser Songs for a New World with a cast of 12.

### **Aycock Recreation Center**

• The Aycock Recreation Department is helping the city and county start an employee wellness program. The Aycock Recreation Department is providing free memberships to all city and county employees. There were a total of 18 registered city members and 51

registered county members for the month of January. There were a total of 67 Vance County School employees registered for the month of January.

- TOWN (Taking off Weight Now) group meets on Friday mornings with a total of 60 participants for the month.
- Scheduled 1 Facility rentals for a total of 3 hours of usage and a total of 100 participants
- Scheduled 3 community/non-profit meeting for a total 9 of hours of usage and a total of 70 participants.
- Vance Charter scheduled 14 facility rentals for a total of 28 hrs. and a total of 560 participants.
- VGCC scheduled 2 facility rentals for a total of 9hrs. and a total of 100 participants
- Total of 1341 citizens visited/used the Center for the month (Excludes numbers for rentals/meetings/classes, aquatics events, and youth athletics.
- On January 30th the center held a walk thru class for the upcoming SLIDE N GLIDE FITNESS CLASS starting on February 9th thru March 20th on Mondays at 7-7:45. (New Program)

### **Aquatics**

- Water Aerobics Class was held 23 times with a total of 231 participants.
- A total of 2 rentals were scheduled with 3 hours of usage and 35 participants.
- Practice was scheduled for 7 swim team 32 times with 442 participants and 40.3 hours of usage.
- School groups were scheduled 5 times with 6 hours of usage and 159 participants.
- Swim meets were hosted at the Aycock Pool 3 times with Northern Vance and Franklinton High School hosting, 11 teams were in attendance with 240 participants and 12 hours of usage.

### **Special Events**

• Youth Services Program Coordinator (Gregory Kelly, Shantel Hargrove) coordinated and transported 24 youth/teens to North Carolina Central University basketball game on January 24, 2015. 3 parent volunteers participated in this event.

### Community Engagement:

• None participated in this month.

### **B. YOUTH SERVICES DIVISION**

### Community Service/Restitution

- There was one new admission and no terminations for January.
- Aycock Recreation Center and Old Aycock Gym were the work sites used for youth completing community service hours.

# <u>Conflict Management Services & Project Youth Outreach – Interpersonal Skills/Guided Growth Program</u>

- Five schools are participating in PYO so far this year: Dabney, New Hope and EM Rollins Elementary Schools and both middle schools. Groups have been working on Module 1 Self Evaluation Activities.
- One youth successfully completed all six of his Anger Management classes in January. There is one pending referral for services to start in February.

### Teen Court

- One case was scheduled for January but ended up being a no show case.
- Teen Court teams met two days a week after school to prepare for the upcoming NC Teen Court Summit to be held in New Bern March 6-8, 2015.

### COMMUNITY INVOLVEMENT/TRAINING

- Numerous community board participation by staff: United Way, Safe Kids, System of Care Five County Community Collaborative, Boys & Girls Club, Juvenile Crime Prevention Council, Kerr-Tar Council of Governments WIA Youth Council and Judicial Attendance Council.
- Greg Kelly and Shantel Hargrove attended the NC Teen Court Winter Conference in Smithfield January 22 and 23.

# Vance County Department of Social Services The County Department of Social Services The County Department of Social Services

### as of January 2015

(58.33% of the year complete)

Expense	Budgeted 2014-2015	191918	Spent Oct-14	Spent Nov-14	 Spent Dec-14		Spent Jan-15	CONT.	Spent To Date	% Spent YTD	% Spent 13/14 YTD
DSS All Departments	\$ 11,108,347	\$	857,800	\$ 824,752	\$ 973,751	\$	1,221,959	\$	6,155,456	55.4%	42.8%
Revenues All Departments	\$ 7,658,604	\$	572,147	\$ 563,024	\$ 635,385	\$	713,490	\$	4,291,174	56.0%	45.8%
County Funding	\$ 3,449,743	\$	285,654	\$ 261,728	\$ 338,365	\$	508,468	\$	1,864,282	54.0%	44.3%
Senior Center											
All Departments	\$ 827,526	\$	63,498	\$ 60,546	\$ 60,531	\$	60,917	\$	420,815	50.9%	42.1%
Revenues All Departments	\$ 377,250	\$	63,935	\$ 1,209	\$ 63,359	\$	2,639	\$	223,294	59.2%	45.3%
County Funding	\$ 450,276	\$	(438)	\$ 59,336	\$ (2,828)	\$	58,279	\$	197,521	43.9%	39.7%
						-					

### PERSONNEL REPORT February 10, 2014

### **New Hires:**

- Shirley Furr has been appointed as the Income Maintenance Tech in the Family and Children's Medicaid Unit effect February 2, 2015.
- Pamela LeMay has been appointed as a SW IA&T in the CPS Unit effective February 9, 2015.

### **Promotions:**

- Sherry Reed has been promoted to a Processing Assistant V in the Child Support Unit.
   Ms. Reed previously served as the Office Assistant IV in that unit.
- Amanda Hicks has been promoted to an Income Maintenance Supervisor in the Support Services Unit. Ms. Hicks previously served as the Medicaid Transportation Coordinator in that unit.

### Resignations:

None

### **Vacant Positions:**

- SW III, Foster Care/Adoptions Unit (Toni Richardson)
- IM Supervisor II, Adult Services Unit, reposting (Linnoya Williams-Royster)
- IMC II, Food and Nutrition Unit (Crystal Reeder)
- SW Supervisor III, CPS Unit (Meredith Houchins)
- IM II, Transportation Coordinator, Support Services (Amanda Hicks)
- Office Assistant IV, Child Support (Sherry Reed)

# Food and Nutrition Statistics FY 2014-2015

FY 2014-2015	JULY	AUG	SEP	OCT	NOV	DEC	JAN	FEB	MAR	APR	MAY
Age 0-5	2,211	2,122	2,162	2,243	2,243	2,137	2,195				
Age 6-11	2,174	2,020	2,095	2,163	2,159	2,052	2,136				
Age 12-15	1,250	1,191	1,197	1,267	1,286	1,199	1,240				
Ages 16-17	496	460	479	508	516	476	497				
Ages 18-20	637	593	612	640	644	592	624				
Ages 21-30	2,386	2,240	2,273	2,399	2,402	2,248	2,342				=
Ages 31-40	1,679	1,603	1,638	1,723	1,725	1,647	1,717				
Ages 41-50	1,553	1,499	1,534	1,586	1,576	1,486	1,525				
Ages 51-60	1,366	1,333	1,343	1,385	1,377	1,321	1,350				
Ages 60 and over	1,360	1,330	1,364	1,398	1,392	1,366	1,395				
New Applications	239	357	374	403	325	377	316				
Completed Applications		338	396	407	325	380	378				
Recertifications	1,019	1,103	1,174	1,105	1,100	1,205	1,032				
Average number of days to											
complete applications	14	12		14	12	13	14				
Benefit Accuracy	100%	100%	100%	100%	100%	100%	100%				
Total number of cases	7,835	7,835	7,848	7,901	7,859	7,822	7,822				
Total number of											
participants (individuals)	15,381	15,381	15,394	15,449	15,409	15,295	15,295				
FNS Benefits Issued	\$1,826,929	\$1,826,929	\$1,830,940	\$1,910,530	\$1,905,727	\$1,876,763	\$1,876,763				

# Food and Nutrition Goals FY 2014-2015

FY 2014-2015	JULY	AUG	SEP	OCT	NOV	DEC	JAN	FEB	MAR	APR	MAY	JUNE
By 6/30/15, the monthly												
accuracy rate for FNS				Ħ								
payments will average 90%	100%	100%	100%	100%	100%	100%	100%					
By 6/30/15, 100% of												
emergency applications will												
be processed within the 7												
day time frame.	100%	100%	100%	100%	100%	100%	100%					
By 6/30/15, 97% of normal												
applications will be			!									
processed within the 30 day												
time frame.	100%	100%	98.77%	100%	100%	100%	100%			ļ	ļ	
By 6/30/15, the average												
processing time for each					:							
normal application will be												
15 days.	14	12	12	14	12	13	14					
By 6/30/15, senior												
participation in the FNS												
program will increase by												
2%.		-2.20%	0.29%	2.70%	2.35%	0.44%	3.90%					
								l				

# Family and Children Medicaid Statistics FY 2014-2015

FY 2014-2015	JULY	AUG	SEP	OCT	NOV	DEC	JAN	FEB	MAR	APR	MAY	JUNE
Total number of applications												
taken.	127	116	116	109	297	294	295					
Total number of applications												
processed		108			66	66	66			ļ		
Total number of												
recertifications processed	768		567							ļ		
Total number of cases.	6,466	6,420	6,385	7,718	12,540	13,022	14,817			ļ		
Total number of recipients												
(individuals) receiving												
benefits	9,749	10,918	11,012	10,929	13,864	15,412	15,827					
Total number of individuals 0												
21 receiving benefits.	4,516	7,484	7,662	8,957	8,760	9,272	9,211					
Total number of individuals												
22 and over receiving												
benefits.	1,950	3,434	3,390	1,972	4,067	6,140	6,352			1		
Average processing time in	 											
days										<del>                                     </del>		
												<del></del>
Processing times are not												
available. Statistics for												
January are a combination of			İ									
F&C and Adult MA except												
for individual 0-21.												
										-		ļ
							<u> </u>			<u> </u>		
											<u> </u>	
					<u> </u>							1

# Family and Children Medicaid Goals FY 2014-2015

FY 2014-2015	JULY	AUG	SEP	OCT	NOV	DEC	JAN	FEB	MAR	APR	MAY	JUNE
By 6/30/15, the average						-						
processing time per										20		
application will not exceed							:					
45 days.	:	97.90%		100%		100%	100%					
By 6/30/15, 90% of all											1	
applications will be												
completed on time.												
By 6/30/15, 95% of all												
recertifications will be												
completed on time.		98%	97.00%	99%								
By 6/30/15, all staff members												
working on the application												
team will be able to process a							=					
MAGI application.	2	5	5	6	6	7	7					
* Number of applications and												
recertifications processing												
times for both are not												
available.						<u></u>						

# Adult Medicaid Statistics FY 2014-2015

FY 2014-2015	JULY	AUG	SEP	OCT	NOV	DEC	JAN	FEB	MAR	APR	MAY	JUNE
Total number of applications												
taken.	103	75	113	74	297	294	295					
Total number of applications												
processed	87	237	237	47	66	66	66					
Total number of reviews											-	
processed	199	212	208	169	206	294	743					
Total number of												
recipients(individuals)												
receiving benefits	4,809	4,597	4,671	4,620	13,864	13,022	14,817					
Average processing time in												
days	57	70	74	32								
				_								
Processing times are not												
available.Statistics for												
January are a combination of												
Adult MA and F&C MA.												
										ļ		
									<u> </u>	-		
											<u> </u>	<u> </u>

# Adult Medicaid Goals FY 2014-2015

FY 2014-2015	JULY	AUG	SEP	OCT	NOV	DEC	JAN	FEB	MAR	APR	MAY	JUNE
By 6/30/15, the average												
processing time per												
application will not exceed												
65 days.		97.70%		100%	100%	100%	100%					
By 6/30/15, 90% of all										_		
applications will be												
completed on time.		62.40%		83%	100%							
By 6/30/15, 95% of SA												
applications will be										1		
completed on time.	100%	100%	100%	100%	100%	100%	100%					
By 6/30/15, the approval												
accuracy rate will be 90% or												
more.											ļ	
By 6/30/15, 95% of all												
reviews will be completed											ļ	
timely.		99.50%	97.60%	97%	100%	28%	50%					
By 6/30/15, all staff members												
on the applications team will								:				
be able to process an Adult												
Medicaid application.	4	4	5	5	5	6	6					

# Work First (Cash) Statistics FY 2014-2015

FY 2014-2015	JULY	AUG	SEP	OCT	NOV	DEC	JAN	FEB	MAR	APR	MAY	JUNE
Total number of Work First												
clients receiving cash benefits	246	222	230	235	252	244	235					
Benefit Diversion cases												
(short-term assistance)	78	58	66	62	77	81	73					
Child-Only cases (must meet												
child well-being goals)	141	145	136	145	137	135	131					
Payment II cases (persons in												
WF who must meet monthly												
performance goals)	27	19	28	28	38	28	31					
Total number of new												
applications	28	27	34	39	45	43	30					<u> </u>
Total number of reviews												
completed	22	13	11	24	8	8	12		ļ			
Average processing time in												
days	7	7	8	7	7	7	4					
												1
					ļ							
				<u> </u>								

# Work First (Cash) Goals FY 2014 -2015

FY 2014-2015	JULY	AUG	SEP	OCT	NOV	DEC	JAN	FEB	MAR	APR	MAY	JUNE
By 6/30/15, 98% of all												
applications will be							:					
processed within the 45 day												
time-frame.	100%	100%	100%	100.00%	100%	100%	100%					
By 6/30/15, 97% of all				:								
reviews will be processed												
within the 45 day time-frame.	100%	100%	100%	100%	100%	100%	100%					
By 6/30/15, 100% of the staff												
members in the Universal												
Training Team will know												
how to take a WF application												
and process a review.												
	1	1	1	1	1	1	1					<del>  </del>
		ļ							<u> </u>			

# **Support Services Statistics FY 2014-2015**

FY 2014-2015	JULY	AUG	SEP	OCT	NOV	DEC	JAN	FEB	MAR	APR	MAY	JUNE
Total number of Spanish												
Interpreting units	179	177	188	61	124	144	204					
Number of Spanish												
Interpreting units-Adult	· · · · · · · · · · · · · · · · · · ·											
Services	2	5	8	1	0	2	5					
Number of Spanish												
Interpreting units-Child												
Support	10	8	11	0	8	9	6					
Number of Spanish												
Interpreting units-Children's												
Services	7	3	8	0	1	10	5					
Number of Spanish												1
Interpreting units-Food and												
Nutrition	91	74	67	22	44	47	63					
Number of Spanish												
Interpreting units-Emergency		<u>.</u>										
Assistance	2	3	0	1	0	4	0					
Number of Spanish												
Interpreting units-Medicaid	64	75	78	21	63	55	94					
Number of Spanish												
Interpreting units-Senior												
Center	0	0	0	0	0	2	2					
Number of Spanish												
Interpreting units-Work First	3	4	3	1	8	12	16					
Number of Spanish												
Interpreting units-											-	
Transportation	0	1	11	1	0	1	0					
Number of Spanish												
Interpreting units-Daycare	0	1	0	0	0	2	2					
Number of forms translated		2	8	2	10	11	11			ii ii		

# **Support Services Statistics FY 2014-2015**

Number of Fluent							
translations			3	:			

# **Services Support Statistics FY 2014-2015**

FY 2014-2015	JULY	AUG	SEP	OCT	NOV	DEC	JAN	FEB	MAR	APR	MAY	JUNE
Total number of clients who												
received Medicaid												
Transportation Services	521	539	578	508	464	499	435					
Total number of Program												
Integrity referrals evaluated		;			:							
timely.	100%	100%	100%	100%	100%	100%	100%					
Total number of Clients												
coming to DSS (Ruin Creek)	2,391	2,267	2,593	2,454	2,226	2,377	2,186					
Clients (FNS)	239	266	244	268	203	207	282					
Clients (Family and Children												
Medicaid)	127	116	116	109	93	114	114					
Clients (Adult Medicaid)	88	75	91	74	69	85	80					
Clients (Special Assistance												
and Long Term Care)	6	10	6	14	4	16	5					
Clients (Federal Marketplace												
ACA)	1	0	3	0	35	40	44					
Clients (Work First)	28	27	33	24	46	42	27					
Clients (LIS Electronic												
Applications)	8	8	16	11	2	2	6					
Drop Box Mail (units)	1,120	919	935	1,017	943	1,086	1,020					
Drop Off Mail (units)	964	949	944	1,108	951	1,167	1,208					
Applications given out (units)	69	107	66	64	65	68	76					
FNS recertifications given												
out (units)	110	106	100	104	65	104	106					
Fishing Licenses given out												
(units)	57	57	29	38	28	2	18					
				<u> </u>								

# Child Support Services Goals FY 2014-2015

FY 2014-2015	JULY	AUG	SEP	OCT	NOV	DEC	JAN	FEB	MAR	APR	MAY	JUNE
By 6/3015, the paternity												
establishment rate will be at												
100%.	89.69%	90.24%	91.18%	91.46%	92.05%	92.64%	93.40%					
By 6/30/15, the cases under												
order rate will be at 88%.	90.34%	90.58%	90.62%	90.82%	91.06%	91.46%	91.52%					
By 6/30/15, the actual												
collections rate will be at											İ	
98%	8.03%	15.95%	24.03%	32.25%	39.77%	48.10%	55.57%					
By 6/30/15, 83% of court												
ordered cases will include												
medical insurance enrollment												
for the children on the case.	93.59%	93.40%	93.68%	93.63%	92.86%	92.00%	91.10%					

Child Support Services Statistics FY 2014-2015

			Chil		ort Serv	ices Sta	tistics F		F-2015			
FY 2014-2015	JULY	AUG	SEP	OCT	NOV	DEC	JAN	FEB	MAR	APR	MAY	JUNE
Total number of cases												
open in ACTS												
(established or not)	3,518	3,505	3,475	3,463	3,462	3,448	3,438		<u></u>			
Total number of cases			17			·						
above that are in												
enforcement (current												
orders)	3,220	3,203	3,185	3,186	3,183	3,167	3,168					
Total number in												
establishment	269	266	257	240	240	238	228					
Total number in												
locate status	288	292	281	271	249	237	224					
Total number in need												
of paternity												
establishment	59		I	L								
Actual Collections	\$413,326	\$407,510	\$415,916	\$423,286	\$386,588	\$428,878	\$384,579					
Incentive Dollars												
Collected	\$0.00	\$0.00	\$335.00	\$6,777.00	\$6,777.00	\$6,777.00	\$6,777.00					
												ļ
												ļ
												ļ
										ļ		
											<u> </u>	
									<u> </u>			

# Adult Services Statistics FY 2014-2015

FY 2014-2015	JULY	AUG	SEP	OCT	NOV	DEC	JAN	FEB	MAR	APR	MAY	JUNE
Total number of APS reports												
screened (Intake)	3	10	10	3	1	6	7					
Total number of APS reports												
accepted	1	7	4	2	1	4	6					
Total number of open cases	3	10	11	5	6	6	8					
Total number of cases closed	0	0	5	2	2	0	6					
Total number of DSS wards												
(guardianship cases)	8	9	8	8	8	8	9					
Total number of clients in the												
Community Alternative												
Program (CAP)	44	44	43	43	43	43	43					
Total number of MAC cases	5	7	10	8	9	9	8					
Total number of clients												
receiving In-Home Aide												
Services	17	17	17	18	18	18	17					
Total number of				,								
Representative Payee cases	11	12		12	12	12	12					
SA-IH cases (MAC)	57	56	57	57	59	59	58					

# Adult Services Goals FY 2014-2015

FY 2014-2015	JULY	AUG	SEP	OCT	NOV	DEC	JAN	FEB	MAR	APR	MAY	JUNE
Initiate evaluations of all												
screened in reports												
complaints of abuse, neglect,											l <del>.</del>	
and/or exploitation within 72											!	
hours 100% of the time.	100%	100%	100%	100%	100%	75%	100%					
Initiate immediately all												
screened in reports alleging												
danger or death 100% of the												
time.	N/A	N/A	N/A	0	0	N/A	NA					
Complete evaluations and												
make case decisions within												
the required 30-45 day time												
frame after the initial report		!										
date 100% of the time.	100%	100%	8/100%	100%	100%	0%	5/100%					
At least 90% of individuals												
substantiated for abuse,												
neglect, or exploitation		l.						:				
consent to services.	100%	100%	0%	100%	0%	N/A	1/100%					
Conduct at least one on-site												
visit to every family and adult												
care facility every month to												
ensure residents receive a												
minimum level of care.	50%	100%	4/100%	100%	100%	0%	100%					
DSS will initiate an												
investigation into all facility												
care resident complaints				<u> </u> 								
within 5 working days.	0	0	0	0	100%	100%	N/A					
DSS will ensure that 100% of												
our wards have a complete												
medical exam at least once a												
year.	0	0	1/100%	100%	100%	1/100%	NA					

# Work First Employment Services Statistics FY 2014-2015

FY 2014-2015	JULY	AUG	SEP	OCT	NOV	DEC	JAN	FEB	MAR	APR	MAY
Total number of Work First											
open cases	124	102	133	145	123	130	95				
Total number of new Work											
First assessments completed	138	101	132	130	101	89	75				
Total number of Work First											
clients entering employment	23	17	25	27	28	12	16				
Total number of Work First											
Emergency Assistance				i							
applications	57	71	54	44	26	39	70				
Total Work First Emergency											
Assistance spending	\$10,260.40	\$10,406.57	\$8,353.39	\$6,234.48	\$1,733.79	\$3,492.76	\$7,323.43				
Total number of Crisis											
Intervention Program (CIP)											
applications	182	93			383	312	288				
Total CIP spending	\$28,564.82	\$12,237.72	\$11,997.47	\$4,312.54	\$70,529.49	\$47,139.75	\$47,821.12				
Total number of Low Income								ļ			
Energy Assistance Program											
(LIEAP) applications	0	0	0	0	0	631	973				
Total LIEAP spending	\$0.00	\$0.00	\$0.00	\$0.00	\$0.00	\$151,100.00	\$272,400.00				
Total number of Wake Round											
Up, Energy Neighbor, and											
General Assistance											
applications	22	23	20	17	14	18	25		ļ		
Total Spending in categories											
above.	\$1,509.56	\$2,572.84	\$2,175.33	\$1,625.63	\$1,731.62	\$1,337.61	\$2,650.13				
Total number of families			1								
utilizing child care subsidies	309	302	292	276	298	323				ļ	
Total number of children											
served	546	543	502	486	524	568	547				
Total number of children on											
the Wait List	252	295	343	346	0	35	0				
							ļ	<u> </u>	]		1

# Work First Employment Services Goals FY 2014 -2015

FY 2014-2015	JULY	AUG	SEP	OCT	NOV	DEC	JAN	FEB	MAR	APR	MAY
At least 100 Work First											
clients will enter employment											
this fiscal year.	23	17	25	27	28	12	16				:
At least 50% of the clients											
above will work full-time and											
earn more than \$8.50 per											
hour.	56.50%	47.06%	28%	37%	47%	58.40%	62.50%				
At least 50% of the clients											
who complete the STEPS											
program will gain											
employment.	40%	50%	50%	0%	67%	0%	0%				
Maintain a 50% Work First											
participation rate 12/12								1			
months.	71.40%	85.71%	100%	100%							
Social Workers will provide											
referrals to at least 85% of the											
clients who go through an											
assessment.	53.60%	106.90%	87.77%	107%	116%	104.50%	102.70%				
Staff members will process											
Emergency Service											
applications within a 48 hour											
time frame 97% of the time.	98.35%	98.92%	96.70%	96%	100%	99.40%	98.20%				

# Work First Employment Services Goals FY 2014-2015

FY 2014-2015	JULY	AUG	SEP	OCT	NOV	DEC	JAN	FEB	MAR	APR	MAY	JUNE
Staff will process LIEAP												
applications within a 10 day								:				
(business) time frame, 100%							:					
of the time.						99.70%	99%					
Utilize at least 99% of State												
Subsidy dollars.	18.04%	25.68%	28.45%	34.34%	46.47%	53.95%	61.69%					
Utilize at least 100% of												
Smart Start Subsidy dollars.	18.35%	26.55%	34.69%	42.59%	49.80%	54.75%	64%					
Increase average star rating												
for children served from 3.75												
to 3.80.	3.76	3.76	3.72	3.73	3.74	3.77	3.77					

# Child Protection Services Statistics FY 2014-2015

FY 2014-2015	JULY	AUG	SEP	OCT	NOV	DEC	JAN	FEB	MAR	APR	MAY	JUNE
Total number of CPS reports											:	
screened	85	72	108	87	85	64	63					
Total number of CPS reports												
accepted	57	51	60	51	54	27	33					
Total number of open cases	49	67	87	69	77	53	40					
Total number of "assist"												
cases accepted	10	10	4	4	4	2	3					
Total number of active in-												
home cases open on the last												
day of the month	33	35	33	31	30	38	33					
												<u> </u>
												:

# CPS Goals FY 2014-2015

FY 2014-2015	JULY	AUG	SEP	OCT	NOV	DEC	JAN	FEB	MAR	APR	MAY	JUNE
CPS staff will immediately												
initiate sexual and physical												-
abuse reports 100% of the												
time.	91%	100%	100%	100%	93%	100%						
CPS staff will immediately												
initiate neglect reports 100%												
of the time.	98%	95%	96%	98%	100%	100%						
CPS staff will initiate eligible												
neglect reports within 24												
hours 100% of the time.	98%	100%	100%	100%	100%	100%						
CPS staff will initiate eligible												
dependency reports/family												
assessments within 72 hours												
100% of the time.	n/a	n/a	n/a	n/a	n/a	100%			ļ			
CPS staff will complete												
family assessments within 45						<u> </u> 						
days of case initiation 75% of	1											
the time.	85%	83%	80%	69%	85%	60%	71%					
CPS staff will complete												
investigative assessments												
within 30 days of case						1						
initiation 75% of the time.	83%	79%	44%	39%	59%	0%	56%					

# Foster Care/Adoption/Licensing Statistics FY 2014-2015

FY 2014-2015	JULY	AUG	SEP	OCT	NOV	DEC	JAN	FEB	MAR	APR	MAY	JUNE
Age 0-5	35	32	31	34	36	32	32					
Age 6-12	16	16	18	15	15	15	15					
Age 13-21	29	28	30	25	26	27	25					
Race: Black	58	49	52	50	52	51	48					
Race: White	17	16	18	14	15	17	17					
Race: White/Hispanic	2	5	2	4	4	2	3					
Race: Black/Hispanic	0	0	2	0	0	2	2					
Race: White/Black	3	6	5	6	6	2	2					
Total Number of Children in												
DSS Custody	80	76	79	74	77	74	72					
Number of Children above												
who are under a CARS												
agreement (over 18 voluntary												
custody)	4	4	4	4	5	5	5					
Number of Children in												
Custody less than 12 months	35	36	32	34	34	33	28					
Number of Children in												
Custody more than 12 months	45	40	47	40	43	41	44					
Number of Children whose												
cases were closed in 12												
months or less	4	0	4	0	3	1	0					
Number of Children reunified												
with parent(s)	4	1	8	0	3	0	1					
Number of Children placed in												
settings other than	ļ											
relatives/kinship	54	53	52	54	56	50	47					
Number of children place												
with relatives/kinship	26	23	26	19	21	24	25					
Number of Licensed VCDSS												
Foster Homes	23	22	23	24	25	25	24					
Number of DSS Finalized												
Adoptions	0	0	1	0	0	1	0					

# Foster Care Goals FY 2014-2015

FY 2014-2015	JULY	AUG	SEP	OCT	NOV	DEC	JAN	FEB	MAR	APR	MAY	JUNE
Have monthly face-to-face												
visits with 90% of children												
in VCDSS custody.	100%	98%	98%	94%	97%	97%	100%					
Have monthly face-to-face												
visits with 100% of												
caretakers.	100%	100%	100%	100%	100%	100%	100%					
Have monthly face-to-face												
visits with 90% of												
biological parents who are												
identified and have a												
permanent plan of												
reunification in place.	93%	96%	74%	95%	89%	87.5%	89%			ļ		
At least 25% of children in												
the LINKS program will												
participate in State and												
Regional LINKS events.	6.25%	6.25%	6.25%	6.25%	6.25%	6.25%	6.25%					
Ensure that at least 90% of												
children placed in the												
county are maintained in												
their school community.	90%	98%	98%	98%	98%	98%	98%					
Ensure that at least 75% of												
all children in custody do												
not have a placement												
change/placement												
disruption.	75%	98%	95%	94%	97%	96%	97%			ļ		
Ensure that staff members												
make diligent efforts to												
identify, locate, and engage												
90% of absent parents.	90%	73%	82%	86%	77%	83%	79%					

#### Senior Center Services Statistics FY 2014-2015

FY 2014-2015	JULY	AUG	SEP	OCT	NOV	DEC	JAN	FEB	MAR	APR	MAY	JUNE
Total number of unduplicated												
visits to the Senior Center.	237	262	261	264	249	225	254					
Total number of visits		,										
(duplicated) to the Senior												
Center.	1664	1658	1645	1832	1379	1474	1579					
Total number of volunteer			:									
hours donated to the Senior												
Center.	602	463	419	276	240	403	275					
Total Number of clients												
receiving transportation												
services.	24	23	20	23	24	26	25					
HCCBG General												
Transportation Trips	269	252	266	266	229	259	242					
HCCBG Medical												
Transportation Trips	62	68	30	62	50	0	0					
EDTAP Transportation Trips	0	0	0	0	0	49	29					
Number of congregate meals												
ordered	1200	1130	1110	1257	970	1125	1150					
Number of congregate meals												
served	1106	1062	1036	1107	853	1060	1078					
Number of clients served												
(MOW)	60	56	59	56	54	58	59					
Number of MOW meals												
delivered	1271	1230	1185	1282	906	1155	1076					
Number of clients served in												
the In-Home-Aide program	42	40	42	40	39	38	39					
Total number of In-Home												
Aide service hours	723	745	721	774	514	602.75	657.25					
Total number of Caregiver												
Clients served.	3	5	10	10	12	9	pending					<u> </u>
												1

#### Senior Center Services Goals FY 2014-2015

FY 2014-2015	JULY	AUG	SEP	OCT	NOV	DEC	JAN	FEB	MAR	APR	MAY	JUNE
By 6/30/15, 90% of the												
congregate meals ordered will										:		
be served.	92%	94%	93%	88%	88%	94%	94%					
By 6/30/15, Meal on Wheels												
will serve and average of 74								:				
clients per month.	60	56	59	56	54	58	59					
By 6/30/15, the In-Home												
Aides program will serve and												
average of 38 clients per												
month.	20	40	42	40	39	38	39					
Maintain Certification of												
Excellence.	On track	On track	On track	On Track	On Track	On track	On track					
By 6/30/15, ensure that all			Training	Working								
staff members (full and part-			day & Substance	with	1							
time meet training			Abuse	l *	Working							
requirements.	n/a	16 hrs	completed	Training	with style	On track	8 hrs					
By 6/30/15, the Senior Center												
will average at least 5 SHIIP												
counseling sessions per												
month.	n/a	n/a	4	10	20	6	6					

USER PORCHA AS OF RUN DATE	DATE 1/30/15 TIME 17:28:06	100 REAL AND LISTED PERSONAL REVENUE UNIT: ALL	VANCE COUNTY LEVY COLLECTED REPORT AS OF RIN DATE	REVENUE UNIT/YEAR	PAGE 1 PROG# CL2237
----------------------------	-------------------------------	--	---	-------------------	------------------------

OBER FORC	CIIA			AS OF ROW DATE				
	ENUE UNIT HARGE TYPE	(A) LEVY ORIG/DISC	DISC BILLS INCL IN (A)	(B) LEVY PAID/DSCNTS	DISCOUNTS INCL IN (B)	(C) NET ABATEMENTS		LEVY OUTSTANDING
2000 00	VANCE COUNTY							
2000 00	TAXES	122,344.23		100,174.16		21,524.95		
n.	ASSESSMENT	27,900.00		17,234.52		10,665.48		645.12
	LATE LISTING	86.71		6.59		80.12		
	DAID DIDIING	00.71		0.35		00.12		
*	YEAR TOTAL	150,330.94		117,415.27		32,270.55	99.58	645.12
2001 00	VANCE COUNTY							
	TAXES	199,122.20		130,447.53		67,251.26		1,423.41
A	ASSESSMENT	37,026.89		23,726.14		13,300.75		1,723.71
L	LATE LISTING	165.27		136.13		29.14		
*	YEAR TOTAL	236,314.36		154,309.80	*	80,581.15	99.40	1,423.41
2002 00	VANCE COUNTY							
	TAXES	240,406.36		203,439.02		36,576.44		390.90
	ASSESSMENT	46,875.00		35,174.85		11,700.15		
L	LATE LISTING	2,745.38		1,370.39		1,374.99		
*	YEAR TOTAL	290,026.74		239,984.26		49,651.58	99.87	390.90
2003 00	VANCE COUNTY							
2003 00	TAXES	289,381.07		260,141.40		24,403.67		4,836.00
A	ASSESSMENT	60,244.20		49,750.92		10,268.28		225.00
		2,607.42		1,566.00		1,001.37		40.05
*	YEAR TOTAL	352,232.69		311,458.32		35,673.32	98.56	5,101.05
		·		·		,		2,202.03
2004 00	VANCE COUNTY	350 000 50		254 522 52				
_	TAXES	379,828.78	901.28	354,533.17		21,746.45		3,549.16
A	ASSESSMENT	71,100.00		62,517.42		8,432.58		150.00
Г	LATE LISTING	1,352.83		1,005.40		310.58		36.85
*	YEAR TOTAL	452,281.61	901.28	418,055.99		30,489.61	99.18	3,736.01
2005 00	VANCE COUNTY							
	TAXES	617,234.18		586,496.31		10,155.80		20,582.07
A	ASSESSMENT	127,695.00		114,891.22		2,520.00		10,283.78
L	LATE LISTING	1,996.39		1,547.04		34.31		415.04
*	YEAR TOTAL	746,925.57		702,934.57		12,710.11	95.82	31,280.89
0006 00	WALL COLDINA							
2006 00	VANCE COUNTY						00	
	TAXES	4,705,597.14	11,816.19	4,674,667.68		10,150.08		20,779.38
	ASSESSMENT LATE LISTING	647,352.04		631,871.80		3,079.81		12,400.43
L,	TWIE PISITING	5,123.65		4,482.65		130.22		510.78
*	YEAR TOTAL	5,358,072.83	11,816.19	5,311,022.13		13,360.11	99.38	33,690.59
2007 00	VANCE COUNTY							
	TAXES	16,516,588.68	21,869.50	16,480,337.42		13,828.17		22,423.09

### DATE 1/30/15 100 REAL AND LISTED PERSONAL VANCE COUNTY REVENUE UNIT/YEAR PAGE 2 TIME 17:28:06 REVENUE UNIT: ALL LEVY COLLECTED REPORT USER PORCHA VANCE COUNTY REVENUE UNIT/YEAR PAGE 2 PROG# CL2237

USER PORC	-na			AS OF RON DATE				
	ENUE UNIT HARGE TYPE	(A) LEVY ORIG/DISC	DISC BILLS INCL IN (A)	(B) LEVY PAID/DSCNTS	DISCOUNTS INCL IN (B)	(C) NET ABATEMENTS		LEVY OUTSTANDING
А	ASSESSMENT	1,780,913.04		1,765,721.96		4,768.80		10,422.28
L	LATE LISTING	7,783.59		7,436.96		37.28		309.35
*	YEAR TOTAL	18,305,285.31	21,869.50	18,253,496.34		18,634.25	99.82	33,154.72
2008 00	VANCE COUNTY							
	TAXES	18,501,368.11	36,640.61	18,452,262.93		20,573.36		28,531.82
	ASSESSMENT	1,934,885.01		1,913,368.20		7,087.47		14,429.34
L	LATE LISTING	7,805.78		7,086.54		87.53		631.71
*	YEAR TOTAL	20,444,058.90	36,640.61	20,372,717.67		27,748.36	99.79	43,592.87
2009 00	VANCE COUNTY							
	TAXES	18,208,394.81	3,665.66	18,149,485.05		25,733.11		33,176.65
	ASSESSMENT	1,934,672.50		1,910,977.36		9,529.50 55.17		14,165.64 473.47
L	LATE LISTING	10,545.82		10,017.18		55.17		4/3.4/
*	YEAR TOTAL	20,153,613.13	3,665.66	20,070,479.59		35,317.78	99.77	47,815.76
2010 00	VANCE COUNTY							
	TAXES	18,236,686.34	7,148.78	18,109,137.21		48,280.96		79,268.17
	ASSESSMENT	1,959,510.00		1,912,043.93		18,042.50		29,423.57
L	LATE LISTING	20,586.48		14,424.38		5,287.95		874.15
*	YEAR TOTAL	20,216,782.82	7,148.78	20,035,605.52		71,611.41	99.46	109,565.89
2011 00	VANCE COUNTY							
	TAXES	18,773,059.43	238,861.19	18,340,034.76		297,073.22		135,951.45
A		2,029,845.00	15,210.00	1,942,777.00		47,124.27		39,943.73
L	LATE LISTING	64,093.56	52,876.14	41,939.30		19,180.43		2,973.83
*	YEAR TOTAL	20,866,997.99	306,947.33	20,324,751.06		363,377.92	99.15	178,869.01
2012 00	VANCE COUNTY							
	TAXES	19,549,018.95	316,736.47	19,034,146.21		210,377.80		304,494.94
A	ASSESSMENT	2,046,087.50	27,357.50	1,936,280.12		50,495.41		59,311.97
L	LATE LISTING	72,228.89	53,563.78	47,203.05		13,781.74		11,244.10
*	YEAR TOTAL	21,667,335.34	397,657.75	21,017,629.38		274,654.95	98.27	375,051.01
2013 00	VANCE COUNTY							
	TAXES	19,746,572.93	164,222.53	19,084,253.37		203,405.69		458,913.87
A		2,036,855.00	8,780.00	1,899,801.28		38,627.50		98,426.22
L	LATE LISTING	42,307.82	19,399.94	32,978.78		3,557.34		5,771.70
*	YEAR TOTAL	21,825,735.75	192,402.47	21,017,033.43		245,590.53	97.42	563,111.79
2014 00	VANCE COUNTY							
	TAXES	19,826,123.58	169,958.50	17,610,587.98		94,933.93		2,120,601.67
A	ASSESSMENT	2,000,195.00	21,995.00	1,617,258.23		13,842.50		369,094.27
L	LATE LISTING	37,610.05	19,550.89	13,236.92		6,588.47		17,784.66

	EAL AND LISTED PERS E UNIT: ALL		VANCE COUNTY VY COLLECTED REPORT AS OF RUN DATE		UE UNIT/YEAR		PAGE 3 PROG# CL2237
YEAR REVENUE UNIT CHARGE TYPE	(A) LEVY ORIG/DISC	DISC BILLS INCL IN (A)	(B) LEVY PAID/DSCNTS	DISCOUNTS INCL IN (B)	(C) NET ABATEMENTS	B+C/A COLL %	LEVY OUTSTANDING
* YEAR TOTAL 2015 00 VANCE COUNTY	21,863,928.63	211,504.39	19,241,083.13		115,364.90	88.54	2,507,480.60
TAXES A ASSESSMENT L LATE LISTING	7,138.32 1,452.50 119.29	7,138.32 1,452.50 119.29	3,892.01 403.53 38.93		95.84 4.36		3,150.47 1,048.97 76.00
* YEAR TOTAL	8,710.11	8,710.11	4,334.47		100.20	50.92	4,275.44
** REV UNT TOT	172,938,632.72	1,199,264.07	167,592,310.93		1,407,136.73	97.73	3,939,185.06

DATE 1/30/15 TIME 17:28:06 USER PORCHA	100 REAL AND REVENUE UNIT:		PERSONAL	VANCE LEVY COLLE AS OF R	TED REPO		UNIT/YEAR		PAGE PROG#	10 CL2237	
YEAR REVENUE UNIT		(A) LEV			) LEVY )/DSCNTS	DISCOUNTS INCL IN (B)	(C) NET ABATEMENTS	B+C/A COLL %	OUTSTA	LEVY NDING	

	ENUE UNIT HARGE TYPE	(A) LEVY ORIG/DISC	DISC BILLS INCL IN (A)	(B) LEVY PAID/DSCNTS	DISCOUNTS INCL IN (B)	(C) NET B+C/A ABATEMENTS COLL %	LEVY OUTSTANDING
2002 12	FIRE DISTRICT TAXES	4,124.55		3,317.20		807.35	
*	YEAR TOTAL	4,124.55		3,317.20		807.35 100.00	
2003 12	FIRE DISTRICT TAXES	6,729.53		6,028.10		570.57	130.86
*	YEAR TOTAL	6,729.53		6,028.10		570.57 98.06	130.86
2004 12	FIRE DISTRICT TAXES	8,740.21	28.59	8,169.25		484.63	86.33
*	YEAR TOTAL	8,740.21	28.59	8,169.25		484.63 99.02	86.33
	FIRE DISTRICT TAXES LATE LISTING	13,511.98		12,892.98		162.10 .20-	456.90
*	YEAR TOTAL	13,511.98		12,893.18		161.90 96.62	456.90
2006 12	FIRE DISTRICT TAXES	89,836.07	404.13	89,216.55		157.55	461.97
*	YEAR TOTAL	89,836.07	404.13	89,216.55		157.55 99.49	461.97
2007 12	FIRE DISTRICT TAXES	342,310.78	723.66	341,608.60		208.58	493.60
*	YEAR TOTAL	342,310.78	723.66	341,608.60		208.58 99.86	493.60
	FIRE DISTRICT TAXES LATE LISTING	397,167.68	1,220.07	396,159.98 .17		380.57 .21-	627.13 .04
*	YEAR TOTAL	397,167.68	1,220.07	396,160.15		380.36 99.85	627.17
2009 12 L	FIRE DISTRICT TAXES LATE LISTING	403,358.41	120.39	402,105.31 1.26		432.62 1.58-	820.48 .32
*	YEAR TOTAL	403,358.41	120.39	402,106.57		431.04 99.80	
	FIRE DISTRICT TAXES LATE LISTING	402,067.02	235.37	399,599.67 1.98		747.08 2.30-	1,720.27 .32
*	YEAR TOTAL	402,067.02	235.37	399,601.65		744.78 99.58	1,720.59
2011 12	FIRE DISTRICT TAXES	413,720.18	4,886.84	404,804.47		6,023.47	2,892.24

DATE 1/30/15	100 REAL AND LISTED PERSONAL	VANCE COUNTY	REVENUE UNIT/YEAR	PAGE 11
TIME 17:28:06	REVENUE UNIT: ALL	LEVY COLLECTED REPORT		PROG# CL2237
USER PORCHA		AS OF RUN DATE		

	VENUE UNIT	(A) LEVY ORIG/DISC	DISC BILLS INCL IN (A)	(B) LEVY PAID/DSCNTS	DISCOUNTS INCL IN (B)	(C) NET ABATEMENTS		LEVY OUTSTANDING
I	LATE LISTING	1,123.56	859.87	691.69		395.33		36.54
•	YEAR TOTAL	414,843.74	5,746.71	405,496.16		6,418.80	99.30	2,928.78
2012 12	FIRE DISTRICT							
	TAXES	666,994.21	7,263.01	628,785.40		31,178.27		7,030.54
I	LATE LISTING	1,961.06	1,180.07	1,505.24		385.11		70.71
*	YEAR TOTAL	668,955.27	8,443.08	630,290.64		31,563.38	98.94	7,101.25
2013 12	FIRE DISTRICT							
	TAXES	655,652.74	4,627.36	635,415.70		5,424.42		14,812.62
L	LATE LISTING	1,340.28	323.26	1,115.47		129.26		95.55
	YEAR TOTAL	656,993.02	4,950.62	636,531.17		5,553.68	97.74	14,908.17
2014 12	FIRE DISTRICT							
	TAXES	649,948.20	5,830.90	571,063.08		3,633.48		75,251.64
L	LATE LISTING	1,199.56	420.41	484.14		189.91		525.51
	YEAR TOTAL	651,147.76	6,251.31	571,547.22		3,823.39	88.37	75,777.15
2015 12	FIRE DISTRICT							•
2013 12	TAXES	324.38	324.38	196.29		4.06		20
T.	LATE LISTING	5.21	5.21	1.78		4.06		124.03
_	DAID DIDIING	3.21	3.21	1.70		.14		3.29
*	YEAR TOTAL	329.59	329.59	198.07		4.20	61.38	127.32
+	* REV UNT TOT	4,060,115.61	28,453.52	3,903,164.51		51,310.21	97.40	105,640.89
*	** GROUP TOTAL	217,845,256.57	1,618,282.52	211,306,212.16		1,541,561.56	97.71	4,997,482.85

DATE 1/ TIME 17: USER POR	28:06 REVEN	PUBLIC UTILITIES UE UNIT: ALL	LEVY A	VANCE COUNTY COLLECTED REPORT S OF RUN DATE	REVEN	NUE UNIT/YEAR		PAGE 12 PROG# CL2237
	ENUE UNIT HARGE TYPE	(A) LEVY ORIG/DISC	DISC BILLS INCL IN (A)	(B) LEVY PAID/DSCNTS	DISCOUNTS INCL IN (B)	(C) NET ABATEMENTS C		LEVY OUTSTANDING
2003 00	VANCE COUNTY TAXES	77.41		74.57		2.84		
*	YEAR TOTAL	77.41		74.57		2.84 1	00.00	
2006 00	VANCE COUNTY TAXES	354,990.15		354,990.15				
*	YEAR TOTAL	354,990.15		354,990.15		10	00.00	
2007 00 L	VANCE COUNTY TAXES LATE LISTING	559,394.08		559,394.08 12.67				
*	YEAR TOTAL	559,406.75		559,406.75		10	00.00	
2008 00	VANCE COUNTY TAXES	641,262.39		641,262.39				
*	YEAR TOTAL	641,262.39		641,262.39		10	00.00	
2009 00 L	VANCE COUNTY TAXES LATE LISTING	622,975.47 24.24		622,975.47 24.24				
*	YEAR TOTAL	622,999.71		622,999.71		10	0.00	
2010 00	VANCE COUNTY TAXES	605,674.17		605,674.17				
*	YEAR TOTAL	605,674.17		605,674.17		10	0.00	
2011 00	VANCE COUNTY TAXES	609,356.48		609,356.48				
*	YEAR TOTAL	609,356.48		609,356.48		10	0.00	
2012 00	VANCE COUNTY TAXES	607,921.29		607,921.29				
*	YEAR TOTAL	607,921.29		607,921.29		10	0.00	
2013 00	VANCE COUNTY TAXES	608,310.46		608,310.46				
*	YEAR TOTAL	608,310.46		608,310.46		10	0.00	
2014 00	VANCE COUNTY TAXES	609,191.68		608,276.86				914.82

608,276.86

99.85

914.82

YEAR TOTAL

609,191.68

DATE 1/30/15 150 PUBLIC UTILITIES VANCE COUNTY
TIME 17:28:06 REVENUE UNIT: ALL LEVY COLLECTED REPORT
AS OF RIN DATE AS OF RUN DATE

REVENUE UNIT/YEAR

PAGE 13 PROG# CL2237

(A) LEVY DISC BILLS (B) LEVY DISCOUNTS (C) NET B+C/A LEVY ORIG/DISC INCL IN (A) PAID/DSCNTS INCL IN (B) ABATEMENTS COLL % OUTSTANDING YEAR REVENUE UNIT CHARGE TYPE \*\* REV UNT TOT 5,219,190.49 5,218,272.83 2.84 99.99 914.82

DATE 1/ TIME 17: USER POR	28:06 REVENUE	BLIC UTILITIES UNIT: ALL	LEVY	VANCE COUNTY COLLECTED REPORT S OF RUN DATE	REVEN	UE UNIT/YEAR	PAGE 17 PROG# CL2237
	ENUE UNIT HARGE TYPE	(A) LEVY ORIG/DISC	DISC BILLS INCL IN (A)	(B) LEVY PAID/DSCNTS	DISCOUNTS INCL IN (B)	(C) NET B+C/A ABATEMENTS COLL %	LEVY OUTSTANDING
2006 12	FIRE DISTRICT TAXES	7,269.34		7,269.34			
*		7,269.34		7,269.34		100.00	
2007 12	FIRE DISTRICT TAXES	9,800.62		9,800.62			
*	YEAR TOTAL	9,800.62		9,800.62		100.00	
2008 12	FIRE DISTRICT TAXES	10,987.24		10,987.24			
*	YEAR TOTAL	10,987.24		10,987.24		100.00	
2009 12	FIRE DISTRICT TAXES	10,969.95		10,969.95			
*	YEAR TOTAL	10,969.95		10,969.95		100.00	
2010 12	FIRE DISTRICT TAXES	10,818.60		10,818.60			
*	YEAR TOTAL	10,818.60		10,818.60		100.00	
2011 12	FIRE DISTRICT TAXES	11,212.98		11,212.98			
*	YEAR TOTAL	11,212.98		11,212.98		100.00	
2012 12	FIRE DISTRICT TAXES	17,464.01		17,464.01			
*	YEAR TOTAL	17,464.01		17,464.01		100.00	
2013 12	FIRE DISTRICT TAXES	17,835.77		17,835.77	~		
*	YEAR TOTAL	17,835.77		17,835.77		100.00	
2014 12	FIRE DISTRICT TAXES	18,076.29		18,076.29			
*	YEAR TOTAL	18,076.29		18,076.29	*	100.00	
**	REV UNT TOT	114,434.80		114,434.80		100.00	
**	* GROUP TOTAL	7,077,166.97		7,075,538.11		2.10- 99.98	1,630.96

DATE 1/30/15	200 REGISTERED VEHICLE	VANCE COUNTY	REVENUE UNIT/YEAR	PAGE 18
TIME 17:28:06	REVENUE UNIT: ALL	LEVY COLLECTED REPORT	•	PROG# CL2237
USER PORCHA		AS OF RUN DATE		

YEAR REVENUE UNIT CHARGE TYPE	(A) LEVY ORIG/DISC	DISC BILLS INCL IN (A)	(B) LEVY PAID/DSCNTS	DISCOUNTS INCL IN (B)	(C) NET ABATEMENTS		LEVY OUTSTANDING
2000 00 VANCE COUNTY TAXES	51,147.03		15,739.14		35,307.78		100.11
* YEAR TOTAL	51,147.03		15,739.14		35,307.78	99.81	100.11
2001 00 VANCE COUNTY TAXES	61,032.85		19,463.85		41,562.69		6.31
* YEAR TOTAL	61,032.85		19,463.85		41,562.69	99.99	6.31
2002 00 VANCE COUNTY TAXES	64,790.81		28,623.03		36,167.78		
* YEAR TOTAL	64,790.81		28,623.03		36,167.78	100.00	
2003 00 VANCE COUNTY TAXES	65,201.36		33,554.98		31,646.38		
* YEAR TOTAL	65,201.36		33,554.98		31,646.38	100.00	
2004 00 VANCE COUNTY TAXES	79,393.27		49,371.22		30,022.05		
* YEAR TOTAL	79,393.27		49,371.22		30,022.05	100.00	
2005 00 VANCE COUNTY TAXES	232,362.23		202,461.30		40.07		29,860.86
* YEAR TOTAL	232,362.23		202,461.30		40.07	87.15	29,860.86
2006 00 VANCE COUNTY TAXES L LATE LISTING	1,709,684.20 .30-		1,679,554.56 .30-		264.42		29,865.22
* YEAR TOTAL	1,709,683.90		1,679,554.26		264.42	98.26	29,865.22
2007 00 VANCE COUNTY TAXES	2,672,490.30		2,642,141.79		1,550.06		28,798.45
* YEAR TOTAL	2,672,490.30		2,642,141.79		1,550.06	98.93	28,798.45
2008 00 VANCE COUNTY TAXES L LATE LISTING	2,377,859.90 .03-		2,352,890.45 .03-		623.51		24,345.94
* YEAR TOTAL	2,377,859.87		2,352,890.42		623.51	98.98	24,345.94
2009 00 VANCE COUNTY TAXES L LATE LISTING	2,026,433.15		1,997,391.89		1,922.37		27,118.89
* YEAR TOTAL	2,026,433.13		1,997,391.87		1,922.37	98.67	27,118.89

DATE 1/: TIME 17:: USER POR	28:06 REVENUE	GISTERED VEHICLE UNIT: ALL		VANCE COUNTY Y COLLECTED REPORT AS OF RUN DATE	REVENU	E UNIT/YEAR		PAGE 19 PROG# CL2237
	ENUE UNIT HARGE TYPE	(A) LEVY ORIG/DISC	DISC BILLS INCL IN (A)	(B) LEVY PAID/DSCNTS	DISCOUNTS INCL IN (B)	(C) NET ABATEMENTS		LEVY OUTSTANDING
2010 00	VANCE COUNTY TAXES	1,794,422.05	3,658.97	1,740,962.01		27,132.76		26,327.28
*	YEAR TOTAL	1,794,422.05	3,658.97	1,740,962.01		27,132.76	98.54	26,327.28
2011 00	VANCE COUNTY TAXES	2,231,343.97	11,437.28	2,148,612.93		49,333.46		33,397.58
2012 00	YEAR TOTAL  VANCE COUNTY	2,231,343.97	11,437.28	2,148,612.93		49,333.46	98.51	33,397.58
*	TAXES YEAR TOTAL	2,154,248.50	5,477.76 5,477.76	2,056,678.21		55,197.74 55,197.74	0.0.04	42,372.55
2013 00	VANCE COUNTY TAXES	1,319,211.80	5,342.72	1,241,897.73		•	56.04	42,372.55
*	YEAR TOTAL	1,319,211.80	5,342.72	1,241,897.73		29,523.51	96.38	47,790.56 47,790.56
2014 00	VANCE COUNTY TAXES	3,462.94	749.71	2,691.24		83.85		687.85
*	YEAR TOTAL	3,462.94	749.71	2,691.24		83.85	80.14	687.85
**	REV UNT TOT	16,843,084.01	26,666.44	16,212,033.98		340,378.43	98.28	290,671.60

### DATE 1/30/15 200 REGISTERED VEHICLE VANCE COUNTY REVENUE UNIT/YEAR PAGE 26 TIME 17:28:06 REVENUE UNIT: ALL LEVY COLLECTED REPORT USER PORCHA VANCE COUNTY REVENUE UNIT/YEAR PAGE 26 PROG# CL2237

USER PORC	n.a		***	01 11011 2111				
YEAR REVE	NUE UNIT ARGE TYPE	(A) LEVY ORIG/DISC	DISC BILLS INCL IN (A)	(B) LEVY PAID/DSCNTS	DISCOUNTS INCL IN (B)	(C) NET ABATEMENTS		LEVY OUTSTANDING
2002 12	FIRE DISTRICT	727.43		385.85		341.58		
*	YEAR TOTAL	727.43		385.85		341.58	100.00	
2003 12	FIRE DISTRICT TAXES	1,378.08		786.42		591.66		
*	YEAR TOTAL	1,378.08		786.42		591.66	100.00	
2004 12	FIRE DISTRICT TAXES	1,770.44		1,170.00		600.44		
*	YEAR TOTAL	1,770.44		1,170.00		600.44	100.00	
2005 12	FIRE DISTRICT TAXES	5,276.33		4,690.06		1.32		584.95
*	YEAR TOTAL	5,276.33		4,690.06		1.32	88.92	584.95
2006 12	FIRE DISTRICT TAXES	40,840.25		40,300.04		7.62		532.59
*	YEAR TOTAL	40,840.25		40,300.04		7.62	98.70	532.59
2007 12	FIRE DISTRICT TAXES	63,154.07		62,539.47		46.40		568.20
*	YEAR TOTAL	63,154.07		62,539.47		46.40	99.11	568.20
2008 12	FIRE DISTRICT TAXES	56,307.26		55,830.61		16.43		460.22
*	YEAR TOTAL	56,307.26		55,830.61		16.43	99.19	460.22
2009 12	FIRE DISTRICT TAXES	48,832.57		48,130.21		41.41		660.95
*	YEAR TOTAL	48,832.57		48,130.21		41.41	98.65	660.95
2010 12	FIRE DISTRICT TAXES	42,756.54	102.48	41,870.40		262.08		624.06
*	YEAR TOTAL	42,756.54	102.48	41,870.40		262.08	98.55	624.06
2011 12	FIRE DISTRICT TAXES	53,858.96	284.46	52,143.31		969.29		746.36
*	YEAR TOTAL	53,858.96	284.46	52,143.31		969.29	98.62	746.36
2012 12	FIRE DISTRICT							

	GISTERED VEHICLE UNIT: ALL		VANCE COUNTY Y COLLECTED REPORT AS OF RUN DATE	REVEN	JE UNIT/YEAR		PAGE 27 PROG# CL2237
YEAR REVENUE UNIT CHARGE TYPE	(A) LEVY ORIG/DISC	DISC BILLS INCL IN (A)	(B) LEVY PAID/DSCNTS	DISCOUNTS INCL IN (B)	(C) NET ABATEMENTS		LEVY OUTSTANDING
TAXES	67,638.35	174.39	65,085.18		1,253.30		1,299.87
* YEAR TOTAL	67,638.35	174.39	65,085.18		1,253.30	98.08	1,299.87
2013 12 FIRE DISTRICT TAXES	48,243.68	202.41	45,684.24		925.97		1,633.47
* YEAR TOTAL	48,243.68	202.41	45,684.24		925.97	96.62	1,633.47
2014 12 FIRE DISTRICT TAXES	105.87	37.05	83.30		4.29		18.28
* YEAR TOTAL	105.87	37.05	83.30		4.29	82.74	18.28
** REV UNT TOT	430,889.83	800.79	418,699.09		5,061.79	98.35	7,128.95
*** GROUP TOTAL	21,535,676.38	32,678.83	20,660,943.14		472,772.72	98.14	401,960.52

DATE 1/30/15 200 REGISTERED VEHICLE VANCE COUNTY REVENUE UNIT/YEAR PAGE 28
TIME 17:28:06 REVENUE UNIT: ALL LEVY COLLECTED REPORT AS OF RUN DATE

YEAR REVENUE UNIT (A) LEVY DISC BILLS (B) LEVY DISCOUNTS (C) NET B+C/A LEVY CHARGE TYPE ORIG/DISC INCL IN (A) PAID/DSCNTS INCL IN (B) ABATEMENTS COLL % OUTSTANDING

\*\*\*\*\* GRAND TOTAL 246,458,099.92 1,650,961.35 239,042,693.41 2,014,332.18 97.81 5,401,074.33

DATE 2/04/15 TIME 16:17:32 USER CINDY

### VANCE COUNTY TAX COLLECTIONS REPORT ALL RGCDS BY UNIT/YEAR DEPOSIT DATE RANGE 1/01/2015 THRU 1/31/2015 YEAR RANGE 2000 THRU 2014

PAGE 1 PROG# CL2223A

REVENUE UNIT: 00 VANCE COUNTY

YEAR	BEGINNING LEVY	ADDITIONS TO LEVY MTD	ADDITIONS YTD	DISCOUNTS AND RELEASES TO LEVY MTD	DISCOUNTS AND RELEASES YTD	ADJUSTED LEVY	COLLECTED MTD	COLLECTED YTD	ENDING BALANCE
2014	19,674,224.24	7,335.85	956,107.90	17,184.62	255,550.14	20,374,782.00	3,263,607.51	18,234,793.00	2,139,989.00
2013	1,004,031.04	1,439.30	11,073.24	2,582.36	23,119.42	991,984.86	39,560.55	479,508.73	512,476.13
2012	542,486.96	1,161.04	7,920.79	2,424.21	18,279.25	532,128.50	21,670.97	174,016.91	358,111.59
2011	268,633.66	1,147.40	2,271.59	2,195.09	16,889.92	254,015.33	16,294.98	81,692.47	172,322.86
2010	151,574.53	1,561.80	4,345.28	2,508.84	15,373.15	140,546.66	5,405.73	34,077.06	106,469.60
2009	84,639.14	1,570.93	4,792.29	2,517.96	15,355.22	74,076.21	1,839.39	13,412.77	60,663.44
2008	83,672.92	266.20	346.24	1,232.62	7,185.02	76,834.14	1,596.70	23,324.67	53,509.47
2007	62,805.75	100.46	100.46	1,097.37	5,052.39	57,853.82	1,976.69	6,322.93	51,530.89
2006	60,901.26			946.68	4,031.78	56,869.48	1,838.58	5,714.10	51,155.38
2005	59,071.27		67.35	946.68	3,728.47	55,410.15	1,280.98	4,552.18	50,857.97
2004	53,632.16			44,965.98	46,415.89	7,216.27	1,125.00	3,630.26	3,586.01
2003	8,525.76				809.91	7,715.85	1,125.00	2,839.80	4,876.05
2002	390.90					390.90			390.90
2001	2,114.32				24.70	2,089.62		659.90	1,429.72
2000	1,391.70				24.70	1,367.00	20.75	621.77	745.23
TOTAL	22,058,095.61	14,582.98	987,025.14	78,602.41	411,839.96	22,633,280.79	3,357,342.83	19,065,166.55	3,568,114.24
CURRE	NT INTEREST & COLL	ECTORS FEES					17,967.44	22,532.38	
PRIOR	INTEREST & COLLEC	TORS FEES					25,320.85	188,573.48	
TOTAL	INTEREST & COLLEC	TORS FEES					43,288.29	211,105.86	
TOTAL	PRIOR YEARS TAXES						93,735.32	830,373.55	
TOTAL	TAXES & INTEREST	& COLLECTORS FE	ES			•	3,400,631.12	19,276,272.41	
DISCO	VERIES TAXES & INT	EREST							
NET							3,400,631.12	19,276,272.41	
CURRE	NT YEAR PERCENTAGE	89.49			TMI VMD	CEREST			

DATE 2/04/15 TIME 16:17:32 USER CINDY

### VANCE COUNTY TAX COLLECTIONS REPORT ALL RGCDS BY UNIT/YEAR DEPOSIT DATE RANGE 1/01/2015 THRU 1/31/2015 YEAR RANGE 2000 THRU 2014

PAGE 5 PROG# CL2223A

REVENUE UNIT: 12 FIRE DISTRICT

		ADDITIONS		DISCOUNTS AND RELEASES	DISCOUNTS AND				
YEAR	BEGINNING LEVY	TO LEVY MTD	ADDITIONS YTD	TO LEVY MTD	RELEASES YTD	ADJUSTED LEVY	COLLECTED MTD	COLLECTED YTD	ENDING BALANCE
2014	644,896.45	357.23	30,980.43	636.02	10,374.64	665,502.24	107,402.01	589,706.81	75,795.43
2013	34,565.48	47.04	499.54	54.27	878.50	34,186.52	1,038.41	17,644.88	16,541.64
2012	14,959.91	43.62	132.50	51.18	409.02	14,683.39	471.72	6,282.27	8,401.12
2011	6,326.29	28.35	64.41	31.70	390.82	5,999.88	480.27	2,324.74	3,675.14
2010	3,509.14	42.11	51.22	43.55	249.86	3,310.50	180.11	965.85	2,344.65
2009	2,093.86	37.78	46.89	39.19	229.33	1,911.42	60.60	429.67	1,481.75
2008	1,421.18	8.68	11.28	10.09	161.84	1,270.62	26.47	183.23	1,087.39
2007	1,323.00	3.28	3.28	4.92	109.62	1,216.66	42.34	154.86	1,061.80
2006	1,233.94				90.71	1,143.23	37.86	148.67	994.56
2005	1,226.10		2.20		79.51	1,148.79	39.83	106.94	1,041.85
2004	1,206.82			961.50	1,002.17	204.65	37.50	118.32	86.33
2003	246.64				22.51	224.13	37.50	93.27	130.86
2002									
2001									
TOTAL	713,008.81	568.09	31,791.75	1,832.42	13,998.53	730,802.03	109,854.62	618,159.51	112,642.52
CURRE	NT INTEREST & COLL	ECTORS FEES					541.23	699.78	
PRIOR	INTEREST & COLLEC	TORS FEES					630.02	4,122.76	
TOTAL	INTEREST & COLLEC	TORS FEES					1,171.25	4,822.54	
TOTAL	PRIOR YEARS TAXES				• •		2,452.61	28,452.70	
TOTAL	TAXES & INTEREST	& COLLECTORS FE	EES				111,025.87	622,982.05	
DISCO	VERIES TAXES & INT	EREST							
NET							111,025.87	622,982.05	
CURRE	NT YEAR PERCENTAGE	88.61			DMV INT	rerest			

DATE 2/04/15 TIME 16:17:34 USER CINDY

### VANCE COUNTY TAX COLLECTIONS REPORT ALL RGCDS BY UNIT/YEAR DEPOSIT DATE RANGE 1/01/2015 THRU 1/31/2015 YEAR RANGE 2000 THRU 2014

PAGE 3 PROG# CL2223B

ASSESSMENT CODE: SWF SOLID WASTE

YEAR	BEGINNING LEVY	ADDITIONS TO LEVY MTD	ADDITIONS YTD	RELEASES TO LEVY MTD	RELEASES YTD	ADJUSTED LEVY	COLLECTED MTD	COLLECTED YTD	ENDING BALANCE
2014	1,978,200.00	1,365.00	38,690.00	2,100.00	30,537.50	1,986,352.50	301,884.73	1,617,258.23	369,094.27
2013	155,356.61	735.00	3,045.00	1,575.00	9,762.50	148,639.11	7,554.77	50,212.89	98,426.22
2012	89,214.89	420.00	1,050.00	1,260.00	6,090.00	84,174.89	4,603.88	24,862.92	59,311.97
2011	61,169.24	420.00	735.00	1,050.00	9,739.27	52,164.97	1,040.96	12,221.24	39,943.73
2010	36,407.19	410.00	512.50	820.00	2,972.50	33,947.19	265.84-	4,523.62	29,423.57
2009	17,156.48	512.50	615.00	922.50	2,665.00	15,106.48	410.00-	940.84	14,165.64
2008	19,892.24	102.50	307.50	205.00	1,492.47	18,707.27	13.08	4,277.93	14,429.34
2007	12,113.07	190.00	190.00	285.00	1,156.40	11,146.67	159.39	724.39	10,422.28
2006	13,659.28				630.00	13,029.28	90.00	628.85	12,400.43
2005	11,444.17		90.00		720.00	10,814.17	8.57	530.39	10,283.78
2004	7,538.75			6,932.58	7,157.58	381.17		231.17	150.00
2003	450.00				75.00	375.00		150.00	225.00
2002						• • • • • • • • • • • • • • • • • • • •			
2001	75.00					75.00		75.00	
2000									
TOTAL	2,402,676.92	4,155.00	45,235.00	15,150.08	72,998.22	2,374,913.70	314,679.54	1,716,637.47	658,276.23
TOTAL	PRIOR YEARS						12,794.81	99,379.24	
CURRE	NT YEAR PERCENTAGE	81.41		~~~~					

	NCDVA-2						N	ORT	ГН С								NS AF	FFAIF	RS						
										A	CTIV	/ITIE	SREP	ORT	ING	FORM									
	County/District:	Vance #	<b>‡</b> 6											Month	h/Yea	2015 F	ebruar	у							
		Corre	esponde Out	nce				ohon	e and		e Persor	1)			W	/ritten /	Action	Taken	(clai	ms & c	levelo	pmen	ıt)		
							I	In	-Pers	son						6						$\overline{}$	S		
Date	Name	Faxes/E-mail	Written	Other	Telephone Calls & In Person	OEF/OIF 2003-Present	Gulf War 1990-1991	Vietnam 1964 -1975	Korea 1950-1955	WWII 1941-1946	Other/Peace Time	Widow/Other	4138-development and follow-up	Compensation	DIC	Appeals - NOD; Form 9	Veteran's Pension	Widow's Pension	EVR - 21-8416	Education and Scholarships	Department of Defense	Medical	North Carolina Benefits	Presentations and briefings	Miscellaneous
27-Jan	Various		3	1	4	1		2						1	1							1			1
28-Jan	п	1	5	2	7			2	1	1	2			1				1				2			5
30-Jan	n	1	2	1	3		1	1																	1
2-Feb	n		2	1	3					1															1
3-Feb	п		3	2	5	1		1	1	2				1									1		
4-Feb	п		1	2	3			1	2														1		1
5-Feb	п		2	3	5					1	2														1
6-Feb	п		6	3	9			3		2				2								1			4
9-Feb	п		5	3	8			2		2				2			1	1							1
10-Feb	п	1	10	5	15					2	1											1			3
11-Feb	п		5	2	7				1	1	1						1					1			1
12-Feb	п		1	1	2			1						1											1
16-Feb	п		1		1					1															1
18-Feb			7	2	9			2																	
19-Feb	п		1	2	3			1															1		1
20-Feb	п		3	1	4				1	1				1											1
23-Feb			1	4	5	1		1	1	1						1									
24-Feb			2	2	4		1			2															2
5-Jan	T. Davis, VSO, DRSC				1																			1	
	T. Davis, VSO, DRSC				1																			1	
	T. McMillan VSO, DRSC				1																			1	
	T. McMillan VSO, DRSC				1																			1	
	T. Davis, VSO, DRSC				1																			1	
	T. Davis, VSO, DRSC				1																	$\blacksquare$		1	
	TOTAL	3	60	37	103	3	2	17	7	17	6	0	0		1	1	2	2	0	0	0	6	3	6	25
	ITOTAL	3	00	37	103	3	2	17	1	17	Ö	U	U			I	2	2	U	U	U	Ö	3	6	23

# Miscellaneous

#### **APPOINTMENTS** March 2, 2015

## Kerr-Tar COG Regional Aging Advisory Council Appoint Jane McClanahan (see application)



Diane Cox
Executive Director

Member Governments

January 8, 2015

COUNTIES
Franklin
Granville
Person

Deborah F. Brown, Chairperson Vance County Board of Commissioners 122 Young Street, Suite B

Person Hende Vance Warren

Henderson, NC 27536

MUNICIPALITIES

Bunn
Butner
Creedmoor
Franklinton
Henderson
Kittrell
Louisburg
Macon
Middleburg
Norlina
Oxford
Roxboro
Stem

Stovall Warrenton

Youngsville

Dear Ms. Brown:

The Kerr-Tar Regional Council of Governments' Aging Program has an Aging Advisory Council consisting of thirty members- six from each of the five counties in the region. The Advisory Council advises the Area Agency on Aging to: (1) develop and administer the Area Plan, (2) conduct public hearings, (3) represent the interest of older persons, and (4) review and comment on all community policies, programs, and activities which affect older persons.

According to the Aging Advisory Council Bylaws, appointments to fill vacancies on the Council are made by the Standing Nominating Committee of the Aging Advisory Council and are subject to approval by the County Commissioners and the Council.

The following recommendations have been made by the Nominating Committee and approved by the Regional Advisory Council.

It is within the framework of these circumstances that we request the Vance County Board of Commissioners at February 2, 2015 meeting to review, endorse, and designate Ms. McClanahan to serve as a member of the Aging Advisory Council with her term expiring December 31, 2017. If you feel that another or other persons should be nominated to serve on the Council instead of the above, please let me know.

Your continued support for the Aging Program and for elderly citizens of Vance County is greatly appreciated.

Sincerely,

Rhonda Adams Smith, Director

Kerr Tar COG, Area Agency on Aging

Planning and Development for a Better Region K

PO Box 709 - 1724 Graham Avenue - Henderson, NC 27536 - Phone (252) 436-2040 - Toll Free (866) 506-6223 - Fax (252) 436-2055

#### Application for Boards/Commissions/Committees Vance County Board of Commissioners

Please complete each section.	
Full Name Jare McClarahan  Home Address 980 Cedar Cove K	Date of Birth 12-30-47
Home Address 980 Codar Cove K	L. Herstersen NC 27537
Home Phone 252 - 433 - 6360	
Current Employer Retired	_
Job Title	Years in current position
Business Phone	
Duties	
Other employment history	
It is the Board of Commissioners' goal to maintain a balance of m gender and district residency.	
District No. 1st	
Male Female	
White Black Hispanic Nativ	e America Asian Other
Board/Commission/Committee Applying For (list only	one per form) Briand Ding Odison Co.
Why are you interested in serving on this Board/Commiss	sion/Committee?
·	
Generally, the Board desires to broaden participation on avolvement as possible; therefore, a goal is to limit appoint therefore, please list any other Boards/Commissions/Com	lees to no more than 3 Roards/Commissions/Commissions

#### DO NOT SUBMIT RESUMES/ATTACHMENTS

Interests/Skills/Areas of Expertise/Professional Organizations/Activities:
South Norfell Revitalization Commission Pres, Vice Pres & See & See.
South Norfolk Leadership Council, President Sec
South Morfol Dusiness Consentium Vice Chair Sec
Aftirmation of Eligibility: Comments Club, Fresident, Vice President, Misseus Committees
Has any formal charge of professional misconduct, criminal misdemeanor or felony ever been filed against you?
Yes No If yes, please explain disposition:
Is there any conflict of interest or other matter that would create problems or prevent you from fairly and impartially discharging your duties as an appointee of the Board of Commissioners? Yes No If yes, please explain:
Y. A. W. A.
I understand that any situation which may arise to cause conflict of interest may create serious ethical or legal implications if appropriate discretion is not exercised or responsible action is not taken,
I understand this application is public record and I certify that the facts contained in this application are true and correct to the best of my knowledge. I authorize and consent to background checks and to the investigation and verification of all statements contained herein as deemed appropriate. I further authorize all information concerning my qualifications to be investigated and release all parties from all liability for any damages that may result from this investigation. I understand and agree that any misstatement may be cause for my removal from any Board/Commission/Committee. I understand regular attendance to any Board/Commission/Committee is important and, accordingly, I further understand that if my attendance is less than the standards established for any such body that this is cause for removal. Lacking any written standards for attendance by any Board/Commission/Committee it is expected that I will attend at least 75% of all meetings during any one calendar year to maintain my seat on any Board/Commission/Committee to which I may be appointed. This form will remain on file in the Office of the Clerk and requests for updates will be sought prior to any consideration for reappointment (or future appointment) to any Board/Commission/Committee.  Date:
Form is invalid if not signed and dated.

Return completed form to:

Kelly H. Grissom County Commissioners' Office 122 Young Street, Suite B Henderson, NC 27536

Phone: (252)738-2003 Fax: (252) 738-2039